



BALTIMORE RAVENS PRESS RELEASE

UNDER ARMOUR PERFORMANCE CENTER | 1 WINNING DRIVE | OWINGS MILLS, MD 21117
PH: 410-701-4000 | BALTIMORERAVENS.COM | TWITTER: @RAVENS

TWO-TIME WORLD CHAMPIONS: SUPER BOWL XXXV (2000) & SUPER BOWL XLVII (2012)



BALTIMORE RAVENS AT CINCINNATI BENGALS



WEEK 1 – SUNDAY, SEPT. 10, 2017
1:00 P.M. ET – PAUL BROWN STADIUM (65,535)

JUST THE FACTS

- Entering their 22nd year of existence, the Ravens have earned a playoff berth in six of the past nine seasons. Since head coach **John Harbaugh's** arrival in 2008, Baltimore has posted the NFL's fourth-most total victories (95), won the league's second-most playoff games (10), advanced to an impressive three AFC Championship contests, and in 2012, captured the World Championship in Super Bowl XLVII.
- The Ravens concluded 2017 preseason play with an undefeated record for the seventh time in team history and second-consecutive year. Baltimore's defense ranked No. 1 in the NFL in total yards (206.3), rushing yards (66.8) and passing yards (139.5) allowed.
- In 2016, the Ravens finished second in the AFC North with an 8-8 record (4-2 in division play) behind the 11-5 Pittsburgh Steelers, who advanced to the AFC title game. A heartbreaking, 31-27 loss at Pittsburgh in Game 15 eliminated Baltimore from the playoffs.
- The 2016 Ravens played the NFL's second-most games (tied, Hou. & NO) decided by 8 points or fewer, with Baltimore producing a 6-6 record in the contests. Three times the Ravens dropped games in which they surrendered fourth-quarter leads with under 4 minutes remaining.
- Baltimore's defense ranked seventh (322.1 ypg) in 2016, marking the 12th time in the past 14 years the Ravens boasted a Top 10 unit. **QB Joe Flacco** set a team record with 4,317 passing yards, adding 20 TDs, while **WR Mike Wallace** tallied 1,017 yards on 72 catches. **K Justin Tucker** produced perhaps the best season ever by a kicker, connecting on 38 of 39 FGs, including 10-for-10 from 50-plus yards.

WEEKLY SCHEDULE

- Wed. Sept. 6:** 11 a.m. Coach Harbaugh & Players at Podium & Open Locker Room
12:15 p.m. Practice / Media Viewing
- Thur. Sept. 7:** 11 a.m. Three Coordinators at Podium & Open Locker Room
12:15 p.m. Practice / Media Viewing
- Fri. Sept. 8:** 11:15 a.m. Practice / Media Viewing
12:45 p.m. Coach Harbaugh at Podium & Open Locker Room

WEDNESDAY CONFERENCE CALLS

Ravens: Head Coach John Harbaugh at 11:15 a.m. (approximately)
Bengals: Head Coach Marvin Lewis at 12:15 p.m. (approximately)

CALLING THE ACTION

- Television:** CBS/WJZ Ch. 13 (Baltimore)
- Spero Dedes (play-by-play) - Adam Archuleta (analyst)
- Melanie Collins (sideline)
- Sellers Shy (producer) - Jim Cornell (director)
- Local Radio:** WBAL (1090 AM) & 98Rock (97.9 FM)
- Gerry Sandusky (play-by-play) - Stan White & Dennis Pitta (analysts)

HARBS SAYS

JOHN HARBAUGH ON HIS RECENT CONTRACT EXTENSION:

"The biggest part about the whole thing is the partnership we have here. We have been at this for going on 10 years now, with this group together, which is pretty rare and pretty special – pretty amazing. That is something that you want to hold on to, because it is a formula for success. We have a bunch of good people who work together. You have Steve [Bisciotti], who is an amazing partner, and he treats you that way. He wants to collaborate and work together, and he is challenging, but he comes up with great ideas. Over the years and through the adversity and through the triumphs, bonds are forged, and you get close. You want to be a part of that, and you want to keep building on that."

NOTE THE QUOTE

ESPN'S SAL PAOLANTONIO ON THE RAVENS:

"They are a very competitive team, as we saw last year – great coach, great quarterback. To me, there are really only three teams in the conference – the Patriots, the Steelers and the Ravens. When you have Joe Flacco, when you have John Harbaugh, and when you have the kind of ownership that is willing to spend money and support the team, you are always going to be competitive. I will say this: I think the Ravens are itching to get back to the playoffs, and this is a team that does not want to sit on the sidelines this year. ... To me, this is a year where the Ravens go back and challenge the Pats for supremacy in the AFC."

WHAT'S GOING ON?



#RAVENSFLOCK

NFL RANKINGS SINCE 2008

3
AFC Title Games
(2nd Most - tied, Pit.)

7
Road Playoff Wins
(NFL High)

10
Playoff Wins
(2nd Most, NE - 11)

95
Total Victories
(4th Most)

BALTIMORE RAVENS

Visit our Press Room page on www.BaltimoreRavens.com for game releases, press releases, transcripts, NFL stats, play-by-plays, credential information, media guides and yearbooks.



2017 RAVENS INFORMATION

2017 SCHEDULE & RESULTS (4-0)

Date	Opponent	Result/Time
Thurs. Aug. 10	WASHINGTON REDSKINS	W 23-3
Thurs. Aug. 17	at Miami Dolphins	W 31-7
Sat. Aug. 26	BUFFALO BILLS	W 13-9
Thurs. Aug. 31	at New Orleans Saints	W 14-13
Sun. Sept. 10	at Cincinnati Bengals	1:00 p.m.
Sun. Sept. 17	CLEVELAND BROWNS	1:00 p.m.
Sun. Sept. 24	at Jacksonville Jaguars	9:30 a.m.
Sun. Oct. 1	PITTSBURGH STEELERS	1:00 p.m.
Sun. Oct. 8*	at Oakland Raiders	4:05 p.m.
Sun. Oct. 15*	CHICAGO BEARS	1:00 p.m.
Sun. Oct. 22*	at Minnesota Vikings	1:00 p.m.
Thurs. Oct. 26	MIAMI DOLPHINS	8:25 p.m. (CBS/NFLN)
Sun. Nov. 5*	at Tennessee Titans	1:00 p.m.
Sun. Nov. 12	BYE	
Sun. Nov. 19*	at Green Bay Packers	1:00 p.m.
Mon. Nov. 27	HOUSTON TEXANS	8:30 p.m. (ESPN)
Sun. Dec. 3*	DETROIT LIONS	1:00 p.m.
Sun. Dec. 10*	at Pittsburgh Steelers	8:30 p.m. (NBC)
Sun. Dec. 17*	at Cleveland Browns	1:00 p.m.
Sat. Dec. 23	INDIANAPOLIS COLTS	4:30 p.m. (NFLN)
Sun. Dec. 31*	CINCINNATI BENGALS	1:00 p.m.

*Flexible Scheduling Games Home Games in CAPS All Times Eastern

SPOTLIGHT: TONY JEFFERSON



Pos: S **Ht:** 5-11 **Wt:** 212 **Exp. (NFL/Ravens):** 5/1
College: Oklahoma **Hometown:** San Diego, CA

How important is it to you to maintain the Ravens' defensive legacy? "There's so much history here. We don't want to be the group to let that down. We want to be the best in the NFL. If we execute, the rest will take care of itself."

Did that history attract you during free agency? "Definitely. I'm in it to win. I felt like the opportunity here to win was higher than the [other] options I had. I'm just happy I chose this spot. I don't think I could've chosen a better place for me."

How are you adjusting to the East Coast? "It took me a while, at first. When I first got here and signed on March 9, it snowed that whole week. I just wasn't ready for it; I didn't pack for it. I had a rental car, and it got stuck. I didn't know how to do anything to get it out. Eric Weddle actually had to come pick me up and take me to the facility."

If you could play any other position, which would you play? "Running back. I'm a running back playing safety - I've been saying that since I got in the league. Running back is what I've played my whole career, and when I got to Oklahoma, they moved me to defense."

Being a Raven means... "It means being the best person you can be day-in and day-out and trying to better yourself. It's not just football here. Everyone - the players, coaches and staff - try to build you up as a man and as a person. It's family here."

Go-to pump-up song? "Despacito - the original with Daddy Yankee."

Pre-game rituals? "If it's a night game, I have to get in two games of Madden NFL. If it's a day game, I drink a gallon of water before I go to bed, then half a gallon in the morning when I wake up."

Hobbies? "I like to play paintball."

You're one of the best you know at... "Telling jokes."

Most memorable football moment? "The second game of preseason my rookie year [2013], I was the third-string safety, undrafted rookie. That Thursday, the guy ahead of me hurt his knee, so I became the No. 2. I came in in the second quarter, and in the second series that I was in, I got an interception. I was hyped about that. The last play of the game - to win the game - I had another interception. I had two in that game. It was the most defining moment of my career."

KEY ADDITIONS & LOSSES

KEY ADDITIONS

2016 GP/GS

CB Brandon Carr - UFA (Dal.) (four-year contract) 16/16
T Austin Howard - FA (Oak.) (three-year contract) 11/10
S Tony Jefferson - UFA (Ari.) (four-year contract) 15/14
WR Jeremy Maclin - FA (KC) (two-year contract) 12/12
RB Danny Woodhead - UFA (SD) (three-year contract) 2/1 (IR)

KEY FREE AGENTS RETAINED

DB/LB Anthony Levine Sr. - UFA (three-year contract) 16/0
QB Ryan Mallett - UFA (one-year contract) 4/0
NT Brandon Williams - UFA (five-year contract) 16/16

KEY PLAYERS LOST

WR Kamar Aiken - UFA (Ind.) 16/6
RB Kenneth Dixon (pre-camp knee injury) 12/0
OLB Elvis Dumervil - released (SF) 8/3
TE Crockett Gillmore (training camp knee injury) 7/5
DE Lawrence Guy - UFA (NE) 16/10
DT Timmy Jernigan (Phi., trade) 16/15
FB Kyle Juszczyk - UFA (SF) 16/7
G Alex Lewis (training camp shoulder injury) 10/8
LB Albert McClellan (training camp knee injury) 16/11
LB Zachary Orr (neck/retirement) 15/15
TE Dennis Pitta (OTAs hip injury/retirement) 16/12
WR Steve Smith Sr. (retired) 14/14
RT Rick Wagner - UFA (Det.) 15/14
CB Tavon Young (OTAs knee injury) 16/11

FAST FACTS: 2017 FREE AGENTS

CB BRANDON CARR - 10TH SEASON

• Starting every game since entering the NFL in 2008, Carr's 144-consecutive starts rank as the NFL's longest active streak among *all defensive* players. (The 144 starts stand sixth among active NFL players.)

T AUSTIN HOWARD - EIGHTH SEASON

• Seeing action in 76 career games (72 starts), Howard is a versatile player with the ability to play multiple positions. Of his 72 games started, 55 have come at RT, 16 at RG and one at LT.

S TONY JEFFERSON - FIFTH SEASON

• In 2016, Jefferson's 13 TFL led all NFL defensive backs (NYG's Landon Collins was next with 9). The 13 TFL rank as the NFL's most by a DB in a season since the stat began being tracked in 2008.

WR JEREMY MACLIN - NINTH SEASON

• Maclin has produced 6,395 receiving yards and 46 TDs on 474 receptions during his career. He's twice posted 80-catch, 1,000-yard receiving campaigns, doing so in 2014 (85 for 1,318) and in 2015 (87 for 1,088).

RB DANNY WOODHEAD - NINTH SEASON

• Since he entered the NFL in 2009, Woodhead is one of four players (Jamaal Charles, Matt Forte & Darren Sproles) to produce at least 15 rushing TDs and 15 receiving TDs. (He has 15 rushing and 17 receiving scores in his career.)

2017 DRAFT CLASS

Rd.	Pick	Name	Pos.	Ht.	Wt.	College
1	16	Marlon Humphrey	CB	6-0	197	Alabama
2	47	Tyus Bowser	OLB	6-3	240	Houston
3	74	Chris Wormley	DE	6-5	300	Michigan
3	78	Tim Williams	OLB	6-3	260	Alabama
4	122	Nico Siragusa	G/T	6-4	320	San Diego State
5	159	Jermaine Eluemunor	T	6-4	338	Texas A&M
6	186	Chuck Clark	S	6-0	210	Virginia Tech



QUOTE THE RAVENS

NFL.COM'S KEVIN PATRA ON BALTIMORE'S DEFENSE:

“That Ravens defense, though. Oh, boy. Like unrelenting waves crashing against rocks, the Ravens’ defense drowns opponents with swarming speed, smart athleticism, and smothering power. This has the potential to be the best defensive unit in the NFL this year.”

15-year veteran OLB Terrell Suggs on the Ravens’ defense:

“It’s a new era of Ravens. I’m the Vader of the group – the last of my kind. I like that, but you can’t deny a C.J. Mosley, Brandon Williams, Eric Weddle or Tony Jefferson. The guys we have now are a new era of Ravens. It’s very fortunate for me to still be a part [of it], to be the last piece of that transition. It’s a good feeling, but it’s also exciting to see these young guys go out there and create the new era of Ravens with the statement they’re trying to make.”

RB Danny Woodhead on joining the Ravens:

“I wanted to come here because I believe in what this organization believes in, and that is winning. That is what my aspirations are. I hated these guys when I was in New England and lost the AFC Championship Game. Usually those are the teams you want to play for. I am so excited to be a part of the Raven culture and what it means to be a Raven. I see what it says on the wall – ‘Play Like a Raven.’ I am excited to play for this city, because it seems like my type of city – go out, work hard and blue collar.”

DT Brandon Williams on what it takes to make the playoffs:

“We have to learn how to finish – myself included. I’m definitely pointing more fingers at myself than anyone else. I take it to heart – stopping the run, getting to the quarterback and pushing the pocket. I have to be better.”

CB Brandon Carr on if he agrees with John Harbaugh calling the secondary “dominant”:

“That’s our mentality from Day One. Since we got together, the guys had a mindset of being the best group in the league. You have to work every single day for that. You can’t just talk about it. Every single day, we’re locked in, challenging each other and ourselves, to go out there and be our best.”

Fox Sports analyst Shannon Sharpe on his prediction for the Ravens’ 2017 season:

“The AFC representative for Super Bowl LII will be the Baltimore Ravens. I love what they have done – adding Jeremy Maclin. Breshad Perriman got healthy last year. I love Mike Wallace. I love the addition of Danny Woodhead. A year after the [knee] surgery, Joe Flacco will be even better. Defensively, this is the one team that no matter where they play them at, they never bow down to the Patriots. They come after [Tom Brady].”

ESPN’s Pat McManamon on the Ravens’ offseason moves:

“Building a successful unit via free agency can be difficult, but the Ravens’ trio of moves to shore up their defense have logic behind them. Retaining nose tackle Brandon Williams keeps one of the best players at his position in Baltimore. Adding [Tony] Jefferson and cornerback Brandon Carr strengthens the secondary. Jefferson was the best safety on the market; Carr has not missed a game since he joined the NFL in 2008. Baltimore spent almost \$60 million in guaranteed money on these three players, but they are moves that should put the Ravens right back in the playoff hunt in 2017.”

Defensive coordinator Dean Pees on OLB Terrell Suggs taking the younger pass rushers under his wing:

“Suggs has been a leader on this defense [for a long time]. I think sometimes people didn’t always see it with Ray [Lewis] and Ed [Reed] around, but he was a leader even when those guys were here. I would have a meeting every Wednesday morning, and the four guys that I had a meeting with back then were Ray, Ed, Suggs and Haloti [Ngata]. That is a pretty good group; I should have taken a picture. But, I have always looked at him as a leader. Well, now he is the only remaining guy out of that group, and he is taking other guys under his wing. He is just doing a great job with them.”

S Eric Weddle on playing with S Tony Jefferson:

“No disrespect to any of the guys I’ve played with, but it’s nice not to have to explain why I do certain things or why I’m doing this in this coverage. From Day One, he already had a feel for how I play and how to work off me. ... It frees me up a lot more mentally. I don’t have to tell him after each play why I did this, or before the snap, ‘Let’s do this.’ He already knows. That is just light years ahead of most guys I’ve played with. I’ve loved every guy I’ve played with, but he’s just on another level.”

The Ringer’s Robert Mays on G Marshal Yanda making a case for the Hall of Fame:

“He has become the NFL’s consensus best player at his position, and like past great interior offensive linemen, he’s done so largely in the dark. Yanda is one of the sport’s great talents, yet football fans outside of Baltimore barely know his name. In an age of unceasing information, he’s a walking contradiction: a future Hall of Famer hiding in plain sight.”



RAVENS / OPPONENT INFORMATION

FINAL 2016 RANKINGS

DEFENSE

Category	--Ravens--		--Bengals--	
	Stats	Rank	Stats	Rank
Total Defense	322.1	7	350.8	17
Rush Defense	89.4	5	113.3	21
Pass Defense	232.8	9	237.5	11
Points Per Game	20.1	9	19.7	8
3rd-Down Def. %	35.0	2	39.6	17
4th-Down Def. %	68.8	25t	47.4	15
Red Zone Def. (TD%)	55.3	18	51.0	7

OFFENSE

Category	--Ravens--		--Bengals--	
	Stats	Rank	Stats	Rank
Total Offense	347.7	17	356.9	13
Rush Offense	91.4	28	110.6	13
Pass Offense	256.3	12	246.4	15
Points Per Game	21.4	21	20.3	24
3rd-Down Off. %	36.9	24	39.0	15
4th-Down Off. %	42.1	24t	77.8	3
Red Zone Off. (TD%)	52.2	20	53.7	18

TEAM

Category	--Ravens--		--Bengals--	
	Stats	Rank	Stats	Rank
Turnover Ratio	+5	9t	+3	12
Penalties	125	28t	88	2t
Penalty Yards	1,111	29	726	1

SERIES HISTORY

- **Overall Series:** Series is tied, 21-21.
- **In Cincinnati:** Ravens are 7-14.
- **In Baltimore:** Ravens are 14-7.
- **Under John Harbaugh:** Ravens are 8-10 vs. Cincinnati.
- **2016 Season:** Teams split the series, 1-1.

RAVENS-BENGALS SERIES HISTORY SINCE 2008 / JOHN HARBAUGH ERA

Date	Location	Result	Attendance
09/07/08	Baltimore	Ravens, 17-10	70,978
11/30/08	Cincinnati	Ravens, 34-3	63,871
10/11/09	Baltimore	Bengals, 17-14	71,161
11/08/09	Cincinnati	Bengals, 17-7	64,313
09/19/10	Cincinnati	Bengals, 15-10	64,071
01/02/11	Baltimore	Ravens, 13-7	71,088
11/20/11	Baltimore	Ravens, 31-24	71,320
01/01/12	Cincinnati	Ravens, 24-16	63,439
09/10/12	Baltimore	Ravens, 44-13	71,064
12/30/12	Cincinnati	Bengals, 23-17	61,565
11/10/13	Baltimore	Ravens, 20-17 OT	70,992
12/29/13	Cincinnati	Bengals, 34-17	62,406
09/07/14	Baltimore	Bengals, 23-16	70,925
10/26/14	Cincinnati	Bengals, 27-24	55,711
09/27/15	Baltimore	Bengals, 28-24	70,970
01/03/16	Cincinnati	Bengals, 24-16	57,254
11/27/16	Baltimore	Ravens, 19-14	70,903
01/01/17	Cincinnati	Bengals, 27-10	54,944

All-Time Series Results are on Page 306 of the Ravens' Media Guide.

2016 TEAM LEADERS

PASSING YARDS (TDs/INTs)

Joe Flacco 4,317 (20/15) Andy Dalton 4,206 (18/8)

RUSHING YARDS (YPC)

Terrance West 774 (4.0) Jeremy Hill 839 (3.8)
Kenneth Dixon 382 (4.3) Rex Burkhead 344 (4.7)

RECEIVING YARDS (CATCHES)

Mike Wallace 1,017 (72) A.J. Green 964 (66)
Steve Smith Sr. 799 (70) Brandon LaFell 862 (64)
Dennis Pitta 729 (86) Tyler Boyd 603 (54)

POINTS

Justin Tucker 141 Mike Nugent 92
Terrance West 36 Jeremy Hill 54
Steve Smith Sr. 34 Brandon LaFell 36

INTERCEPTIONS (YARDS)

C.J. Mosley 4 (40) George Iloka 3 (21)
Eric Weddle 4 (92) Dre Kirkpatrick 3 (21)
Zachary Orr 3 (23) Shawn Williams 3 (14)

SACKS (YARDS)

Terrell Suggs 8 (-62) Geno Atkins 9 (-63)
Timmy Jernigan 5 (-36) Carlos Dunlap 8 (-45)
Matthew Judon 4 (-34) Will Clarke 4 (-15)

TACKLES (SOLO)

Zachary Orr 130 (89) Karlos Dansby 114 (69)
C.J. Mosley 92 (56) Vontaze Burfict 101 (73)
Eric Weddle 89 (48) Shawn Williams 81 (59)

GROSS PUNTING (NET)

Sam Koch 45.8 (39.9) Kevin Huber 46.3 (39.5)

FIELD GOALS (PCT.)

Justin Tucker 38/39 (97.4) Mike Nugent 23/29 (79.3)

PUNT RETURN YARDS (AVG.)

Devin Hester Sr. . . . 180 (7.2) Alex Erickson 195 (7.0)

KICKOFF RETURN YARDS (AVG.)

Devin Hester Sr. . . . 466 (24.5) Alex Erickson 810 (27.9)

2016 TALE OF THE TAPE

Category	Ravens	Bengals
Record	8-8	6-9-1
Best Streak	Won 3	Won 2
Points Scored	343	325
TDs Scored	32	35
Rushing TDs Scored	10	17
Passing TDs Scored	20	18
TDs on Returns	2	0
Points Against	321	315
TDs Allowed	39	34
Rushing TDs Allowed	10	12
Passing TDs Allowed	28	22
TDs on Returns Allowed	1	0
Time of Poss. Avg.	30:46	29:52
KOR Avg. For	22.7	25.7
KOR Avg. Against	20.7	22.3
PR Avg. For	7.7	6.5
PR Avg. Against	11.4	9.7
Sacks	31	33
Sacks Allowed	33	41
Interceptions	18	17
Interceptions Thrown	16	8
Fumbles Lost/Recovered	7/10	9/3



RAVENS / OPPONENT INFORMATION

KEY CONNECTIONS

PRO CONNECTIONS

• Bengals head coach **Marvin Lewis** served as Baltimore's defensive coordinator from 1996-2001, helping the Ravens claim Super Bowl XXXV in the 2000 season.

• In 1998, Bengals ST coordinator **Darrin Simmons** was Baltimore's assistant ST & assistant strength and conditioning coach. ... Bengals assistant strength & conditioning coach **Jeff Friday** was the Ravens' head strength & conditioning coach from 1999-2007. ... Bengals strength and conditioning coach **Chip Morton** (1999-2001) served as the assistant strength coach for Baltimore. ... Bengals D-line coach **Jacob Burney** served as the Ravens' D-line coach from 1996-98.

• Bengals RB **Cedric Peerman** (Injured Reserve) was Baltimore's sixth-round draft pick in 2009.

COLLEGE CONNECTIONS

• Ravens head coach **John Harbaugh** was the special teams coordinator, TEs, OLBs, RBs coach from 1989-94 and assistant head coach in 1995-96 at the University of Cincinnati.

• Ravens special teams coordinator/associate head coach **Jerry Rosburg** was the Bearcats' LBs, special teams and secondary coach (1992-95). ... In 1996, Ravens LBs coach **Don Martindale** was Cincinnati's DEs coach, and LBs coach and special teams coordinator in 1997-98, while Ravens offensive assistant/QBs coach **Craig Ver Steeg** led the Bearcats' QBs and WRs (1990-93). ... Ravens secondary coach **Chris Hewitt** was a four-year letterman at Cincinnati (1992-96).

• Several members of the Ravens' coaching staff attended Ohio colleges: **John Harbaugh** (Miami), **Dean Pees** (Bowling Green), **Chris Hewitt** (Cincinnati), **Greg Roman** (John Carroll) and **Don Martindale** (Defiance).

• Bengals defensive coordinator **Paul Guenther** was an assistant coach (1994-95) at the former Western Maryland College, now McDaniel College, in Westminster, MD. ... Cincinnati secondary coach **Kevin Coyle** was the defensive coordinator at Maryland from 1994-96.

• Ravens WR/RS **Chris Moore** played at Cincinnati from 2011-15.

HOMETOWN/HIGH SCHOOL CONNECTIONS

• Ravens DT **Brandon Williams** attended Harmony Prep in Cincinnati.

RAVENS' KICKOFF WEEKEND BESTS

INDIVIDUAL

Rushes: 27, Priest Holmes at Pit. (2000)

Rushing Yards: 119, Priest Holmes at Pit. (2000)

Rushing TDs: 2, Ray Rice vs. Cin. (2012)

Pass Attempts: 62, twice, **Joe Flacco** vs. Cin. (2014) at Den. (2013)

Pass Comp: 35, **Joe Flacco** vs. Cin. (2014)

Passing Yards: 362, **Joe Flacco** at Den. (2013)

Passing TDs: 3, 3 times - Last by **Joe Flacco** vs. Pit. (2011)

Receptions: 10, Dennis Pitta vs. Cin. (2014)

Receiving Yards: 143, Michael Jackson vs. Jax. (1997)

Receiving TDs: 2, Jermaine Lewis vs. Jax. (1997)

Sacks: 3, **Terrell Suggs** vs. Pit. (2011)

INTs: 2, Ed Reed vs. Pit. (2011)

TEAM

First Downs: 32 vs. KC (2009)

Net Rushing Yards: 229 vs. Cin. (2008)

Net Passing Yards: 335 at Den. (2013)

Total Plays: 87 at Den. (2013)

Net Yards Gained: 501 vs. KC (2009)

Fewest Net Yards Allowed: 160 vs. Buf. (2016)

Most Points Scored: 44 vs. Cin. (2012)

Fewest Points Allowed: 0, 2 times - Last at TB, 27-0 (2006)

STANDOUTS VS. BENGALS

QB JOE FLACCO

Record	Att.	Cmp.	Pct.	Yds	TDs	INT	Rate
8-9	578	353	61.1	3,537	16	21	72.6

• In Week 12 of 2016, Flacco was 25-of-36 for 234 yards, 1 TD and 1 INT in the Ravens' 19-14 victory.

• On 9/27/15 vs. Cin., Flacco was 32-of-49 for 362 yards, 2 TDs and 1 INT. He hit WR Steve Smith Sr. for a 50-yard TD in the game.

WR JEREMY MACLIN

G	Rec.	Yds	Avg.	LG	TD	1st	25+
2	15	221	14.7	46	0	7	5

• While with Kansas City in 2015, Maclin posted 11 receptions for 148 yards against the Bengals.

LB C.J. MOSLEY

G	TT	Solo	AS	INT	TDs	FF	FR	Sk-Yds	PD
5	53	24	29	1-5	0	0	1	1-7	5

• Mosley returned a strip-sack fumble (OLB Elvis Dumervil) 41 yards for a TD in Week 3 of the 2015 season.

OLB TERRELL SUGGS

G	TT	Solo	AS	INT	TDs	FF	FR	Sk-Yds	PD
24	85	53	32	0-0	0	4	1	10.5-64	6

• Suggs' 10.5 career sacks vs. Cincinnati, including 2 in Week 12 of the 2016 season, stand as his third most against any team.

WR MIKE WALLACE

G	Rec.	Yds	Avg.	LG	TD	1st	25+
11	49	635	13.0	51	3	30	6

• Wallace has two 100-yard receiving games vs. Cincy (102 in 2009 & 110 in 2010), both coming when he played for Pittsburgh.

S ERIC WEDDLE

G	TT	Solo	AS	INT	TDs	FF	FR	Sk-Yds	PD
7	54	38	16	1-21	0	0	1	0-0	4

• In 2016's 19-14 win over Cincy, Weddle had 7 tackles and 1 PD.

LAST GAME VS. BENGALS

BENGALS 27, RAVENS 10 • JAN. 1, 2017 AT CINCINNATI

In the final game of the 2016 campaign, the Ravens had a chance to finish with a 9-7 record, but instead concluded the season with a 27-10 loss to produce an 8-8 mark. After Baltimore went three-and-out on the opening series, the Bengals jumped to a 7-0 lead when RB Rex Burkhead, starting for the injured RB Jeremy Hill and Giovanni Bernard, raced to the end zone on a 5-yard run. The Ravens brought the score to 7-3 on a 30-yard field goal by All-Pro **K Justin Tucker**, who connected on his 38th FG of the season. Cincinnati stormed back with another TD drive, with QB Andy Dalton connecting on a 1-yard pass to TE C.J. Uzomah, ending the first quarter with a 14-3 lead. Two K Randy Bullock field goals (23 and 24 yards) were the only scores of the second quarter, giving Cincinnati a 20-3 lead at halftime. The Bengals' second field goal was set up by an end zone interception by SS Shawn Williams. Ravens **QB Joe Flacco** had intended the pass for TE Dennis Pitta, but Williams made a TD-saving play. Baltimore cut the lead to 20-10 after a **RB Kenneth Dixon** 1-yard TD scamper midway through the fourth quarter. The Ravens' comeback fell short after a Flacco fourth-and-5 attempt fell incomplete, giving the ball back to Cincinnati with 4:44 remaining in the game. Burkhead sealed the Bengals' victory when he ran for his second TD of the day with 2:20 left in the contest. Burkhead's 119 rushing yards led the Bengals, while Pitta's season-high 11 catches for 91 yards brought his 2016 team-leading and single-season career-high receptions total to 86. Ravens WR Steve Smith Sr. caught 3 passes for 34 yards in the final game of his illustrious NFL career.



2016 & 2017 KEY INFORMATION

2016 DEFENSE

• Through the first 12 games, Baltimore ranked No. 1 in the NFL in yards allowed, but, the unit finished seventh overall (322.1 ypg). It marked the 12th time in the past 14 seasons that the Ravens boasted a Top 10 defense.

• Baltimore is one of three teams – Den. & Sea. – to finish ranked in the NFL’s Top 10 in each of the past three seasons.

• Allowing 89.4 rushing yards per game, the Ravens ranked No. 5 vs. the run. Baltimore also extended its NFL record to 21-consecutive seasons of not permitting over 4.0 yards per carry (3.7 in 2016).

• Baltimore’s ninth-ranked pass defense (232.8 ypg) tied (KC & SD) to produce the NFL’s most interceptions (18). The Ravens forced 28 turnovers, tying (Ari. & SD) for the NFL’s fourth most.

• **ILB C.J. Mosley** and free agent acquisition **S Eric Weddle** each earned Pro Bowl honors, helping the Ravens allow the league’s ninth-fewest points per game (20.1). Weddle was spectacular in registering a team-high 4 INTs (tied with Mosley) and career-high 13 passes defensed.

• **ILB Zachary Orr**, who is currently unsigned after announcing a possible retirement in January due to a congenital neck/spine condition, led the team in tackles (130), followed by Weddle (92) and Mosley (89.) Playing most of the season with a torn biceps, **OLB Terrell Suggs** produced a team-high 8 sacks.

2016 OFFENSE

• **QB Joe Flacco** set a franchise record with 4,317 passing yards, adding 20 TDs and 15 INTs. **TE Dennis Pitta**, who returned from two (2013 & 2014) broken/dislocated hip injuries, produced 729 receiving yards while leading the NFL in catches (86) by a TE. (Pitta’s 86 also set the Ravens’ single-season TE record.)

• **WR Mike Wallace** tallied his third-career 1,000-yard season (1,017 yards on 72 receptions), while **WR Steve Smith Sr.** posted 70 catches for 799 yards and a team-high 5 TDs.

• Pro Bowl **FB Kyle Juszczyk** led the league in catches (37) and receiving yards (266) by a fullback, while also serving as a lead blocker for **RB Terrance West**, who posted a team- and career-high 774 rushing yards and 5 TDs.

• **G Marshal Yanda** earned his sixth-straight Pro Bowl honor, while **C Jeremy Zuttah** played in his first All-Star game as an alternate.

2016 SPECIAL TEAMS

• A Pro Bowler and unanimous first-team All-Pro selection, **K Justin Tucker** produced perhaps the best season ever by an NFL kicker. Tucker scored a single-season franchise-record 141 points, connecting on 38 of 39 FGs (lone miss was a block) and 27 of 27 PATs.

• Tucker’s 38 FGs ranked first in the NFL, while he was 10-for-10 from 50-plus yards, tying (Blair Walsh, 2012) for the most such kicks in NFL single-season history. An NFL single-season record 24 of Tucker’s 38 FGs made came from 40 yards or beyond (he was 24-of-24 on such boots).

• Ensuring success for Tucker was **LS Morgan Cox**, who earned his second Pro Bowl honor as a “need” player for the AFC by serving as the conference’s top snapper all season.

2016 AFC NORTH STANDINGS

Teams	W	L	T	Home	Road	Div.	Con.	PF	PA
Pittsburgh	11	5	0	6-2	5-3	5-1	9-3	399	327
Baltimore	8	8	0	6-2	2-6	4-2	7-5	343	321
Cincinnati	6	9	1	4-3-1	2-6	3-3	5-7	325	315
Cleveland	1	15	0	1-7	0-8	0-6	1-11	264	452

2017 COACHING CHANGES

• The Ravens hired **Joe D’Alessandris** as the team’s offensive line coach, replacing Juan Castillo, who took a promotion to coach in Buffalo. D’Alessandris enters his 40th season of coaching, including his ninth in the NFL, with the 2017 campaign marking his 38th overall season guiding an offensive line. He entered the NFL ranks in 2008 with the Chiefs. After two seasons in KC, D’Alessandris coached for the Bills (2010-12) and Chargers (2013-15).

• The Ravens hired **Greg Roman** as the team’s senior offensive assistant/tight ends coach and promoted **Richard Angulo**, who served as tight ends coach for the past two seasons, to assistant offensive line coach. Roman enters his 20th NFL coaching season after spending 18 games over the past two years (2015-16) as the Bills’ “O” coordinator. Prior to that, he served in the same capacity for four seasons (2011-14) with the 49ers. Additionally, **Craig Ver Steeg** assumed added responsibility helping coach the QBs after serving as senior offensive assistant the past five seasons.

• **Chris Hewitt**, a Ravens’ assistant since 2012, is coaching the secondary in 2017 after the departure of Leslie Frazier to Buffalo as the Bills’ defensive coordinator. **Mike Macdonald**, who has been a defensive assistant the past two seasons, was promoted to defensive backs coach, while **Drew Wilkins** was also promoted from defensive coaching assistant to assistant defensive line coach.

2016 HONOR ROLL

LS MORGAN COX

• Pro Bowl (Second Selection – tabbed a “need” player)



QB JOE FLACCO

• FedEx Air NFL Player of the Week (Week 13 vs. Mia.)

FB KYLE JUSZCZYK

• Pro Bowl (First Selection)



ILB C.J. MOSLEY

• Pro Bowl (Second Selection)



ILB ZACHARY ORR

• Second-Team All-Pro (*Associated Press*)

K JUSTIN TUCKER

• Pro Bowl (Second Selection)



• First-Team All-Pro (*Associated Press*)

• PFW/PFWA All-NFL Team

• NFL All-Pro Team (*The Sporting News*)

• Team MVP (Baltimore Media)

• AFC Special Teams Player of the Month (September)

• AFC Special Teams Players of the Week (Week 12 vs. Cin.)

S ERIC WEDDLE

• Pro Bowl (Fourth Selection)



G MARSHAL YANDA

• Pro Bowl (Sixth Selection)



• NFL All-Pro Team (*The Sporting News*)

• Second-Team All-Pro (*Associated Press*)

C JEREMY ZUTTAH

• Pro Bowl (First Selection)





2016 RAVENS HIGHLIGHTS

TUCKER IS TOPS

All-Pro K **Justin Tucker** connected on 38 of 39 FGAs (lone miss was a block), posting the fifth-best percentage in NFL single-season history. In addition to making 35-straight FGs at one point (tied for fifth-best streak ever), here are several facts about his remarkable season, which is arguably the best ever by a kicker:

- ✓ Tucker's 38 FGs made ranked No. 1 in the NFL. He was also 27-of-27 on PATs. An NFL single-season record 24 of Tucker's 38 FGs made in 2016 came from 40 yards or beyond.
- ✓ Tucker's 10 FGs of 50-plus yards are a Ravens' single-season record. They tie (Blair Walsh, 2012) for the most in NFL history. ("Tuck" was a perfect 10-for-10 from 50 yards and out in 2016.)
- ✓ Tucker's 141 points ranked second in the league only behind Atlanta's Matt Bryant (158).

BEST FIELD GOAL PERCENTAGE / NFL SINGLE-SEASON HISTORY

Rk.	Player (Year)	FGM-FGA	Pct.
1.	Gary Anderson (1998)	35-35	100.0
	Mike Vanderjagt (2003)	37-37	100.0
	Jeff Wilkins (2000)	17-17	100.0
	Tony Zendejas (1991)	17-17	100.0
5.	Justin Tucker (2016)	38-39	97.4

DEFENSIVE STANDOUTS

ILB C.J. MOSLEY

- ✓ Mosley produced a career-high 4 INTs, ranking as the NFL's second most among all linebackers (Philly's Jordan Hicks had 5). (Additionally, LB Zachary Orr tied for third among LBs with 3 picks.)

ILB ZACHARY ORR

- ✓ Orr's team-high 130 tackles ranked 10th in the NFL. Orr and Carolina's Thomas Davis were the only NFL defenders with at least 100 tackles, 3 INTs, 1 FF and 1 FR in 2016.

OLB TERRELL SUGGS

- ✓ For the 10th time in his 14 NFL seasons, Suggs tallied at least 8 sacks. Suggs, the Ravens' all-time sacks leader (114.5), ranks 21st on the NFL's all-time sacks chart.

S ERIC WEDDLE

- ✓ Weddle was one of three NFL safeties (Landon Collins & Kurt Coleman) with at least 4 INTs and 1 sack in 2016. Weddle's 4 thefts tied (three players) for fifth most among NFL safeties.

PITTA LEADS THE LEAGUE

TE **Dennis Pitta**, who twice (2013 & 2014) overcame serious hip injuries (but sustained a third this past offseason and will unlikely play again), ranked No. 1 in catches by an NFL tight end (86). His 86 grabs are also the most by a TE in Ravens single-season history and tie for second overall. He finished with a career-high 729 yards.

RECEPTIONS / NFL TEs (2016 Season)

1.	Dennis Pitta (Bal.) 86
2.	Travis Kelce (KC) 85
3.	Kyle Rudolph (Min.) 83

RAVENS RECEPTIONS (Single-Season History)

1.	Derrick Mason (2007) . . . 103
2.	Dennis Pitta (2016) 86
	Derrick Mason (2005) 86

FLACCO HITS 4,000

QB **Joe Flacco** set a Ravens' single-season record for passing yards (4,317), which in 2016 also ranked as the NFL's seventh most. He owns four of the Top 5 passing yards campaigns in team history.

RAVENS SINGLE-SEASON PASSING YARDS

Rk.	Player (Year)	Cmp-Att	Pct.	Yards	TDs	INTs	Rate
1.	Joe Flacco ('16)	436-672	64.9	4,317	20	15	83.5
2.	V. Testaverde ('96)	325-549	59.2	4,177	33	19	88.7
3.	Joe Flacco ('14)	344-554	62.0	3,986	27	12	91.0

DEFENSE IN ELITE GROUP

The Ravens are one of three teams (Denver & Seattle) to finish in the Top 10 on defense in each of the past three years. Ranking seventh overall (322.1 ypg) in 2016, it marked the 12th time in the past 14 seasons that Baltimore boasted a Top 10 unit.

NFL DEFENSES TO RANK IN THE TOP 10 (YARDS ALLOWED) IN EACH OF THE PAST THREE SEASONS (2014-16)

Year	Baltimore	Denver	Seattle
2016	7th	4th	5th
2015	8th	1st	2nd
2014	8th	3rd	1st

PICK 'EM OFF

Baltimore's defense produced an NFL-high 18 interceptions (tied with KC & SD) in 2016. Additionally, the Ravens forced 28 turnovers, tying (Ari. & SD) for fourth most in the league.

NFL INTERCEPTIONS (2016 Season)

1.	Baltimore Ravens 18
	Kansas City Chiefs 18
	San Diego Chargers 18
4.	Five Teams 17
9.	Three Teams 16

NFL TURNOVERS FORCED (2016 Season)

1.	Kansas City Chiefs 33
2.	Oakland Raiders 30
3.	Tampa Bay Buccaneers . . 29
4.	Baltimore Ravens 28
	Arizona & San Diego . . . 28

DOMINANT ON THIRD DOWN

Baltimore boasted the NFL's second-best third-down defense in 2016, permitting just a 35.0% success rate. The Ravens were especially stout on third-and-1, allowing opponents to convert only 45.8% of their attempts (third best in the NFL).

THIRD-DOWN DEFENSE (2016 Season)

1.	Tampa Bay Buccaneers . . 34.4
2.	Baltimore Ravens 35.0
3.	New York Giants 35.3

THIRD-&-1 DEFENSE (2016 Season)

1.	Tennessee Titans 37.5
2.	Minnesota Vikings 44.4
3.	Baltimore Ravens 45.8

BALTIMORE BLOCKS

Since 2014, the Ravens have produced the NFL's most blocked kicks (12), including an NFL-high 4 (tied, Mia.) in 2016.

MOST BLOCKED KICKS / 2016 SEASON

Rk.	Team	Blocks
1.	Baltimore	4
	Miami	4
3.	Five Teams	3

THOSE WILD WIDEOUTS

WR STEVE SMITH SR.

- ✓ Coming off a torn Achilles in 2016, the legendary Smith Sr. posted 70 catches for 799 yards and 5 TDs in his 16th and final season.
- ✓ Smith Sr. moved into 12th on the NFL's all-time receptions chart (1,031) and seventh in receiving yards (14,731). His 19,180 all-purpose yards rank seventh best in NFL history.

WR MIKE WALLACE

- ✓ In his first year with the Ravens, Wallace posted the third 1,000-yard season of his career (1,017) and 4 TDs on 72 catches.
- ✓ Wallace averaged 14.1 yards per reception and produced the longest offensive play from scrimmage in Ravens history when he scored on a 95-yard catch and run vs. Pittsburgh (11/6).
- ✓ Wallace also tallied an NFL-high 5 receptions of at least 50 yards.



RAVENS WINNING WAYS

TOP FRANCHISES / SINCE 2000

TOTAL WINS

1. New England Patriots . . . 226
2. Pittsburgh Steelers . . . 190
3. Indianapolis Colts . . . 188
4. Green Bay Packers . . . 183
- 5. BALTIMORE RAVENS . . . 172**
6. Denver Broncos . . . 171

SUPER BOWL BERTHS

1. New England Patriots . . . 7
2. New York Giants 3
Pittsburgh Steelers 3
Seattle Seahawks 3
- 5. BALTIMORE RAVENS 2**
Car., Den., Ind. 2

SUPER BOWL TITLES

1. New England Patriots . . . 5
- 2. BALTIMORE RAVENS 2**
New York Giants 2
Pittsburgh Steelers 2
5. Den., GB, Ind., 1
NO, Sea., TB 1

CONF. TITLE GAMES

1. New England Patriots . . 11
2. Pittsburgh Steelers 6
3. Philadelphia Eagles 5
- 4. BALTIMORE RAVENS 4**
Green Bay Packers 4
Indianapolis Colts 4

WINNING SEASONS

1. New England Patriots . . 16
2. Green Bay Packers 14
3. Indianapolis Colts 13
Pittsburgh Steelers 13
- 5. BAL., Den., Phi., Sea. . . . 11**

PLAYOFF BERTHS

1. New England Patriots . . 14
2. Indianapolis Colts 13
Green Bay Packers 13
4. Pittsburgh, Seattle 11
- 6. BALTIMORE, Philadelphia . . 10**

PLAYOFF GAMES

1. New England Patriots . . 34
2. Green Bay Packers 24
Indianapolis Colts 24
Pittsburgh Steelers 24
- 5. BALTIMORE, Seattle 23**

PLAYOFF WINS

1. New England Patriots . . 25
- 2. BALTIMORE RAVENS . . . 15**
Pittsburgh Steelers 15
4. Seattle Seahawks 13
5. Green Bay, Indianapolis . . 12

SUPER BOWL CHAMPIONS



**LB Ray Lewis - 2000
Super Bowl XXXV MVP**

In a magnificent effort showcasing thrilling performances by their defense, offense and special teams units, the Baltimore Ravens won Super Bowl XXXV with a 34-7 victory over the New York Giants. Allowing the Giants a meager 152 total net yards, New York's attack crossed midfield just twice, while Baltimore's "D" posted 4 INTs. LB Ray Lewis was named the game's MVP, capping an accolade-filled season in which he was also tabbed the NFL's Defensive Player of the Year.



**QB Joe Flacco - 2012
Super Bowl XLVII MVP**

Baltimore defeated San Francisco, 34-31, in Super Bowl XLVII, capturing the franchise's second World Championship. After an amazing first-half performance, the Ravens took a commanding 28-6 lead. But following a bizarre, 34-minute power outage that halted play, the 49ers stormed back into contention. Clinging to a 34-29 edge late in the game, the Ravens stood firm on a pivotal goal-line stand, jamming SF on four-straight plays inside the 7-yard line. QB Joe Flacco was named the game's MVP.

PLAYOFF PERFORMERS

PLAYOFF WINNING PERCENTAGE (Since 1970 Merger)

Rk.	Team	Record	Pct.
1.	BALTIMORE RAVENS**	15-8	.652
2.	New England Patriots*****	31-18	.633
3.	New York Giants****	20-12	.625
4.	San Francisco 49ers*****	30-19	.612
5.	Pittsburgh Steelers*****	36-23	.610

* Number of Super Bowl Titles

JOHN HARBAUGH ERA

(SINCE 2008)

PLAYOFF BERTHS

1. Green Bay Packers 8
New England Patriots . . . 8
- 3. BALTIMORE RAVENS 6**
Cincinnati Bengals 6
Indianapolis Colts 6
Pittsburgh Steelers 6
Seattle Seahawks 6

TOTAL WINS

1. New England Patriots . . 121
2. Green Bay Packers . . . 102
3. Pittsburgh Steelers . . . 101
- 4. BALTIMORE RAVENS . . . 95**
5. Denver Broncos 93
6. Indianapolis Colts 92

PLAYOFF WINS

1. New England Patriots . . 11
- 2. BALTIMORE RAVENS . . . 10**
3. Green Bay Packers 9
Seattle Seahawks 9
5. Pittsburgh Steelers 8

PLAYOFF GAMES

1. New England Patriots . . 17
2. Green Bay Packers 16
- 3. BALTIMORE RAVENS . . . 15**
4. Seattle Seahawks 14
5. Pittsburgh Steelers 13

AFC TITLE GAMES

1. New England Patriots . . 6
- 2. BALTIMORE RAVENS . . . 3**
Pittsburgh Steelers 3
4. Denver Broncos 2
Indianapolis Colts 2
New York Jets 2

PLAYOFF ROAD WINS

- 1. BALTIMORE RAVENS 7**
2. Green Bay Packers 5
3. New York Jets 4
4. San Francisco 49ers 3
5. NY Giants, Philadelphia . . 2
Pittsburgh, Seattle 2

REG. SEASON WINS

1. New England Patriots . . 110
2. Green Bay Packers 93
Pittsburgh Steelers 93
4. Denver Broncos 87
Indianapolis Colts 87
- 6. BALTIMORE RAVENS . . . 85**
Atlanta Falcons 85

REG. SEASON HOME WINS

1. New England Patriots . . 62
2. Green Bay Packers 55
- 3. BALTIMORE RAVENS . . . 54**
4. Pittsburgh Steelers 52
5. Seattle Seahawks 49
6. Atlanta, Indianapolis . . . 48
New Orleans 48

SUPER BOWL SUCCESS

The Baltimore Ravens are one of four franchises (New England, NY Giants and Pittsburgh) to win multiple Super Bowls since 2000.



HEAD COACH JOHN HARBAUGH

ALL-TIME RAVENS COACHING RECORDS

John Harbaugh is the third head coach in Baltimore Ravens history. He is the franchise's all-time winningest coach (95 total victories), with Brian Billick (85) ranking second.

SEASONS
RAVENS: 10TH
NFL: 20TH

Coach	Seasons	Reg. Season	Playoffs	Total
John Harbaugh	2008-16	85-59	10-5	95-64
Brian Billick	1999-2007	80-64	5-3	85-67
Ted Marchibroda	1996-98	16-31-1	n/a	16-31-1



HARBAUGH HEAD COACHING RECORDS (2008-16)

- Overall Career Record 95-64
- Regular Season Record 85-59
- at Home 54-18
- on Road 31-41
- vs. AFC 64-44
- vs. AFC North 34-20
- vs. Washington 1-2
- vs. NFC 21-15
- Playoffs Record 10-5
- Home Playoff Games 2-0
- Road Playoff Games 7-5
- Super Bowl Record 1-0

RAVENS WINS UNDER HARBAUGH

Including playoffs (10-5), the Ravens are 95-64 since **John Harbaugh** became head coach in 2008, producing the NFL's fourth-most total victories. "Harbs" has led the Ravens to 85 regular season wins, tying (Atl.) for sixth most since 2008.

TOTAL NFL WINS / INCLUDING PLAYOFFS (Since Harbaugh's 2008 Baltimore Arrival)

Rk.	Team	Total Wins
1.	New England Patriots	121
2.	Green Bay Packers	102
3.	Pittsburgh Steelers	101
4.	Baltimore Ravens	95
5.	Denver Broncos	93

HARBAUGH SEASON -BY-SEASON

Year	Record	Playoffs (Result)
2016	8-8	No Playoff Berth
2015	5-11	No Playoff Berth
2014	10-6	1-1 (Advanced to Divisional Round)
2013	8-8	No Playoff Berth
2012	10-6	4-0 (won Super Bowl XLVII)
2011	12-4	1-1 (Advanced to AFC Championship)
2010	12-4	1-1 (Advanced to Divisional Round)
2009	9-7	1-1 (Advanced to Divisional Round)
2008	11-5	2-1 (Advanced to AFC Championship)

HARBS IS HISTORICALLY GOOD

MOST PLAYOFF WINS BY A COACH / FIRST NINE SEASONS (Since 1970 Merger)

Coach (Team)	Playoff Wins	Seasons
Joe Gibbs (Was.)	11	1981-89
John Harbaugh (Bal.)	10	2008-16
George Seifert (SF, Car.)	10	1989-96, '99

THE HARBAUGH FILE

John Harbaugh has led the Ravens to a playoff berth in six (2008-12 & 2014) of his nine full seasons in Baltimore, and in 2012, captured the franchise's second Super Bowl title. Under his guidance, the Ravens have secured an appearance in three AFC Championships (2008, 2011 & 2012).

Here are several Harbaugh quick hits:

- The Ravens are one of seven teams with at least six playoff berths in the past nine seasons (2008-16): GB (8), NE (8), Bal. (6), Cin. (6), Ind. (6), Pit. (6) & Sea. (6).
- The Ravens' 10 playoff wins since 2008 rank second only to New England's 11.
- "Harbs" is the only head coach in NFL history to win a playoff game in each of his first four and five seasons.
- John and his brother, Jim (formerly of the 49ers), are the only head coaches to advance to three conference title games in the first five years as NFL bosses.
- Harbaugh is the only coach in NFL history to win a playoff game in six of the first seven seasons of a coaching career.
- In 2012, Harbaugh became the third coach (with Bill Cowher & Chuck Knox) since the 1970 merger to guide his team to the playoffs in each of his first five seasons.
- Harbaugh owns the second-most playoff wins (10, tied) by a coach in his first nine seasons (since the 1970 merger).
- With the Ravens' 2014 playoff berth, Harbaugh became one of eight coaches in NFL history to make the postseason in six of their first seven seasons coaching.
- For coaches to make the playoffs in at least six of their first nine years, "Harbs" is one of five active coaches to do so (Pete Carroll, Mike McCarthy, Andy Reid & Mike Tomlin).
- Harbaugh, Tom Landry (Dal.) and Tom Coughlin (Jax./NYG) own the most road playoff wins (7) by a HC in NFL history.



HEAD COACH JOHN HARBAUGH

ACTIVE HEAD COACH WINNING PERCENTAGE

John Harbaugh owns the sixth-best winning % (.597) among active NFL coaches, compiling a 95-64 record (including playoffs). For head coaches who've coached a minimum of 90 games, he's fourth to Bill Belichick, Mike McCarthy and Mike Tomlin.

2016 ACTIVE HEAD COACHES / CAREER WINNING PERCENTAGE (Totals Include Regular Season and Playoff Games / Min. 40 Games)

Rk.	Coach	Team	Seasons	Record	Pct.
1.	Bill Belichick	Cle./NE	1991-95, 2000-16	263-125	.678
2.	Mike McCarthy	Packers	2006-16	124-69-1	.642
3.	Mike Tomlin	Steelers	2007-16	111-63	.638
4.	Bruce Arians	Cardinals	2013-16	42-24	.636
5.	Chuck Pagano	Colts	2012-16	52-34	.607
6.	John Harbaugh	Ravens	2008-16	95-64	.597
7.	Pete Carroll	NYJ/NE/Sea.	'94, '97-99, '10-16	113-79-1	.591

TRENDS UNDER HARBS

On grass.	30-23
Artificial turf	55-36
September.	20-10
October.	14-19
November	28-11
December	20-17
January	3-2
Leading at halftime	66-17
Leading After 3 quarters.	74-14
When scoring first.	62-19
Positive or even turnover ratio.	66-25
Scoring 20 or more points	68-24
Scoring 30 or more points	32-4
Totaling 350 or more net yards.	46-22
Rushing for 150 or more yards.	26-5
Holding opp. under 250 net yards	29-6
Holding opp. under 21 points.	68-14
Holding opp. under 15 points.	51-6

POSTSEASON SUCCESS: ACTIVE COACHES

PLAYOFFS WIN PERCENTAGE

Rk.	Coach	Rec.	Pct.
1.	Bill Belichick	26-10	.722
2.	John Harbaugh	10-5	.667
	Dan Quinn	2-1	.667
4.	Sean Payton	6-4	.600
5.	Pete Carroll	10-7	.588

SUPER BOWL TITLES

1. Bill Belichick	5
2. John Harbaugh	1
Pete Carroll	1
Mike McCarthy	1
Sean Payton.	1
Mike Tomlin.	1

HARBAUGH'S PATH TO THE NFL

Team	Position	Years
Baltimore Ravens	Head Coach	2008-17
Philadelphia Eagles	Secondary	2007
Philadelphia Eagles	Special Teams Coord.	1998-2006
Indiana University	DBs/Special Teams Coord.	1997
University of Cincinnati	Assistant Head Coach	1995-96
University of Cincinnati	TEs/OLBs/RBs/Special Teams	1989-94
Morehead State	DBs/ST Coord./S&C Coach	1988
University of Pittsburgh	Tight Ends	1987
Western Michigan	Graduate Assistant	1984-86

RAVENS UNDER HARBAUGH: SINCE 2008



AFC TITLE GAMES
(2nd Most - tied, Pit.)



ROAD PLAYOFF WINS
(NFL High)



PLAYOFF WINS
(2nd Most, NE - 11)



WINS AT HOME
(3rd Most)



TOTAL VICTORIES
(4th Most)



"John is the best coach I know, the best I've ever come across or competed against. I'm envious of the grasp he has of the entire game. I think offensively and with quarterback play, I'm right there with him. But I've got a ways to go in terms of special teams and understanding defense the way he does. I'm half as good as John is, but I'm trying."

- Jim Harbaugh on his brother, John

JERRY ROSBURG & SPECIAL TEAMS NOTES



ROSBURG LEADS RAVENS SPECIALISTS

SEASONS
RAVENS: 10TH
NFL: 17TH

Special teams coordinator/associate head coach **Jerry Rosburg** has guided a strong special teams group since arriving in Baltimore in 2008. Below are several standout notes about the coach and his successful group of specialists:

SIX PRO BOWLERS

• Six Ravens have earned eight combined Pro Bowl honors while playing for Rosburg: ST **Brendon Ayanbadejo** (2008), K **Billy Cundiff** (2010), RS **Jacoby Jones** (2012), K **Justin Tucker** (2013 & 2016), LS **Morgan Cox** (2015 & 2016) and P **Sam Koch** (2015).

PRIME KICKER & PUNTER

• Two-time Pro Bowl K **Justin Tucker**, who Rosburg scouted and helped sign as a rookie free agent, owns the NFL's most FGs (168) since entering the NFL in 2012. With an 89.8% career success mark, "Tuck" is the most accurate kicker in league history (168-of-187 on FGAs). Earning his first Pro Bowl nod in 2015, P **Sam Koch's** 46.7 gross average ranked No. 9 in the NFL that season, while his 42.9 net average was No. 2. In 2014, Koch posted the NFL's No. 3 gross (47.4) and No. 1 net (43.3) averages, both career highs and Ravens records.

RAVENS' BIG RETURNS

• Led by Pro Bowl RS **Jacoby Jones** in the 2012 Super Bowl season, Baltimore ranked first in the NFL in KOR average (27.3). Jones, who became the first player ever to record dual KORs of at least 105 yards in a career, tied for a league-leading 3 kick return TDs (2 KORs & 1 PR). He also tied an NFL record for longest KOR in a Super Bowl with his 108-yard KOR-TD. (In 2014's game at Pit., he added another 108-yarder to his resume, marking 4 total KOR-TDs over 100 yards in his career.)

ROSBURG'S PAST

• Prior to Baltimore, Rosburg built a successful NFL special teams resume with the Browns (2001-06) and Falcons (2007). Over a five-year span (2002-06), Cleveland's special teams were ranked as the top NFL unit in *The Dallas Morning News'* annual comprehensive report.

BALTIMORE BLOCK PARTY

Since 2014, the Ravens have produced the NFL's most blocked kicks (12), including an NFL-high 4 (tied, Mia.) in 2016.

MOST BLOCKED KICKS (2014-16)			MOST BLOCKED KICKS (2016 Season)		
Rk.	Team	Blocks	Rk.	Team	Blocks
1.	Baltimore	12	1.	Baltimore	4
2.	Miami	10		Miami	4
	Philadelphia	10	3.	Five Teams	3

RAVENS' NFL-HIGH 12 BLOCKS: BREAKDOWN (SINCE 2014)

Total Blocks	12	1st Qtr.	2	When Losing	8
FG Blocks	6	2nd Qtr.	1	When Winning	2
PAT Blocks	3	3rd Qtr.	3	When Tied	2
Punt Blocks	3	4th Qtr.	6	Record w/ Block	7-5



FIVE STRAIGHT IN THE TOP 5

In the past five seasons (2012-16), the Ravens' special teams units have consistently been acknowledged as one of the league's best. In the annual special teams report from *The Dallas Morning News*, senior NFL writer Rick Gosselin has ranked Baltimore in the NFL's Top 5 for five-straight seasons. (Gosselin's report is recognized by NFL teams as a special teams measuring stick.)

RAVENS SPECIAL TEAMS RANKINGS IN DALLAS MORNING NEWS' ANNUAL REPORT (Past Five Seasons)

Season	Ranking
2016	5th
2015	1st
2014	5th
2013	5th
2012	2nd

No other NFL team has been in the Top 5 in each of the past five seasons.

TOP KOR AVERAGES

Since 2008, when **Jerry Rosburg** became the Ravens' ST coordinator, Baltimore owns the NFL's No. 1 KOR average (25.2).

NFL KICKOFF RETURN AVERAGE (Since 2008 / Rosburg's Baltimore Tenure)

Rk.	Team	KOR	Yards	Avg.	Long	TDs
1.	Baltimore Ravens	410	10,327	25.2	108t	6
2.	Minnesota Vikings	473	11,603	24.5	109t	10
3.	Atlanta Falcons	337	8,152	24.2	102t	1
4.	NY Jets	463	11,085	23.9	107t	6
5.	Seattle Seahawks	418	9,945	23.8	105t	5

MARTY MORNHINWEG & OFFENSIVE NOTES

MARTY MANS THE OFFENSE


Marty Mornhinweg was elevated to offensive coordinator on Oct. 10, 2016. A 23-year NFL coaching veteran, Mornhinweg, who joined Baltimore as QBs coach in 2015, is a former head coach of the Lions (2001-02). He has also served as offensive coordinator for the NY Jets (2013-14), Philadelphia Eagles (2004-12) and San Francisco 49ers (1997-2000).

FIVE PRO BOWLERS

• Throughout his NFL coaching career, five quarterbacks have earned Pro Bowl honors under Mornhinweg's direction: Michael Vick, Donovan McNabb, Steve Young, Jeff Garcia and Brett Favre.

SEASONS

RAVENS: 3RD
NFL: 23RD



MARTY'S NFL COORDINATOR ROLES

1997-2000: 49ers – Offensive Coordinator/QBs Coach

- During this span, SF offense ranked third in total net yards (364.6 ypg), including third in rushing (131.4 ypg) and fifth in passing (233.2 ypg).
- In 1999, the 49ers boasted the NFL's No. 1 rush offense (130.9 ypg).
- In 1998, SF offense ranked No. 1 in the NFL (425.0 ypg), including first in rushing (159.0 ypg) and second in passing (266.0 ypg).

2004-12: Eagles – Offensive Coordinator/Asst. Head Coach

- Under Mornhinweg, 10 offensive players earned a total of 17 Pro Bowl honors. Philly set a then-franchise best with 6,386 total net yards in 2011.
- In his first season (2004) guiding the offense, Philadelphia advanced to Super Bowl XXXIX.

2013-14: NY Jets – Offensive Coordinator

- Jets ranked third in the NFL rush offense (138.7 ypg) during this span.
- In 2014, helped guide a rushing attack that finished third in the NFL (142.5 ypg) behind RBs Chris Ivory and Chris Johnson.

2016: Baltimore Ravens – Offensive Coordinator

- QB Joe Flacco threw for a franchise-record 4,317 yards.

TOP "O" UNDER HARBAUGH

The Ravens' Top 6 all-time single-game offensive outputs have come during the John Harbaugh/QB Joe Flacco Era, including a 496-yard performance vs. Miami with Marty Mornhinweg as O.C. in 2016.

RAVENS TOP TOTAL NET YARDS (Single-Game History)

Yards	Game/Date	Results
553	09/25/11 at STL	W, 37-7
548	12/13/09 vs. Det.	W, 48-3
533	12/23/12 vs. NYG	W, 33-14
503	09/23/12 vs. NE	W, 31-30
501	09/13/09 vs. KC	W, 38-24
496	12/04/16 vs. Mia.	W, 38-6

BALTIMORE RAVENS MOST TOTAL YARDS (Since 2012 / Past Five Years)

12/23/12 vs. NYG	533
09/23/12 vs. NE	503
12/04/16 vs. Mia.	496
09/20/15 at Oak.	493
10/12/14 at TB	475
09/28/14 vs. Car.	454

RUN GAME QUICK HITS

- ✓ Under John Harbaugh (since 2008), the Ravens have averaged the NFL's 13th-most rushing yards per game (115.2).
- ✓ Since 2008, the Ravens' 126 rushing TDs rank seventh in the NFL.
- ✓ Under Harbaugh, when rushing for at least 125 yards in a game, the Ravens have produced a 44-8 record. Baltimore is 26-5 when rushing for at least 150 yards during the Harbaugh Era.

RAVENS BEST MARKS

With Marty Mornhinweg as a member of the Ravens' coaching staff (QB's coach in 2015 & O.C. for much of 2016), Baltimore tallied the Top 2 net passing yards seasons in team history. (The Ravens also posted the second-most net yards in team history in 2015.)

RAVENS "O" OUTPUT / SINGLE-SEASON HISTORY

NET PASSING YARDS		TOTAL NET YARDS	
Year	Yards	Year	Yards
2015	4,271	2014	5,838
2016	4,100	2015	5,749
1996	3,978	1996	5,723

PRIME PROTECTION

Since 2014 (a 48-game span), Baltimore's 76 sacks permitted rank as the NFL's fewest. The Ravens have allowed zero sacks in 12 games since 2014, a mark that ties (NYG & Oak.) for the NFL's most.

NFL'S FEWEST SACKS ALLOWED / SINCE 2014

Rk.	Team	Sacks
1.	Baltimore Ravens	76
2.	New York Giants	79
	Oakland Raiders	79

ZERO SACKS ALLOWED / GAMES / SINCE 2014

Baltimore Ravens	12
New York Giants	12
Oakland Raiders	12
Cincinnati, Pittsburgh	11



2016 Net Passing Yards
(Second in Team History)



2016 Flacco Passing Yards
(Career High & Team Record)



50+ Yard Receptions
NFL High by Mike Wallace in 2016



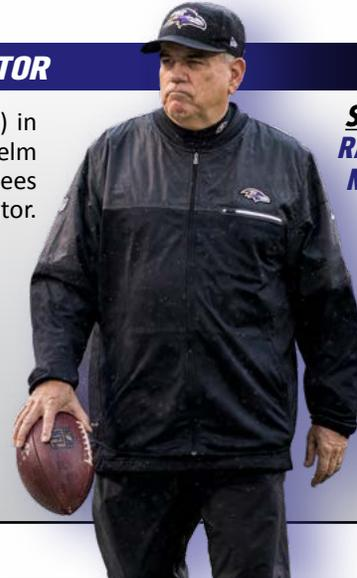
50+ Yard Receptions
by the Ravens in 2016
(tied, Atl., for fifth in NFL)

DEAN PEES & DEFENSIVE NOTES

PEES A PREMIER DEFENSIVE COORDINATOR

Defensive coordinator **Dean Pees** led the Ravens' seventh-ranked defense (322.1 ypg) in 2016, marking the sixth time a defense has finished in the NFL's Top 10 with Pees at the helm (despite only nine years of D.C. experience). Dating back to 1990 (the past 27 seasons), Pees ranks first (tied, Jim Bates) in percentage of Top 10 finishes (.667) as a defensive coordinator.

SEASONS
RAVENS: 8TH
NFL: 14TH



PERCENTAGE OF TOP 10 FINISHES AS A DEFENSIVE COORDINATOR / SINCE 1990 (Minimum Six Years of Coordinator Experience)

Rk.	Defensive Coordinator (Teams)	Pct. of Top 10 Finishes
1.	Dean Pees (NE/Bal.)	.667 (6 of 9)
	Jim Bates (Atl./Mia./GB/Den./TB)	.667 (6 of 9)
3.	Monte Kiffin (Min./NO/TB/Dal.)	.647 (11 of 17)
4.	Dave Campo (Dal./Cle.)	.571 (4 of 7)
	Marvin Lewis (Bal./Was.)	.571 (4 of 7)
	Tim Lewis (Pit./NYG)	.571 (4 of 7)

DEFENSIVE QUICK HITS

- ✓ *The Ravens are one of three teams (Denver & Seattle) to finish in the Top 10 on defense in each of the past three seasons.*
- ✓ *Ranking seventh overall (322.1 ypg) in 2016, it marked the 12th time in the past 14 seasons that Baltimore boasted a Top 10 unit.*
- ✓ *In 2016, Baltimore extended its NFL record to 21-consecutive seasons of not permitting over 4.0 yards per carry (3.7 average).*

RAVENS 2016 DEFENSE

RAVENS TOP DEFENSIVE RANKINGS / 2016 SEASON

Category	Stat	Rank
Interceptions	18	1t
Third-Down Percentage	35.0	2
Third-&-1 Conversions Pct.	45.8	3
First Downs Per Game Avg.	18.4	3t
Turnovers Forced	28	4t
Rushing Defense (YPG)	89.4	5
Rushing Avg. Per Carry	3.7	5
Rushing Touchdowns	10	5t
Total Defense (YPG)	322.1	7
Points Per Game	20.1	9

ALL-TIME RAVENS 'D' COORDINATORS

Dean Pees is another standout in a long line of great Ravens defensive coordinators, four of whom have gone on to become NFL head coaches: Marvin Lewis (1996-2001), Mike Nolan (2002-04), Rex Ryan (2005-08) and Chuck Pagano (2011).

RAVENS ALL-TIME DEFENSIVE COORDINATORS

Dean Pees (2012-16)*	Rex Ryan (2005-08)
Chuck Pagano (2011)	Mike Nolan (2002-04)
Greg Mattison (2009-10)	Marvin Lewis (1996-2001)*

* Super Bowl-winning "D" Coordinator

GET 'EM OUT

Since **Dean Pees** was named "D" coordinator in 2012, Baltimore has forced the NFL's third-most three-&-outs (239). In 2016, the Ravens' 43 three-and-outs tied for ninth most in the NFL.

DEFENSIVE THREE-AND-OUTS / SINCE 2012

Rk.	Team	3-&-Out Drives
1.	Denver Broncos	266
2.	Houston Texans	248
3.	Baltimore Ravens	239

RAVENS "D" UNDER HARBAUGH

Dean Pees leads a defensive unit that, during the **John Harbaugh** Era (2008-16), has allowed the NFL's second-fewest points (19.2) per game, third-fewest yards (316.9) per game and the second-fewest overall touchdowns (290).

POINTS PER GAME ALLOWED (Since 2008)

1. Pittsburgh	18.8
2. Baltimore	19.2
3. New England	19.4

TOUCHDOWNS ALLOWED (Since 2008)

1. Pittsburgh	288
2. Baltimore	290
3. Seattle	301

TOTAL NET YARDS ALLOWED (Since 2008)

1. Pittsburgh	307.1
2. NY Jets	314.6
3. Baltimore	316.9

OPPONENT PASSER RATING (Since 2008)

1. Baltimore	80.0
2. Green Bay	80.1
3. Cincinnati	80.2

RUSHING YARDS ALLOWED (Since 2008)

1. Pittsburgh	92.3
2. Baltimore	96.8
3. NY Jets	99.2

THIRD-DOWN DEFENSE (Since 2008)

1. Houston	35.7
2. Baltimore	36.1
3. Arizona	36.5

"Dean has a wealth of knowledge in understanding an offense and knows how to defend it. He is a terrific communicator and is always willing to accept feedback from players. He is a great talent evaluator and will put his players in the best position to succeed." – GM Ozzie Newsome



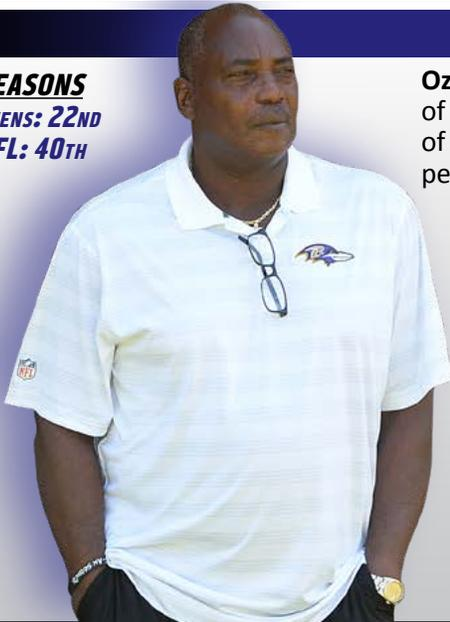
OZZIE NEWSOME / PERSONNEL NOTES

THE WIZARDRY OF OZ

SEASONS

RAVENS: 22ND

NFL: 40TH



Ozzie Newsome's legacy is unlike any the game has seen. Known throughout all of sports as a premier leader, Newsome is a Hall of Fame player, the architect of Baltimore's 2000 and 2012 Super Bowl championship teams and an elite personnel evaluator who became the NFL's first African American GM.

OZZIE NEWSOME CAREER SNAPSHOT

- NFL's first African American General Manager (promoted in 2002)
- Architect of Ravens 2000 & 2012 Super Bowl Championship Teams
- NFL Executive of the Year (2000)
- Pro Football Hall of Fame (class of 1999)
- State of Alabama Hall of Fame (class of 1995)
- National Football Foundation College Hall of Fame and NCAA Hall of Fame (class of 1994)
- 13-Year NFL Tight End with Cleveland Browns (1978-90)
- Three-Time Pro Bowler (1981, 1984-85)
- Four-Time Cleveland Touchdown Club Offensive Player of the Year
- Current Member of Two Major NFL Policy-Making Groups: Competition Committee and Player Care Foundation Board

FIRST-ROUND FINDS

Led by Ozzie Newsome, the Ravens have selected 22 players in the NFL Draft's first round. These picks have earned 58 combined Pro Bowls, many All-Rookie honors, multiple Defensive Player of the Year Awards and two Super Bowl MVP honors.

RAVENS ALL-TIME FIRST-ROUND DRAFT PICKS

Year	Name	Pick	Pro Bowls
1996	T Jonathan Ogden*	4	11
1996	LB Ray Lewis* ++ ~	26	13
1997	LB Peter Boulware*	4	4
1998	CB Duane Starks*	10	
1999	CB Chris McAlister*	10	3
2000	RB Jamal Lewis*=	5	1
2000	WR Travis Taylor	10	
2001	TE Todd Heap*	31	2
2002	S Ed Reed* +	24	9
2003	OLB Terrell Suggs* +	10	6
2003	QB Kyle Boller	19	
2005	WR Mark Clayton*	22	
2006	DT Haloti Ngata*	12	5
2007	G Ben Grubbs*	29	2
2008	QB Joe Flacco^ ~	18	
2009	T Michael Oher*	23	
2011	CB Jimmy Smith	27	
2013	S Matt Elam	32	
2014	LB C.J. Mosley*	17	2
2015	WR Breshad Perriman	26	
2016	T Ronnie Stanley	6	
2017	CB Marlon Humphrey	16	

* All-Rookie Team ^ Rookie of the Year (*NFL.com* Fan Vote)
 ~ Super Bowl MVP + Defensive Player of the Year Awards
 = Offensive Player of the Year Award

HOMEGROWN PRO BOWLERS

Year Drafted (Rd.)	Name	Pro Bowls
1996 (1st)	LB Ray Lewis	13
1996 (1st)	T Jonathan Ogden	11
2002 (1st)	S Ed Reed	9
2003 (1st)	OLB Terrell Suggs	6
2007 (3rd)	G Marshal Yanda	6
2006 (1st)	DT Haloti Ngata	5
1997 (1st)	OLB Peter Boulware	4
1999 (1st)	CB Chris McAlister	3
2008 (2nd)	RB Ray Rice	3
2015 (RFA)	LS Morgan Cox #	2
2001 (1st)	TE Todd Heap	2
1996 (5th)	WR/RS Jermaine Lewis	2
2007 (4th)	FB Le'Ron McClain	2
2014 (1st)	LB C.J. Mosley	2
2000 (6th)	OLB Adalius Thomas	2
2012 (RFA)	K Justin Tucker #	2
2007 (1st)	G Ben Grubbs	1
2013 (4th)	FB Kyle Juszczyk	1
2006 (6th)	P Sam Koch	1
2000 (1st)	RB Jamal Lewis	1
2002 (RFA)	LB Bart Scott #	1

Undrafted rookie free agent **Bold** indicates 2016 Pro Bowler



21
HOMEGROWN
RAVENS PRO BOWL
PLAYERS



18
RAVENS
DRAFT PICKS
To Earn Pro Bowls



3
RAVENS
ROOKIE FREE AGENTS
To Earn Pro Bowls

"Really, Ozzie is an ambassador for the NFL, period. I think about three 'C's' when I think about Ozzie: classy, consistency and championships. That's what I think about. We're all chasing Ozzie Newsome, man. He doesn't talk about it, but go in his office, he's got skins on the wall. He doesn't have to talk about it. His resume says it all for him." – Jerry Reese, Giants GM



OZZIE NEWSOME / PERSONNEL NOTES

AN ELITE CLUB

The Baltimore Ravens have won two Super Bowl titles during their 21-year history, capturing the Lombardi Trophy in 2000 and 2012. Baltimore is just one of four NFL franchises to win multiple World Championships since 2000.



MOST SUPER BOWL CHAMPIONSHIPS (Since 2000 Season)

Titles	Team	Seasons
5	New England Patriots	2001, '03-04, '14, '16
2	Baltimore Ravens	2000, '12
2	New York Giants	2007, '11
2	Pittsburgh Steelers	2005, '08

CONSISTENT CONTENDERS

The Baltimore Ravens have earned 10 playoff berths in their history (2014, 2012, 2011, 2010, 2009, 2008, 2006, 2003, 2001, 2000). Baltimore's 10 berths from 2000-16 rank fourth in the AFC and tie (Philadelphia) for sixth overall in the NFL.

MOST NFL PLAYOFF BERTHS (2000-16 / Past 17 Full Seasons)

AFC	NFC
14 - New England	13 - Green Bay
13 - Indianapolis	11 - Seattle
11 - Pittsburgh	10 - Philadelphia
10 - Baltimore	8 - NY Giants

PLAYOFFS SINCE 2008

Baltimore is one of seven teams to earn a playoff berth six of the past nine seasons. In each of those respective playoff years, the Ravens won at least one playoff games.

MOST NFL PLAYOFF BERTHS/ 2008-16 / PAST NINE SEASONS

Berths	Team	Seasons
8	Green Bay Packers	2009-16
8	New England Patriots	2009-16
6	Baltimore Ravens	2008-12, 2014
6	Cincinnati Bengals	2009, 2011-15
6	Indianapolis Colts	2008-10, 2012-14
6	Pittsburgh Steelers	2008, 2010-11, 2014-16
6	Seattle Seahawks	2010, 2012-16

RAVENS "20/20" CLUB

The Ravens' "20/20 Club" includes members of the team's personnel staff who started with the Ravens as young assistants and grew into evaluators with more input. The term "20/20" refers to hiring 20-year-olds for \$20,000. But according to **Ozzie Newsome**: "The guys actually started when they were a little older than 20 and for more than \$20,000, but that's what we call them."

RAVENS "20/20 CLUB" GRADUATES / CURRENT SCOUTS

Name	Joined Ravens	Current Title
George Kokinis (Cle.)	1991	Senior Personnel Assistant
Eric DeCosta	1996	Assistant General Manager
Joe Hortiz	1998	Director of College Scouting
Chad Alexander	1999	Asst. Dir. of Pro Personnel
Mark Azevedo	2005	Northeast Area Scout
David Blackburn	2007	West Area Scout
Andrew Raphael	2013	Southeast Area Scout
Brandon Berning	2015	Midwest/SW Area Scout

UNDRAFTED GEMS

Undrafted rookie free agents **LB Bam Bradley**, **CB Jaylen Hill**, **FB/DL Patrick Ricard** made the Ravens' 2017 Week 1 roster. Their statuses marked the 14th-straight season a RFA has made Baltimore's roster, tying for the NFL's second-longest active streak.

CONSECUTIVE SEASONS W/ ROOKIE FA ON WEEK 1 ROSTER (Current NFL Streaks)

Rk.	Team	Seasons
1.	Indianapolis Colts	18
2.	Baltimore Ravens	14
	Denver, New England	14

ROOKIE FREE AGENTS

The Ravens have a history of unearthing rookie free agent gems. On their 2017 Week 1 roster, Baltimore has 14 players who entered the NFL as RFAs. Of those, eight were originally signed by the Ravens.

ORIGINAL RAVENS ROOKIE FA SIGNINGS / 2017 ROSTER

2010: LS Morgan Cox	2016: DT Michael Pierce
2012: K Justin Tucker	2017: LB Bam Bradley
2014: T James Hurst	2017: CB Jaylen Hill
2016: LB Patrick Onwuasor	2017: FB/DL Patrick Ricard

RAVENS SUCCESS ACROSS THE DRAFT BOARD

- 1st** → Jonathan Ogden ('96), Ray Lewis ('96), Peter Boulware ('97), Chris McAlister ('99), Jamal Lewis ('00), Todd Heap ('01), Ed Reed ('02), Terrell Suggs ('03), Haloti Ngata ('06), Joe Flacco ('08), Jimmy Smith ('11), C.J. Mosley ('14), Ronnie Stanley ('16)
- 2nd** → Jamie Sharper ('97), Ray Rice ('08), Torrey Smith ('11), Courtney Upshaw ('12), Kelechi Osemele ('12), Timmy Jernigan ('14)
- 3rd** → Casey Rabach ('01), Marshal Yanda ('07), Lardarius Webb ('09), Brandon Williams ('13), Crockett Gillmore ('14)
- 4th** → Edwin Mulitalo ('99), Jarret Johnson ('03), Le'Ron McClain ('07), Dennis Pitta ('10), Kyle Juszczyk ('13), Alex Lewis ('16), Tavon Young ('16)
- 5th** → Jermaine Lewis ('96), Dawan Landry ('06), Arthur Jones ('10), Pernell McPhee ('11), Rick Wagner ('13), John Urschel ('14)
- 6th** → Adalius Thomas ('00), Chester Taylor ('02), Sam Koch ('06), Haruki Nakamura ('08), Tyrod Taylor ('11)
- 7th** → DeAngelo Tyson ('12), Michael Campanaro ('14)
- RFA** → Mike Flynn ('97), Priest Holmes ('97), Will Demps ('02), Bart Scott ('02), Ma'ake Kemoeatu ('02), Jameel McClain ('08), Dannell Ellerbe ('09), Morgan Cox ('10), Justin Tucker ('12), Zach Orr ('14), Michael Pierce ('16)



IRONMEN & TURNOVER NOTES

NFL IRONMEN

Among active NFL players, Ravens **P Sam Koch** (176) & **CB Brandon Carr** (144) each rank third at their respective positions for current streaks of most consecutive games played.

CONSECUTIVE GAMES PLAYED / CURRENT NFL STREAKS

PUNTERS

1. Shane Lechler (Hou.) . . . 238
2. Donnie Jones (Phi.) . . . 192
- 3. Sam Koch (Bal.) 176**
4. Brett Kern (Ten.) 144
5. Jon Ryan (Sea.) 143

CORNERBACKS

1. William Gay (Pit.) 160
2. Corey Graham (Phi.) . . . 157
- 3. Brandon Carr (Bal.) . . . 144**
4. Patrick Peterson (Ari.) . . . 96
5. Justin Bethel (Ari.) 80

CARR IS THE IRON HORSE

New Ravens **CB Brandon Carr's** 144-consecutive starts rank as the NFL's longest streak among cornerbacks, and it stands sixth overall among all NFL positions players.

NFL CONSECUTIVE GAMES STARTED / CURRENT STREAKS

Rk.	Player	Games
1.	Eli Manning (NYG)	199
2.	Philip Rivers (LAC)	176
3.	Jason Witten (Dal.)	163
4.	Joe Thomas (Cle.)	160
5.	Donald Penn (Oak.)	156
6.	Brandon Carr (Bal.)	144*
7.	Andy Levitre (Atl.)	128

* longest streak among NFL CBs

RAVENS IRONMEN

RAVENS CONSECUTIVE GAMES PLAYED / CURRENT STREAKS

Rk.	Player	Games
1.	Sam Koch	176
2.	Justin Tucker	80
3.	Anthony Levine Sr.	64

RAVENS CONSECUTIVE GAMES PLAYED / ALL-TIME STREAKS

Rk.	Player	Games	Years
1.	Sam Koch	176	2006-present
2.	Jarret Johnson	129	2003-11
3.	Joe Flacco	122	2008-2015
4.	Peter Boulware	111	1997-2003
5.	Matt Stover	110	2002-08

BALTIMORE RAVENS MOST ALL-TIME GAMES PLAYED

Rk.	Player	Games	Years
1.	Ray Lewis	228	1996-2012
2.	Matt Stover	207	1996-2008
3.	Terrell Suggs	197	2003-present
4.	Jonathan Ogden	177	1996-2007
5.	Sam Koch	176	2006-present
6.	Ed Reed	160	2002-12
7.	Marshal Yanda	144	2007-present
8.	Jarret Johnson	143	2003-11
9.	Joe Flacco	138	2008-present
10.	Chris McAlister	135	1999-2008
	Haloti Ngata	135	2006-14
12.	Kelly Gregg	134	2001-10
13.	Mike Flynn	133	1998-2007
	Todd Heap	133	2001-10

TURNOVER MARGIN SINCE 2008

Rk.	Team	Turnover Diff.	Take-Aways	Give-Aways
1.	New England	+117	261	144
2.	Green Bay	+96	257	161
3.	Carolina	+38	260	222
4.	Atlanta	+37	231	194
	San Francisco	+37	227	190
6.	Seattle	+35	232	197
7.	Kansas City	+34	231	197
8.	Baltimore*	+29	232	203

* Ravens were +5 in 2016, tied (Dal. & Pit.) for ninth in NFL.

ZERO TURNOVER GAMES

During the **John Harbaugh** Era (since 2008), the Ravens have produced 38 games without turning the ball over, a mark that ties (Carolina) for seventh best in the NFL. Baltimore's record is 31-7 in those contests.

ZERO-TURNOVER GAMES / SINCE 2008

Rk.	Team	Zero-Turnover Games
1.	New England Patriots	59
2.	Green Bay Packers	52
3.	Kansas City Chiefs	46
	San Francisco 49ers	46
5.	Seattle Seahawks	40
6.	Indianapolis Colts	39
7.	Baltimore & Carolina	38

TURNOVER TABLE SINCE 2000

Year	TA/TO	Plus/Minus	Record
2016	28/23	+5	8-8
2015	14/28	-14	5-11
2014	22/20	+2	10-6
2013	24/29	-5	8-8
2012	25/16	+9	10-6
2011	26/24	+2	12-4
2010	27/20	+7	12-4
2009	32/22	+10	9-7
2008	34/21	+13	11-5
2007	23/40	-17	5-11
2006	40/23	+17	13-3
2005	26/36	-10	6-10
2004	34/23	+11	9-7
2003	41/38	+3	10-6
2002	31/32	-1	7-9
2001	28/36	-8	10-6
2000	49/26	+23	12-4
Total	504/457	+47	157-115

RAVENS ARE...

Since 2000, here are the Ravens' records in a game:

- When turnover ratio is +2 or better 69-5
- When turnover ratio is +1 or better 100-15
- When turnover ratio is even 29-21
- When turnover ratio is negative 27-77

69-5

Since 2000, the Ravens own a 69-5 record when posting at least a +2 turnover margin in a game, with the only losses coming in 2010 (23-20 OT at NE), 2012 (24-23 at Phi.), 2014 (34-33 vs. SD) and twice in 2016 (27-23 at NYG & 30-23 at NE).



THAT M&T MAGIC



AT HOME UNDER HARBAUGH

Under **John Harbaugh** (since 2008) the Ravens own the NFL's third-best home winning percentage (.750), going 54-18 at M&T Bank Stadium.

NFL'S BEST REGULAR SEASON HOME RECORDS (John Harbaugh Era / Since 2008)

Rk.	Team	Record	Pct.
1.	New England Patriots	62-10	.861
2.	Green Bay Packers	55-16-1	.771
3.	Baltimore Ravens	54-18	.750
4.	Pittsburgh Steelers	52-20	.722
5.	Seattle Seahawks	49-23	.681

RAVENS DOMINATE AT HOME

Simply put, the Ravens have been dominant at home since the day they arrived in Baltimore. Below are the Ravens' respective home records and corresponding NFL rankings during several periods.

RAVENS HOME RECORDS / NFL RANKINGS

Time Period (Milestone)	Record	NFL Rank
Since 2010 (Past Seven Seasons)	42-14	4
Since 2008 (John Harbaugh's Arrival)	54-18	3
Since 2000 (First Super Bowl Season)	100-36	2
Since 1998 (M&T Bank Stadium Opened)	108-44	3
Since 1996 (Team's Inception)	115-52-1	5

AT HOME, RAVENS ARE...

- Under **John Harbaugh**, the Ravens are 14-2 in September home games. The Ravens have won 17 of their past 19 home games in the month of September.
- Under Harbaugh, the Ravens are 17-3 in November home games, producing the NFL's best record. The Ravens have won 15 of their past 17 home games during the month and went 3-0 in 2016.
- The Ravens are 14-7 at home in the month of December under Harbaugh and 34-15 in such games during their history.
- Under coach Harbaugh, the Ravens are 20-7 in home games played against AFC North foes.
- Baltimore has won 15 of its last 19 home games vs. AFC North foes.
- Baltimore has won 18 of its last 21 home games vs. NFC teams.
- The Ravens are 12-3 at home all time against teams from the *West Coast* (Oak. – 5-1, SD – 3-1, SF – 2-0 and Sea. – 2-1).
- In the Ravens' history, Baltimore has hosted 17 games when the temperature was below 40 degrees. Impressively, the Ravens are 15-2 in these contests, winning 15 of the past 16.

TOP "D" AT HOME

Baltimore has permitted an NFL-best 16.4 ppg at home during the **John Harbaugh** Era. Under "Harbs," the Ravens are 27-0 at home when allowing 10 points or fewer. In 17 of those games, the Ravens gave up no more than 7 points.

FEWEST POINTS/GAME ALLOWED AT HOME (Since 2008)

Rk.	Team	PPG
1.	Baltimore	16.4
2.	Seattle	17.4
3.	Pittsburgh	17.8

RAVENS DEFENSE AT HOME (SINCE 2008)



16.4
Points Per Game Allowed
(NFL's Fewest)



74.4
Opponent Passer Rating
(NFL's Best)



296.2
Yards Per Game Allowed
(NFL's Second Fewest)

M&T BANK STADIUM FAST FACTS

✓ *Dating back to 2008, the Ravens have outscored opponents 1,774 to 1,118 at home. In their 54 wins during this span, the margin of victory has been a strong 13.6 points per game.*

✓ *In 2016, the Ravens boasted the NFL's No. 1 defense in both points (14.8) and yards allowed (260.3) at home; Baltimore posted a 6-2 record.*

QUITE THE HOME HISTORY

The Ravens' "D" has been stout at home for many seasons. Since 2003, Baltimore ranks first in fewest points allowed per game (16.3) among home teams. The Ravens have also registered the top mark in terms of fewest yards allowed per game (290.6).

BEST NFL DEFENSES AT HOME / SINCE 2003

TOTAL DEFENSE (Fewest Yards Allowed)	POINTS PER GAME (Fewest Allowed)
1. Baltimore 290.6	1. Baltimore 16.3
2. Pittsburgh 295.7	2. New England 16.8
3. NY Jets 303.6	3. Seattle 17.3
INTERCEPTIONS (Most in NFL)	SACKS (Most in NFL)
1. Green Bay 141	1. Minnesota 304
Cincinnati 141	2. Baltimore 301
3. Baltimore 139	3. NY Giants 297
New England 139	4. LA Rams 288



ALL-TIME RESULTS / TRENDS

RAVENS ALL-TIME RECORDS

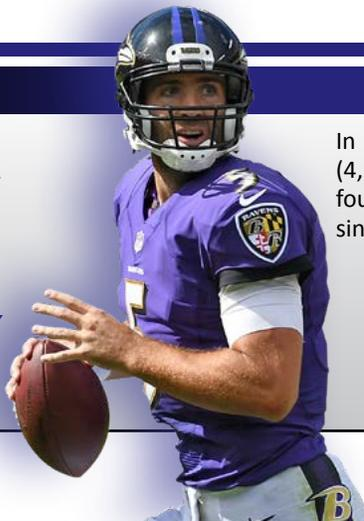
	<u>Overall Record</u>	<u>Home</u>	<u>Away</u>
Overall	181-154-1	115-52-1	66-102
In M&T Bank Stadium (since 1998)	108-44	108-44	n/a
Coached by Ted Marchibroda	16-31-1	11-12-1	5-19
Coached by Brian Billick	80-64	50-22	30-42
Coached by John Harbaugh	85-59	54-18	31-41
vs. AFC Teams	140-120	89-47	51-73
vs. AFC North	52-38	32-13	20-25
vs. AFC Central (1996-2001)	26-28	13-14	13-14
vs. AFC East	21-21	15-5	6-16
vs. AFC South	15-15	10-5	5-10
vs. AFC West	22-18	15-7	7-11
vs. NFC Teams	46-35-1	31-8-1	15-27
vs. NFC North	6-6	5-1	1-5
vs. NFC Central (1996-2001)	3-5	3-1	0-4
vs. NFC East	13-9-1	8-2-1	5-7
vs. NFC South	10-6	5-3	5-3
vs. NFC West	14-9	10-1	4-8
On Monday Night Football - ABC/ESPN	11-11	4-2	7-9
On NBC/ESPN - Sunday Night or Thursday Night	15-13	11-5	4-8
On NFL Network	6-2	4-0	2-2
In Overtime	12-10-1	7-3-1	5-7
Ravens Shutout Wins	10-0	5-0	5-0
In Season Openers	10-11	7-4	3-7
Indoors	6-14	n/a	6-14
Note: Baltimore has played in Houston's Reliant/NRG Stadium five times (3-2), Indy's Lucas Oil Stadium twice (0-2) and Dallas' Texas Stadium once (1-0). Three of those games at Reliant Stadium (12/13/10, 10/21/12 & 12/21/14) came when the roof was closed, meaning those games were "indoors," while the other games listed are considered "outdoors" due to open roofs.			
In August	0-1	0-1	0-0
In September	43-28	28-7	15-21
In October	33-46	18-17	15-29
In November	53-37-1	32-12-1	21-25
In December	47-38	34-15	13-23
In January	5-4	3-0	2-4

RAVENS RESULTS WHEN...

<u>Team</u>	<u>Since 2000</u>	<u>Since 2008</u>	<u>2016</u>
Record	157-115	85-59	8-8
vs. AFC North (since 2002)	52-38	34-20	4-2
vs. AFC	118-87	64-44	7-5
vs. NFC	39-28	21-15	1-3
Home	100-36	54-18	6-2
Away	57-79	31-41	2-6
On grass	68-59	30-23	8-3
Artificial turf	89-56	55-36	0-5
Outdoors	152-104	79-52	8-7
Indoors	5-11	4-6	0-1
September	35-21	20-10	3-0
October	30-35	14-19	0-4
November	48-25	28-11	3-1
December	39-31	20-17	2-2
January	5-3	3-2	0-1
Leading at halftime	121-23	66-17	7-3
Trailing at halftime	27-79	14-37	1-4
Tied at halftime	9-13	5-5	0-1
Tied after 3 quarters	3-6	1-2	0-0
Leading After 3 quarters	132-16	74-14	7-1
Trailing after 3 quarters	23-92	10-46	1-7
Decided by 7 points or less	68-63	37-39	6-5
Decided by 3 points or less	39-35	23-21	2-1
When scoring first	107-34	62-19	7-4
When not scoring first	50-81	23-40	1-4
Positive or even turnover ratio	130-37	66-25	6-6
Negative turnover ratio	27-78	19-34	2-2
Winning penalty ratio	70-45	39-19	3-1
Losing penalty ratio	75-60	38-32	4-6
Overtime	9-8	6-5	0-0
When returning a KOR for a TD	5-2	5-1	0-0
When returning a PR for a TD	8-2	4-0	0-0

<u>Offense</u>	<u>Since 2000</u>	<u>Since 2008</u>	<u>2016</u>
Scoring 20 or more points	119-39	68-24	5-4
Scoring 30 or more points	52-6	32-4	1-0
Having 20 or more first downs	69-43	47-24	3-4
Totaling 350 or more net yards	71-37	46-22	3-4
At least 35 minutes time of poss.	39-7	19-5	1-1
Rushing for 150 or more yards	51-13	26-5	1-0
When not throwing an INT	86-19	48-12	1-4
With a 100-yard rusher	51-20	23-7	0-1
Without a 100-yard rusher	106-95	62-52	8-7
With a 100-yard receiver	35-22	22-15	2-2
Without a 100-yard receiver	122-93	63-44	6-6
With a 300-yard passer	21-18	18-13	2-2
Without a 300-yard passer	136-97	67-46	6-6
<u>Defense</u>	<u>Since 2000</u>	<u>Since 2008</u>	<u>2016</u>
When scoring a defensive TD	38-7	16-5	0-1
When returning an INT for a TD	31-3	13-2	0-0
When returning a fumble for a TD	7-4	3-3	0-1
Recording 3 or more sacks	84-34	38-20	4-1
Holding opp. under 250 net yards	45-6	29-6	3-0
Holding opp. under 21 points	124-35	68-14	7-1
Holding opp. under 15 points	99-15	51-6	5-0
Allowing a 100-yard rusher	17-24	10-13	2-3
Not allowing a 100-yard rusher	139-92	75-46	6-5
Allowing a 100-yard receiver	32-38	15-22	2-2
Not allowing a 100-yard receiver	126-76	70-37	6-6
Allowing a 300-yard passer	22-24	14-16	0-3
Not allowing a 300-yard passer	134-91	71-43	8-5

JOE FLACCO NOTES



THE FRANCHISE QUARTERBACK

5 FLACCO

10TH SEASON

SUPER BOWL XLVII MVP

6-6, 245

QUARTERBACK

In 2016, QB Joe Flacco set a Ravens' single-season franchise record for passing yards (4,317), which also ranked as the NFL's seventh most (second in the AFC). Flacco now owns four of the Top 5 passing yards campaigns in team history. In 2016, he also set Baltimore's single-season completions record (436), breaking his previous record (362 in 2013).

RAVENS CAREER PASSING LEADERS

Rk.	Player	G	Att	Cmp	Pct	Yards	TD	INT	Rate
1.	Joe Flacco	138	4,742	2,915	61.5	32,639	182	117	84.5
2.	Kyle Boller	53	1,311	746	56.9	7,846	45	44	71.9
3.	V. Testaverde	29	1,019	596	58.5	7,148	51	34	82.8

PLAYOFF PERFECTION

Super Bowl XLVII MVP QB Joe Flacco was masterful during the Ravens' 2012 playoff run, completing 73 of 126 passes for 1,140 yards, 11 TDs and 0 INTs to produce a 117.2 passer rating. Flacco joined Hall of Fame QB Joe Montana (1989) as the only players to produce 11 TDs and 0 INTs during an NFL postseason.

JOE FLACCO STATISTICS / 2012 PLAYOFFS

Game (Opp./Rd.)	Cmp-Att	Pct.	Yards	TDs	INTs	Rate
1/06/13 vs. Ind. (WC)	12-23	52.2	282	2	0	125.6
1/12/13 at Den. (Div.)	18-34	52.9	331	3	0	116.2
1/20/13 at NE (AFC)	21-36	58.3	240	3	0	106.3
2/03/13 at SF (SB)	22-33	66.6	287	3	0	124.2
Totals (Record: 4-0)	73-126	57.9	1,140	11	0	117.2

FLACCO POSTSEASON QUICK HITS

- ✓ Flacco, Joe Montana (1989) and Kurt Warner (2008) are the only QBs in NFL history to throw 11 TDs in a single postseason. Neither Flacco nor Montana threw an INT.
- ✓ In the Ravens' last 10 playoff games (since the 2010 season), Flacco is 196-of-327 for 2,563 yards, 24 TDs and 4 INTs (104.1 rating). He has led the Ravens to a 7-3 record in these contests.
- ✓ In Baltimore's last six playoff games (5-1 record), Flacco has thrown 17 TDs and 2 INTs. Completing 119 of 200 passes for 1,691 yards, he owns a magnificent 111.1 QB rating.
- ✓ Flacco has thrown at least 2 TDs in eight-straight playoff games, marking the longest streak in NFL postseason history.

QUARTERBACK WINS

MOST TOTAL WINS BY QBs (Includes Playoffs / Since 2008)

Rk.	Player	Record
1.	Tom Brady	108-34
2.	Aaron Rodgers	99-52
3.	Joe Flacco	93-59
4.	Ben Roethlisberger	92-49
5.	Drew Brees	89-61

MOST REGULAR SEASON WINS BY QBs (First SEVEN Seasons / NFL History)

Rk.	Player	Wins
1.	Joe Flacco (2008-14)	72
2.	Tom Brady (2000-06)	70
3.	Ben Roethlisberger (2004-10)	69

MOST REGULAR SEASON WINS BY QBs (First EIGHT Seasons / NFL History)

Rk.	Player	Wins
1.	Tom Brady (2000-07)	86
2.	Ben Roethlisberger (2004-11)	80
3.	Peyton Manning (1998-2005)	80
4.	Jim Kelly (1986-93)	76
5.	Joe Flacco (2008-15)	75

MOST REGULAR SEASON WINS BY QBs (First NINE Seasons / NFL History)

Rk.	Player	Wins
1.	Peyton Manning (1998-2006)	92
2.	Tom Brady (2000-08)	87
	Ben Roethlisberger (2004-12)	87
4.	Matt Ryan (2008-16)	85
5.	Joe Flacco (2008-16)	83
	Jim Kelly (1986-94)	83

QB PLAYOFF VICTORIES

PLAYOFF WINS (Active QBs / Since 2008)

1.	Tom Brady	11
2.	Joe Flacco	10
3.	Aaron Rodgers	9
4.	Ben Roethlisberger	8
	Russell Wilson	8

ROAD PLAYOFF WINS (By QBs / NFL History)

1.	Joe Flacco	7
2.	E. Manning, A. Rodgers	5
	B. Roethlisberger	5
5.	L. Dawson, J. Delhomme	4
	M. Sanchez, R. Staubach	4

93

Total Wins
Third Most
by a QB Since 2008

83

Reg. Season Wins
Fifth Most (tied)
by a QB in First
Nine Seasons

10

Playoff Wins
Second Most
by a QB Since 2008



JOE FLACCO NOTES

JOE'S RAVENS PASSING RECORDS

300-YARD PASSING GAMES (Ravens Single Seasons)

Rk.	Player (Year)	Games
1.	Joe Flacco (2015)	5
	Joe Flacco (2014)	5
	Joe Flacco (2012)	5
	Vinny Testaverde (1996)	5
4.	Joe Flacco (2016, 2011)	4

300-YARD PASSING GAMES (Ravens Career History)

Rk.	Player (Year)	Games
1.	Joe Flacco (2008-16)	30
2.	V. Testaverde (1996-97)	8
3.	Steve McNair (2006-07)	2
	Jeff Blake (2002)	2
	Eric Zeier (1996-97)	2

MOST PASSES WITHOUT AN INT (Ravens History)

Rk.	Player (Year)	Passes
1.	Joe Flacco (2016)	176
2.	Eric Zeier (1997-98)	175
3.	Steve McNair (2006)	162
4.	Joe Flacco (2010)	137
5.	Joe Flacco (2014, 2012)	126

MORE RAVENS RECORDS

RAVENS SINGLE-GAME PASSING YARDS

Yards	Player	(Opp./Date)
429	Vinny Testaverde	vs. STL, 10/27/96
389	Joe Flacco	at STL, 9/25/11
385	Joe Flacco	at Min., 10/18/09
384	Joe Flacco	at Oak., 9/20/15
382	Joe Flacco	vs. NE, 9/23/12

RAVENS SINGLE-SEASON PASSING YARDS

Rk.	Player (Year)	Cmp-Att	Pct.	Yards	TD	INT	Rate
1.	Joe Flacco ('16)	436-672	64.9	4,317	20	15	83.5
2.	V. Testaverde ('96)	325-549	59.2	4,177	33	19	88.7
3.	Joe Flacco ('14)	344-554	62.0	3,986	27	12	91.0
4.	Joe Flacco ('13)	362-614	59.0	3,912	19	22	73.1
5.	Joe Flacco ('12)	317-531	59.7	3,817	22	10	87.7

QUARTERBACK IRONMAN

Prior to his knee injury in 2015, QB Joe Flacco made 122-straight regular season starts, the fifth-longest streak in NFL history.

MOST CONSECUTIVE STARTS / QUARTERBACKS / NFL HISTORY

Rk.	Player (Years)	Games
1.	Brett Favre (1992-2010)	297
2.	Peyton Manning (1998-2011)	208
3.	Eli Manning (2004-present)	199
4.	Philip Rivers (2006-present)	176
5.	Joe Flacco (2008-15)	122
6.	Ron Jaworski (1977-84)	116

RAVENS RECORD & FLACCO...

With 300 passing yards	18-12	vs. AFC North	32-19
With 3-or-more TD passes	13-3	vs. AFC	62-41
When not throwing an INT	48-13	vs. NFC	21-14
With at least 4 comps. 25+ yards	9-4	In September	20-10
With at least a 100 QB rating	37-6	In October	14-19
With at least a 110 QB rating	22-3	In November	27-11
When not sacked	15-6	In December/January	22-15
Playing in < 40 degree weather	10-6	In season's final four games	20-12

4,317 2016 Passing Yards
Seventh in NFL
Second in AFC

18,823 Passing Yards
Since 2012
10th in NFL

GAME-WINNING DRIVES: 26 (24 REGULAR SEASON & 2 PLAYOFFS)

GAME-WINNING DRIVES IN FOURTH QUARTER OR OVERTIME (26 TOTAL)

Date/Opp.	Drive Length	Scoring Play	Time Left	Score
11/02/08 at Cle.	5 plays, 59 yards in 1:54	Stover 22-yard field goal	5:36	30-27
01/10/09 at Ten. (Div.)	9 plays, 51 yards in 3:30	Stover 43-yard field goal	0:53	13-10
09/13/09 vs. KC	8 plays, 74 yards in 3:15	Clayton 31-yard pass from Flacco	2:06	38-24
11/29/09 vs. Pit.	6 plays, 17 yards in 3:23	Cundiff 29-yard field goal	6:42 (OT)	20-17
09/26/10 vs. Cle.	10 plays, 69 yards in 5:41	Boldin 27-yard pass from Flacco	9:13	21-17
10/03/10 at Pit.	4 plays, 40 yards in 0:36	Houshmandzadeh 18-yard pass from Flacco	0:32	17-14
10/24/10 vs. Buf.	4 plays, 9 yards in 1:58	Cundiff 38-yard field goal	10:54 (OT)	37-34
12/19/10 vs. NO	5 plays, 66 yards in 1:31	Cundiff 32-yard field goal	10:03	27-24 (30-24 final)
10/30/11 vs. Ari.	5 plays, 37 yards in 0:52	Cundiff 25-yard field goal	0:00	30-27
11/06/11 at Pit.	13 plays, 92 yards in 2:16	T. Smith 26-yard pass from Flacco	0:08	23-20
11/24/11 vs. SF	16 plays, 76 yards in 7:34	Pitta 8-yard pass from Flacco	14:56	13-6 (16-6 final)
09/23/12 vs. NE	7 plays, 70 yards in 1:55	Tucker 27-yard field goal	0:00	31-30
11/04/12 at Cle.	9 plays, 81 yards in 4:22	T. Smith 19-yard pass from Flacco	4:26	22-15 (25-15 final)
11/25/12 at SD	12 plays, 40 yards in 3:09	Tucker 38-yard field goal	0:00	13-13
	12 plays, 69 yards in 3:49	Tucker 38-yard field goal	1:07 (OT)	16-13
01/12/13 at Den. (Div.)	3 plays, 77 yards in :38	J. Jones 70-yard pass from Flacco	0:31	35-35
	6 plays, 16 yards in 2:33	Tucker 47-yard field goal	13:18 (2OT)	38-35
10/06/13 at Mia.	7 plays, 34 yards in 2:25	Tucker 44-yard field goal	1:42	26-23
11/10/13 vs. Cin.	8 plays, 28 yards in 4:34	Tucker 46-yard field goal	5:27 (OT)	20-17
12/08/13 vs. Min.	5 plays, 80 yards in 0:41	M. Brown 9-yard pass from Flacco	0:04	29-26
12/16/13 at Det.	7 plays, 24 yards in 1:43	Tucker 61-yard field goal	0:38	18-16
09/21/14 at Cle.	6 plays, 37 yards in 1:58	Tucker 32-yard field goal	0:00	23-21
12/28/14 vs. Cle.	2 plays, 69 yards in :50	T. Smith 16-yard pass from Flacco	7:33	13-10 (20-10 final)
10/01/15 at Pit.	7 plays, 45 yards in :58	J. Tucker 42-yard field goal	0:03	20-20
	8 plays, 32 yards in 4:33	J. Tucker 52-yard field goal	5:08 (OT)	23-20
11/01/15 vs. SD	9 plays, 59 yards in 2:27	J. Tucker 39-yard field goal	0:00	29-26
11/22/15 vs. STL	5 plays, 12 yards in :54	J. Tucker 47-yard field goal	0:00	16-13
09/18/16 at Cle.	5 plays, 27 yards in 2:35	J. Tucker 49-yard field goal	11:19	22-20 (25-20 final)
09/25/16 at Jax.	8 plays, 22 yards in 1:57	J. Tucker 54-yard field goal	1:02	19-17

TERRELL SUGGS NOTES



55 SUGGS
15TH SEASON
6 PRO BOWLS
2011 NFL DPOY
6-3, 265
OUTSIDE LINEBACKER

SUGGS SIZZLES

OLB Terrell Suggs, the 2011 Defensive Player of the Year and Ravens' all-time sacks leader (114.5), tallied a team-best 8 sacks in 2016. Suggs, who ranks No. 2 in career Ravens tackles (858), played valiantly the last nine games of the '16 season with a torn biceps he sustained in Week 6 at the Giants.

RAVENS ALL-TIME SACKS			RAVENS ALL-TIME TACKLES		
Rk.	Player (Years)	Sacks	Rk.	Player (Years)	Tackles
1.	Terrell Suggs (2003-17)	114.5	1.	Ray Lewis (1996-2012)	2,643
2.	Peter Boulware (1997-2005)	70.0	2.	Terrell Suggs (2003-17)	858
3.	Michael McCrary (1997-2002)	51.0	3.	Kelly Gregg (2001-10)	721
4.	Ray Lewis (1996-2012)	41.5	4.	Ed Reed (2002-12)	661
5.	Adalius Thomas (2000-06)	38.5	5.	Haloti Ngata (2006-14)	528

"Man, he's a Hall of Famer to me. The guy is ridiculous. I have the utmost respect for him. I loved him when he was in college. I love watching him play in the NFL. He's one of the best to ever do it." – Derek Carr, Raiders QB

SUGGS' STANDINGS

SUGGS' CAREER SACKS
(Most vs. a Single Team)

- Cleveland Browns 17
- Pittsburgh Steelers.... 14.5
- Cincinnati Bengals 10.5
- Miami Dolphins 8.5

Note: Including playoffs, Suggs has totaled 19.5 sacks vs. Pittsburgh.

RAVENS SACKS LEADERS
(2016 Season)

- 1. Terrell Suggs 8**
- Timmy Jernigan 5
- Matthew Judon 4
- Elvis Dumervil 3
- Michael Pierce 2
- Brent Urban 2

RAVENS SACKS LEADERS
(Single-Season Records)

- Elvis Dumervil (2014)..... 17
- Peter Boulware (2001) 15
- Michael McCrary (1998).. 14.5
- 4. Terrell Suggs (2011) 14**
- Trevor Pryce (2006)..... 13
- 6. Terrell Suggs (2014, 2003) .. 12**

RAVENS FORCED FUMBLES
(Career Leaders)

- 1. Terrell Suggs 32**
- Ray Lewis 20
- Adalius Thomas 17
- Peter Boulware 13
- Ed Reed..... 11
- Jarret Johnson 9

ACTIVE NFL SACK LEADERS

OLB Terrell Suggs' 114.5 career sacks rank third among active players, as do his 822 yards lost. Suggs had a team-, career- and AFC-high 14 sacks in 2011. He posted 10 QB drops during the 2013 campaign, had 12 in 2014 and owned 8 sacks in 2016.

NFL SACKS LEADERS / ACTIVE PLAYERS

Rk.	Player	Sacks	Yards
1.	Julius Peppers (Car.)	143.5	873.5
2.	Dwight Freeney (FA)	122.5	922.5
3.	Terrell Suggs (Bal.)	114.5	822.0
4.	Elvis Dumervil (SF)	99.0	637.0
5.	Mario Williams (FA)	97.5	560.5
6.	Trent Cole (FA)	90.5	706.5
7.	Tamba Hali (KC)	89.5	591.5
8.	James Harrison (Pit.)	81.5	518.5
	Cameron Wake (Mia.)	81.5	502.5

A PLAYOFF PERFORMER

OLB Terrell Suggs has posted 12.5 sacks in the playoffs, producing a mark that ranks third in all-time NFL postseason history. Impressively, 5 of those 12.5 sacks have occurred in three playoff games against the Pittsburgh Steelers.

NFL POSTSEASON SACKS LEADERS / ALL TIME

Rk.	Player	Sacks	Yards
1.	Willie McGinest	16.0	113.5
2.	Bruce Smith	14.5	109.5
3.	Terrell Suggs	12.5	79.0
4.	Reggie White	12.0	70.0
5.	Dwight Freeney	11.0	72.0
	Charles Haley	11.0	83.0
	James Harrison	11.0	68.0
	Clay Matthews	11.0	86.0
	LaMarr Woodley	11.0	67.0

SUGGS FAST FACTS

- ✓ The Ravens are 66-27 all time when Suggs records at least a half-sack.
- ✓ Baltimore is 17-1 when he tallies 2-or-more sacks.
- ✓ The Ravens are 5-0 when he posts 3 sacks.
- ✓ Is the only NFL player to post 700 tackles, 100 sacks & 30 FFs since 2003.



114.5
CAREER SACKS
 (Most by a Raven)



822
SACK YARDS
 (Most by a Raven)



32
FUMBLES FORCED
 (Most by a Raven)



MIKE WALLACE NOTES

17 WALLACE

9TH SEASON

1 PRO BOWL

6-0, 200

WIDE RECEIVER



"You bring him here to an organization like the Ravens – the culture here, the toughness, the kind of guys we have in our locker room and just the men of character we have throughout the building – I think he has thrived in that environment."

– Bobby Engram, Ravens WRs Coach

CLUB 95

In 2016's win vs. Pittsburgh, WR Mike Wallace became the third player in NFL history to post 2 TD catches of 95-or-more yards when he produced the longest offensive play in Ravens regular season history with a 95-yard catch and sprint.

PLAYERS WITH TWO CAREER 95-PLUS-YARD TOUCHDOWN RECEPTIONS / NFL HISTORY

Player	Lengths/Years
John Taylor (SF)	95 in 1989 & 97 in 1991
Gus Tinsley (Chi.)	97 in 1937 & 98 in 1938
Mike Wallace (Pit./Bal.)	95 in both 2011 & 2016

LONG BALL LOVE

50-YARD RECEPTIONS (2016 Season)

1. Mike Wallace 5
2. Phillip Dorsett 4
- DeSean Jackson 4

50-YARD RECEPTIONS (Since 2009)

1. DeSean Jackson 36
2. Mike Wallace 23
3. Jordy Nelson 21

FEW OF A KIND

Since he entered the NFL in 2009, WR Mike Wallace, Rob Gronkowski, Jordy Nelson and Calvin Johnson (retired) are the only players to produce at least 50 receiving TDs and sport a 15.0 ypc average. (Wallace has an impressive 53 TDs & a 15.1 avg.)

PLAYERS WITH 50 REC. TOUCHDOWNS & 15.0 YPC AVG. (Since Wallace's First Season in 2009)

Player	Rec.	Yards	Avg.	LG	TDs
Rob Gronkowski (NE)	405	6,095	15.0	76t	68
Calvin Johnson (retired)	605	9,532	15.8	87t	67
Jordy Nelson (GB)	464	7,000	15.1	93t	61
Mike Wallace (Bal.)	486	7,324	15.1	95t	53

WALLACE 2016 QUICK HITS

- ✓ In 2016, Wallace tallied a team-high 1,017 receiving yards and 4 TDs on 72 receptions, posting the third 1K campaign of his career.
- ✓ In 2016's Week 7 game at NYJ, Wallace produced a career-high 10 catches for 120 yards, including a 53-yarder.
- ✓ Wallace's 95-yard TD catch and run on 11/6 vs. Pittsburgh is the longest offensive play in Ravens regular season history and was the NFL's second-longest play from scrimmage in 2016.

5

Catches of 50+ Yards
NFL's Most in 2016

15.1

YPC Avg.
Eighth Among Active Players

23

Catches of 50+ Yards
Second Among Active Players Since 2009

71

Catches of 25+ Yards
Fourth Among Active Players Since 2009

72

Receptions
Ravens' Second Most in 2016

1,017

Receiving Yards
Ravens' Team High in 2016

RAVENS LONGEST PLAYS

LONGEST OFFENSIVE PLAYS / RAVENS HISTORY

Yards	Players Involved	Game
95t	Joe Flacco to Mike Wallace	11/6/16 vs. Pit.
92	Eric Zeier to Derrick Alexander	12/7/97 vs. Sea.
87t	Steve McNair to Mark Clayton	12/10/06 at KC

RAVENS CATCHES OF 50+ YARDS

2016 NFL SEASON

Team	50+ Yd. Rec.
Miami	11
New England	8
San Diego	8
Washington	8
Baltimore, Atlanta	7

RAVENS SINGLE SEASONS

Year	50+ Yd. Rec.
1998	8
1999	8
2016	7
2013	6
1996, 2010	5



MARSHAL YANDA & BRANDON WILLIAMS NOTES

73 YANDA
11TH SEASON
6 PRO BOWLS
6-3, 305
GUARD



STANDING GUARD

G Marshal Yanda's six-career Pro Bowls tie (**OLB Terrell Suggs**) for fourth in Ravens history. His six-straight All-Star nods rank as the NFL's second-longest active streak among linemen (first by guards).

MOST PRO BOWLS (Ravens History)

LB Ray Lewis	13
T Jonathan Ogden	11
S Ed Reed	9
OLB Terrell Suggs	6
G Marshal Yanda	6

CONSECUTIVE PRO BOWLS Active NFL Streaks by O-Linemen

T Joe Thomas (Cle.)	10
G Marshal Yanda (Bal.)	6
T Trent Williams (Was.)	5
T Tyron Smith (Dal.)	4

"Of the many traits that have marked Yanda as a great player over the years, one is his ability to shift positions without losing effectiveness. That versatility is a product of his intelligence and his underappreciated athleticism. He's also a straight-up tough dude, much like Terrell Suggs on the other side of the ball. Only the elite of the elite guards earn serious Hall of Fame consideration. Yanda belongs in that realm."

– Childs Walker, The Baltimore Sun

PERENNIAL PRO BOWLER

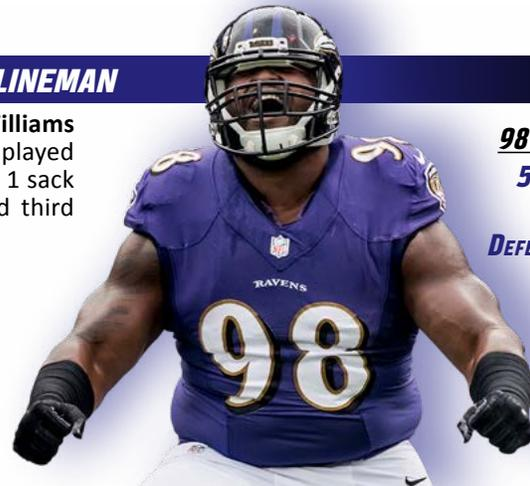
The 2016 campaign marked the sixth-consecutive Pro Bowl invite for **G Marshal Yanda**. The 10-year veteran has played in 144 games (133 starts) during his career, ranking as the second-most games played among offensive linemen in Ravens history (Jonathan Ogden – 177). Prior to the 2015 campaign, Ravens' season ticket holders voted Yanda as one of the Top 10 players in the franchise's 20-year existence.

MOST PRO BOWLS / ACTIVE NFL OFFENSIVE LINEMEN

Rk.	Player (Team)	Pro Bowls
1.	T Joe Thomas (Cle.)	10
2.	T Jason Peters (Phi.)	9
3.	C Nick Mangold (FA)	7
4.	G Marshal Yanda (Bal.)	6
	G Jahri Evans (GB)	6

A DOMINANT D-LINEMAN

Named a second alternate to the Pro Bowl in 2016, **NT Brandon Williams** continued to emerge as one of the NFL's best linemen. Williams played perhaps his best game in Week 7 at NYJ when he racked up 8 tackles, 1 sack and 1 blocked FG attempt. Impressively, his 51 total tackles ranked third among all NFL nose tackles, while his 34 solo stops were second.



98 WILLIAMS
5TH SEASON
6-1, 340
DEFENSIVE TACKLE

TOTAL TACKLES / NFL NTS (2016 Season)

1. Damon Harrison (NYG) . . . 86
2. Danny Shelton (Cle.) . . . 59
- 3. Brandon Williams (Bal.) . . 51**
4. Sylvester Williams (Den.) . . 29
5. Mike Purcell (SF) 26

SOLO TACKLES /NFL NTS (2016 Season)

1. Damon Harrison (NYG) . . . 55
- 2. Brandon Williams (Bal.) . . 34**
3. Danny Shelton (Cle.) . . . 32
4. Sylvester Williams (Den.) . . 20
5. Two Players 17

RAVENS' RUN "D" WITH WILLIAMS

- ✓ *Since Williams became a starter in 2014, Baltimore has allowed just 93.8 rushing yards per game, ranking third in the NFL.*
- ✓ *In 2016, the Ravens' run defense ranked No. 5 in the league, permitting 89.4 yards per game. Baltimore allowed 74 rushing first downs, ranking as the NFL's second fewest.*



15
TACKLES FOR LOSS
Most Among NFL NTS
Past Three Seasons



94
TOTAL TACKLES
Second Among NFL NTS
Past Three Seasons



C.J. MOSLEY NOTES

MOSLEY MANS THE MIDDLE

NFL DEFENDERS W/ 300 TACKLES, 5 SACKS & 5 INTS / SINCE 2014

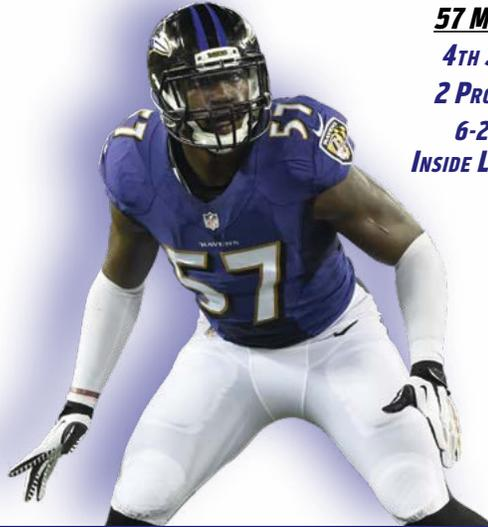
Player (Team)	Tackles	INTs	Sacks
Luke Kuechly (Car.)	373	6	6
C.J. Mosley (Bal.)	337	6	7
Jamie Collins (NE/Cle.)	316	5	12.5
Thomas Davis (Car.)	311	7	10.5

C.J.'S STOPS

LB C.J. Mosley, Baltimore's 2014 first-round draft pick and a two-time Pro Bowler, has produced the NFL's 10th-most total tackles (337) over the past three years.

NFL'S TACKLE LEADERS / SINCE 2014

Rk.	Player (Team)	Tackles
1.	Bobby Wagner (Sea.)	385
2.	Lavonte David (TB)	380
3.	Luke Kuechly (Car.)	373
4.	D'Qwell Jackson (FA)	366
5.	Lawrence Timmons (Mia.)	365
6.	Preston Brown (Buf.)	360
7.	K.J. Wright (Sea.)	348
8.	Telvin Smith (Jax.)	345
9.	Johnathan Cyprien (Ten.)	344
10.	C.J. Mosley (Bal.)	337
11.	Paul Posluszny (Jax.)	335
12.	David Harris (NE)	325



57 MOSLEY
4TH SEASON
2 PRO BOWLS
6-2, 250
INSIDE LINEBACKER

"The MLB position is not about splash plays, and it's not about stats. It's about being the heartbeat of a team defense. Ever since C.J. came into the NFL three seasons ago, Baltimore's defense has been in the Top 8. You have to respect that, because when you're the MLB, you're the anchor. You're like the symphony conductor. To come in and run a defense like that at 22 years old is special. Ask any guy in the league, and they'd tell you. C.J. has the potential to make that defense click for a long time."

— Ryan Shazier, Steelers LB

MOSLEY QUICK HITS

- ✓ In 2016, Mosley tallied 92 stops, 5 TFL, 4 INTs, 8 PD and 1 FF, earning the second Pro Bowl honor of his career.
- ✓ Mosley was the NFL's only player with at least 125 tackles, 3 sacks and 2 INTs in 2014, when he finished second to DT Aaron Donald in the 2014 NFL Defensive Rookie of the Year voting.
- ✓ Mosley (2014), Daryl Smith (2013) & Ray Lewis (1998, 1999, 2000 & 2001) are the only Raven defenders to register at least 115 tackles, 3 sacks and 2 INTs in a single season.
- ✓ Mosley is the first-ever Ravens rookie to earn Pro Bowl honors (2014).

337

Total Tackles
NFL's 10th Most
Since 2014

92

Total Tackles
Ravens Second Most
in 2016

3.8

Opp. Rushing Avg.
NFL's Third-Best
Mark Since 2014

93.8

Opp. Rush Yards/Game
NFL's Third-Best
Mark Since 2014

'BACKER THEFTS

In 2016, Baltimore's defense produced an NFL-high 18 INTs (tied, KC & SD), including 4 from Pro Bowl ILB C.J. Mosley. Mosley's 4 INTs ranked as the NFL's second-most among LBs and stand as the second most by a linebacker in Ravens single-season history. During his short, but standout career, Mosley has already picked off 6 passes.

INTS / NFL LINEBACKERS (2016 Season)

1. Jordan Hicks (Phi.) 5
2. C.J. Mosley (Bal.) 4
3. Zachary Orr (Bal.) 3
- Thomas Davis (Car.) 3
- Deion Jones (Atl.) 3
- Ryan Shazier (Pit.) 3

INTS / RAVENS LINEBACKERS (Single-Season History)

1. Ray Lewis (2003) 6
2. C.J. Mosley (2016) 4
3. Zachary Orr (2016) 3
- Ray Lewis (3 times) 3
- Daryl Smith (2013) 3



TONY JEFFERSON & DANNY WOODHEAD NOTES



23 JEFFERSON

5TH SEASON
5-11, 215
SAFETY

DROPPIN' FOR LOSS

In 2016, while playing for Arizona, **S Tony Jefferson's** 13 tackles for loss led all NFL defensive backs (NYG's Landon Collins was next with 9). The 13 TFL rank as the NFL's most by a DB in a season since the stat began being tracked in 2008.

MOST TACKLES FOR LOSS / NFL DEFENSIVE BACKS / 2016 SEASON

<u>Rk.</u>	<u>Player</u>	<u>Tackles for Loss</u>
1.	Tony Jefferson (Ari.)	13
2.	Landon Collins (NYG)	9
3.	Brandon Flowers (SD)	6
	T.J. McDonald (LAR)	6

"No disrespect to any of the guys I've played with, but it's nice not to have to explain why I do certain things or why I'm doing this in this coverage. From Day One, [Jefferson] already had a feel for how I play and how to work off me. ... It frees me up a lot more mentally. I don't have to tell him after each play why I did this or, before the snap, say, 'Let's do this.' He already knows. That is just light years ahead of most guys I've played with. I've loved every guy I've played with, but he's just on another level."

– S Eric Weddle, Ravens

JEFFERSON MAKES HIS MARK

SINGLE-SEASON TACKLES FOR LOSS / NFL DEFENSIVE BACKS / SINCE 2008

<u>Rk.</u>	<u>Player</u>	<u>Year</u>	<u>Tackles for Loss</u>
1.	Tony Jefferson (Ari.)	2016	13
2.	Antoine Winfield (Min.)	2008	12
3.	Six Players	n/a	11



39 WOODHEAD

9TH SEASON
5-8, 204
RUNNING BACK

A NOSE FOR THE END ZONE

Since he entered the NFL in 2009, **RB Danny Woodhead** is one of four players (Jamaal Charles, Matt Forte & Darren Sproles) to produce at least 15 rushing TDs and 15 receiving TDs. (He has 15 rushing and 17 receiving scores in his career.)

SINCE 2009 / NFL PLAYERS WITH AT LEAST 15 RUSHING & 15 RECEIVING TOUCHDOWNS

- ✓ **Danny Woodhead**
- ✓ **Matt Forte**
- ✓ **Jamaal Charles**
- ✓ **Darren Sproles**

WOODHEAD QUICK HITS

- ✓ In 2013, among NFL running backs, Woodhead ranked second in each of the following categories: receiving touchdowns (6), receptions (76) and receiving yards (605).
- ✓ Compiling 4,680 yards from scrimmage during his career, Woodhead has tallied 2,182 rushing yards (on 503 attempts) and 2,498 receiving yards (on 267 receptions).

"Really, ever since we lost Ray Rice, we haven't had a type of back that's quite like how Ray was and quite like how Danny is in the passing game. They just have a very good feel for when they're open and how to get open, how to sit in holes, how to find my eyes, and you can already see that. You can see he has a really good feel for those kinds of things. If you remember back, obviously, Ray was really good at doing that, and that gives a lot to your offense for sure."

– QB Joe Flacco, Ravens

SAM KOCH NOTES

SOARING WITH SAM

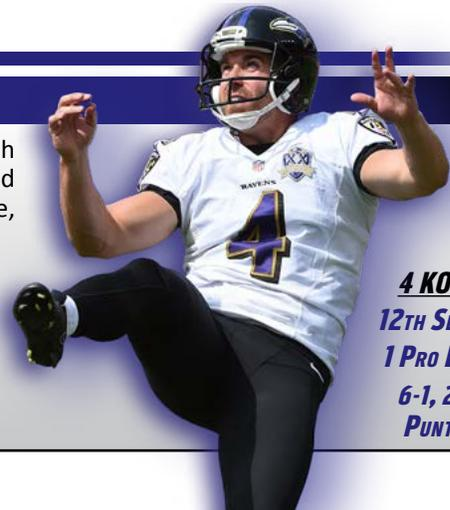
Pro Bowl P **Sam Koch** owns a 45.2 career gross average and 39.4 career net, both marks that rank first in Ravens history. In 2014, Koch posted a career-high and Ravens franchise-record 47.4-yard gross average and a 43.3-yard net average, shattering his previous personal bests.

CAREER GROSS PUNTING AVG. (Ravens History)

Rk.	Player	Avg.
1.	Sam Koch	45.2
2.	Greg Montgomery	43.2
3.	Dave Zastudil	41.6

CAREER NET PUNTING AVG. (Ravens History)

Rk.	Player	Avg.
1.	Sam Koch	39.4
2.	Greg Montgomery	37.2
3.	Kyle Richardson	35.4



4 KOCH
12TH SEASON
1 PRO BOWL
6-1, 222
PUNTER

“He’s a unique punter. He’s changing the way the game is going to be played. It’s remarkable to me that more have not necessarily followed the lead. Perhaps that’s an indication of how difficult it is to do what he’s doing, because you don’t see much of it – even from the highly-skilled professionals that we see on a weekly basis.”

– Jerry Rosburg, Ravens Special Teams Coordinator

PINNING ‘EM DEEP

Dating back to 2006, when he entered the NFL, **P Sam Koch**’s 317 punts inside the 20 rank second in the NFL.

NFL PUNTS INSIDE THE 20 / SINCE 2006

Rk.	Player	In 20
1.	Dustin Colquitt (KC)	364
2.	Sam Koch (Bal.)	317
3.	Donnie Jones (Phi.)	306
4.	Andy Lee (Car.)	303
5.	Shane Lechler (Hou.)	297

SAM IN THE 20

P Sam Koch is the Ravens’ all-time leader in punts inside the 20 (currently has 317 during his career). In 2010, he posted a career-high 39 boots inside the 20, which were the NFL’s second most and tie for 11th best all time in league history. In 2016, Koch’s 37 punts inside the 20 ranked third (tied) in the NFL.

PUNTS INSIDE THE 20 (Ravens History)

Rk.	Player	In 20
1.	Sam Koch	317
2.	Kyle Richardson	128
3.	Dave Zastudil	89
4.	Greg Montgomery	47

PUNTS INSIDE THE 20 (2016 NFL Season)

Rk.	Player (Team)	In 20
1.	Johnny Hekker (LAR)	51
2.	Dustin Colquitt (KC)	38
3.	Sam Koch (Bal.)	37
	Bryan Anger (TB)	37



In his 10th season (2015), **P Sam Koch** was finally named to his first Pro Bowl, as the standout punter’s net average (42.9) ranked No. 2 in the NFL, while his gross average (46.7) was ninth. Koch also dominated the league in 2014, producing the No. 1 net (43.3) and No. 3 gross (47.4) averages.

PRO BOWL PUNTER

NOTE THE QUOTE

ESPN.com’s Kevin Seifert on Sam Koch’s arsenal of punts:

“Some are designed to hook toward the sideline with maximum hang time. Others use an intentionally low trajectory to aid coverage teams. He has a knuckler and one kick that drops, from the returner’s perspective, roughly in the shape of the letter “S.” He’s debuted a “boomerang” punt that does just what you would imagine it might. Most, but not all, of these punts are intended to discourage a clean catch and minimize the return.

“It’s not unusual for NFL punters to develop a “changeup” of sorts, but no one has ever had multiple options at the ready. ... The NFL changes every day, but there are only a few moments in each generation when it transforms. This is one of them. In plain sight, Sam Koch and the Ravens have introduced a new way to punt.”

RAVENS IRONMAN

RAVENS CONSECUTIVE GAMES PLAYED / ALL-TIME STREAKS

Rk.	Player	Games	Years
1.	Sam Koch	176	2006-present
2.	Jarret Johnson	129	2003-11
3.	Joe Flacco	122	2008-2015

BALTIMORE RAVENS MOST ALL-TIME GAMES PLAYED

Rk.	Player	Games	Years
1.	Ray Lewis	228	1996-2012
2.	Matt Stover	207	1996-2008
3.	Terrell Suggs	197	2003-present
4.	Jonathan Ogden	177	1996-2007
5.	Sam Koch	176	2006-present



Punts In 20
NFL's Fifth Most
Since 2014



Net Punt Average
NFL's Fifth Best
Since 2014



Gross Punt Average
NFL's Eighth Best
Since 2014

JUSTIN TUCKER NOTES

TUCKER STANDS AT THE TOP

K Justin Tucker is the NFL's most accurate kicker of all time, hitting on 168 of 187 FGAs to produce an 89.8 success rate. In 2016, he connected on 38 of 39 FGAs (lone miss was a block), posting the fifth-best percentage (97.4) in NFL single-season history.

BEST CAREER FIELD GOAL PERCENTAGE (NFL History / Min. 100 Att.)

Rk.	Player	FGM-FGA	Pct.
1.	Justin Tucker	168-187	89.8
2.	Dan Bailey	171-191	89.5
3.	Steven Hauschka	191-219	87.2
4.	Stephen Gostkowski	303-348	87.1
5.	Mike Vanderjagt	230-266	86.5

9 TUCKER
6TH SEASON
2 PRO BOWLS
6-1, 183
KICKER



"We've got the best kicker in the league. There's no doubt about it. It's great to have a kicker with ice in his veins."
– Terrell Suggs, Ravens OLB

TUCKER'S CAREER STATS

Year	1-19	20-29	30-39	40-49	50+	Total	Pct.	LG	PAT	Pts
2012	0-0	8-8	8-8	10-13	4-4	30-33	90.9	56	42-42	132
2013	0-0	10-10	12-13	10-11	6-7	38-41	92.7	61	26-26	140
2014	0-0	10-10	11-11	4-4	4-9	29-34	85.3	55	42-42	129
2015	0-0	10-10	9-9	10-11	4-10	33-40	82.5	52	29-29	128
2016	0-0	4-4	10-11	14-14	10-10	38-39	97.4	57	27-27	141
Totals	0-0	42-42	50-52	48-53	28-40	168-187	89.8	61	166-166	670



FGs Made
NFL's Most
Since 2012



Points Scored
NFL's Second
Most Since 2012



Career FG Pct.
Best Mark
in NFL History



40-Plus-Yard FGs
NFL's Most
Since 2012



50-Plus-Yard FGs
NFL's Most
Since 2012

A TREMENDOUS 2016

In 2016, All-Pro **K Justin Tucker** connected on 38 of 39 FGAs (lone miss was a block), posting the fifth-best percentage in NFL single-season history. In addition to making 35-straight FGs at one point (tied for fifth-best streak ever), here are several facts about his remarkable season, which is arguably the best ever by a kicker:

- ✓ Tucker's 38 FGs made ranked No. 1 in the NFL. He was also 27-of-27 on PATs. An NFL single-season record 24 of Tucker's 38 FGs made in 2016 came from 40 yards or beyond.
- ✓ Tucker's 10 FGs of 50-plus yards are a Ravens' single-season record. They tie (Blair Walsh, 2012) for the most in NFL history. (Tucker was a perfect 10-for-10 from 50 yards and out during the 2016 season.)
- ✓ Tucker's 141 points ranked second in the league only behind Atlanta's Matt Bryant (158).
- ✓ In Week 12 vs. Cincy, Tucker became just the ninth kicker in league history to make 3 FGs of 50-plus yards in a single game (52, 57 & 54). He is also the first kicker in NFL history to make 3 FGs of 50-plus yards in the first half of a game. (These feats earned him AFC ST POW honors.)

BEST FG PERCENTAGE / NFL SINGLE-SEASON HISTORY

Rk.	Player (Team)	FGM-FGA	Pct.
1.	Gary Anderson (1998)	35-35	100.0
	Mike Vanderjagt (2003)	37-37	100.0
	Jeff Wilkins (2000)	17-17	100.0
	Tony Zendejas (1991)	17-17	100.0
5.	Justin Tucker (2016)	38-39	97.4

TUCKER TIDBITS

- ✓ *Since PATs were moved back in 2015, Tucker (56-of-56) and Dan Bailey (71-of-71) are the only kickers yet to miss. (Tuck was 27-of-27 in 2016.)*
- ✓ *Tucker is a three-time AFC Player of the Month, which ties him with Ed Reed & Matt Stover for most in Ravens history. Tucker has also earned seven AFC Special Teams Player of the Week honors.*
- ✓ *Tucker's 6 FGs on 12/16/13 at Det. set a team record and a single-game NFL high in 2013. Against the Lions, he became the first NFL kicker ever to connect from the 20-, 30-, 40-, 50- & 60-yard range in a game.*
- ✓ *Tucker's 94.9 career FG% when kicking on grass (75-of-79) ranks as the NFL's best of all time. (The next best is Jay Feely at 86.8%.)*
- ✓ *Tucker's 92.1 career FG% (82-of-89) in the second half/overtime ranks as the NFL's best second half/OT mark of all time.*



JUSTIN TUCKER & ERIC WEDDLE NOTES

TUCK'S CHART TALK

MOST FIELD GOALS MADE / SINCE 2012

Rk.	Player (Team)	FGM
1.	Justin Tucker (Bal.)	168
2.	Stephen Gostkowski (NE)	162
3.	Steven Hauschka (Buf.)	150
4.	Adam Vinatieri (Ind.)	143
5.	Dan Bailey (Dal.)	139

MOST NFL POINTS / SINCE 2012

Rk.	Player (Team)	Points
1.	Stephen Gostkowski (NE)	745
2.	Justin Tucker (Bal.)	670
3.	Steven Hauschka (Buf.)	650
4.	Dan Bailey (Dal.)	628
5.	Adam Vinatieri (Ind.)	626

CONSECUTIVE FIELD GOALS MADE (All-Time NFL Streaks)

Rk.	Kicker (Years)	FGs Made
1.	Adam Vinatieri (2015-16)	44
2.	Mike Vanderjagt (2002-04)	42
3.	Gary Anderson (1997-98)	40
4.	Matt Stover (2005-06)	36
5.	Justin Tucker (2015-16) Adam Vinatieri (2013-14)	35

BEST NFL FIELD GOAL PERCENTAGE (2016 Season)

Rk.	Player (Team)	FGM-FGA	Pct.
1.	Justin Tucker (Bal.)	38-39	97.4
2.	Matt Bryant (Atl.)	34-37	91.9
3.	Ryan Succop (Ten.)	22-24	91.7
4.	Steven Hauschka (Sea.)	33-37	89.2
5.	Cairo Santos (KC)	31-35	88.6
6.	Two Players	27-31	87.1

BEST FIELD GOAL PERCENTAGE / ROOKIES (NFL History)

Rk.	Player (Year)	FGM-FGA	Pct.
1.	Blair Walsh (2012)	35-38	92.1
2.	Justin Tucker (2012)	30-33	90.9
3.	Cody Parkey (2014)	32-36	88.9
	Alex Henery (2011)	24-27	88.9
5.	Chandler Catanzaro (2014)	29-33	87.9
6.	Dan Bailey (2011)	32-37	86.5

BEST FIELD GOAL PERCENTAGE (Ravens Single-Season History)

Rk.	Player (Year)	FGM-FGA	Pct.
1.	Justin Tucker (2016)	38-39	97.4
2.	Matt Stover (2006)	28-30	93.3
3.	Justin Tucker (2013)	38-41	92.7
4.	Justin Tucker (2012)	30-33	90.9
5.	Matt Stover (2004)	29-32	90.6

(min. 16 att.)

TUCKER'S GAME-WINNERS

12

Career game-winning FGs by K Justin Tucker, including 2 in 2016:

- 2016: Week 3 at Jax., 53 yards
- 2016: Week 2 at Cle., 49 yards
- 2015: Week 11 vs. STL, 47 yards
- 2015: Week 8 vs. SD, 39 yards
- 2015: Week 4 at Pit., 52 yards OT
- 2014: Week 3 at Cle., 32 yards
- 2013: Week 15 at Det., 61 yards
- 2013: Week 10 vs. Cin., 46 yards OT
- 2013: Week 5 at Mia., 44 yards
- 2012: Div. at Den., 47 yards 2OT
- 2012: Week 12 at SD, 38 yards OT
- 2012: Week 3 vs. NE, 27 yards

"He's very valuable. I'm a Justin Tucker guy, along with Morgan [Cox, snapper] and Sam [Koch, holder]. It's a team effort in there with the protection, and those guys do a good job. But when it's all said and done, the kicker is key. He's the guy that's going to knock it through the uprights, and there's nobody better than Justin Tucker."

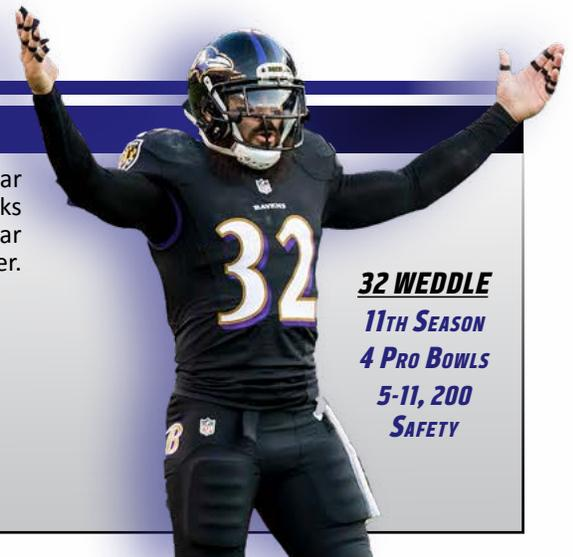
– John Harbaugh, Ravens Head Coach

THE SECONDARY'S SERGEANT

5 Eric Weddle's 23-career INTs tie for fifth among active safeties. In his first year (2016) as a Raven, he earned Pro Bowl honors by producing a team-high 4 picks (tied, C.J. Mosley) and 89 tackles (second on the team). The four-time NFL All-Star has posted 902 tackles, 83 PD, 7.5 sacks, 6 FFs and 4 FRs during his standout career.

NFL INTERCEPTIONS LEADERS / ACTIVE NFL SAFETIES

Rk.	Player (Team)	INTs	Yards	TDs
1.	DeAngelo Hall (Was.)	43	838	5
2.	Reggie Nelson (Oak.)	35	483	1
3.	Mike Adams (Car.)	25	284	2
	Jairus Byrd (FA)	25	468	2
5.	Eric Weddle (Bal.)	23	382	3
	Earl Thomas (Sea.)	23	295	1



32 WEDDLE
11TH SEASON
4 PRO BOWLS
5-11, 200
SAFETY

WEDDLE 2016 FAST FACTS

- ✓ Weddle was one of three NFL safeties (Landon Collins & Kurt Coleman) with at least 4 INTs and 1 sack in 2016.
- ✓ Weddle's 4 INTs tied for fifth among NFL safeties.
- ✓ Weddle's 13 PD marked a career high and led the team.



Active NFL Safety (Weddle) w/ 800 tackles, 20 INTs & 5 sacks



Active NFL Safeties (Weddle, D. Hall & R. Nelson) w/ 20 INTs & 80 PD



Team-Leading INTs in 2016 tied w/ C.J. Mosley



RAVENS IN OUR COMMUNITY

MAKE-A-WISH

With the help of Make-A-Wish Mid-Atlantic, the Ravens granted a special wish for two young fans during their practice on Aug. 25. Michael, an 18-year-old from Kentucky, and 8-year-old Demario from North Carolina, were recognized by head coach **John Harbaugh** as the “players of the day” and broke down the team huddle at the conclusion of practice. The two boys were greeted by the entire Ravens team and had the chance to meet some of their favorite players, including **K Justin Tucker** and **QB Joe Flacco**. As honorary members of the team, Michael and Demario, along with their families, were invited to have lunch with the team and attend the Aug. 26 preseason game when the Ravens hosted the Buffalo Bills at M&T Bank Stadium.




SCHOOL SUPPLY DRIVE



On Aug. 16, members of the Ravens All Community Team (ACT), sponsored by M&T Bank, volunteered to fill backpacks with school supplies to equip students for the upcoming academic year. The group stuffed backpacks to be distributed to Mary Ann Winterling Elementary School in Baltimore City. These donations will provide the elementary school with the tools necessary to prepare its student body for their first day of classes. Members of the ACT were also joined by Ravens staff, cheerleaders and mascot Poe to help get the students excited for their return to school. The All Community Team is a partnership among the Ravens organization, players and members of the corporate community who provide financial and volunteer support for many Ravens’ service projects.

WESTERN DISTRICT POLICE STATION RENOVATION



This past summer, the Baltimore Ravens made a \$250,000 contribution to renovate Baltimore’s Western District Police Station. The focus of the renovation was to rebuild the station in a way that improved the working conditions for officers and created a facility better equipped to serve the needs of the public. As part of the investment, the Ravens built a community collaboration room that will allow for citizen-police programming. Other improvements to the police department include outdoor public Wi-Fi access and an electric car charging station. Since the station reopened, the police department has held events like a mini block party and an open Zumba class for local residents. The new facility and technology are all part of the combined effort from the police department and local organizations to help foster improved relationships between the police and members of the community.

ALPHABETICAL ROSTER

As of Sept. 5

No.	Name	Pos.	Ht.	Wt.	Birthdate	Exp.	College	Hometown
37	Allen, Javorius	RB	6-0	222	8/27/91	3	Southern California	Micosukee, FL
70	Bergstrom, Tony	G/C	6-5	315	8/6/86	6	Utah	Salt Lake City, UT
61	Bowanko, Luke	C	6-6	300	6/13/91	4	Virginia	Clifton, VA
54	Bowser, Tyus	OLB	6-3	240	5/23/95	R	Houston	Tyler, TX
86	Boyle, Nick	TE	6-4	270	2/17/93	3	Delaware	Sussex, NJ
53	Bradley, Bam	ILB	5-11	237	6/26/94	R	Pittsburgh	Trotwood, OH
12	Campanaro, Michael	WR/RS	5-9	191	1/25/91	4	Wake Forest	Clarksville, MD
24	Carr, Brandon	CB	6-0	210	5/19/86	10	Grand Valley State	Flint, MI
36	Clark, Chuck	S	6-0	210	4/19/95	R	Virginia Tech	Suffolk, VA
51	Correa, Kamalei	LB	6-3	241	4/27/94	2	Boise State	Honolulu, HI
46	Cox, Morgan	LS	6-4	235	4/26/86	8	Tennessee	Collierville, TN
94	Davis, Carl	DT	6-5	321	3/2/92	3	Iowa	Detroit, MI
71	Eluemunor, Jermaine	G/T	6-4	338	12/13/94	R	Texas A&M	London, England
5	Flacco, Joe	QB	6-6	245	1/16/85	10	Delaware	Audubon, NJ
69	Henry, Willie	DT	6-3	308	3/20/94	2	Michigan	Cleveland, OH
43	Hill, Jaylen	CB	5-10	178	5/26/94	R	Jacksonville State	Marietta, GA
77	Howard, Austin	T	6-7	330	3/22/87	8	Northern Iowa	Davenport, IA
29	Humphrey, Marlon	CB	6-0	197	7/8/96	R	Alabama	Hoover, AL
74	Hurst, James	T	6-5	317	12/17/91	4	North Carolina	Plainfield, IN
23	Jefferson, Tony	S	5-11	215	1/27/92	5	Oklahoma	Chula Vista, CA
66	Jensen, Ryan	G/C	6-4	319	5/27/91	4	Colorado State-Pueblo	Fort Morgan, CO
99	Judon, Matthew	OLB	6-3	263	8/15/92	2	Grand Valley State	West Bloomfield, MI
92	Kaufusi, Bronson	DE	6-6	285	7/6/91	2	BYU	Provo, UT
4	Koch, Sam	P	6-1	222	8/13/82	12	Nebraska	Seward, NE
41	Levine Sr., Anthony	DB/LB	5-11	209	3/27/87	6	Tennessee State	Winston-Salem, NC
18	Maclin, Jeremy	WR	6-0	198	5/11/88	9	Missouri	Kirkwood, MO
15	Mallett, Ryan	QB	6-6	250	6/5/88	7	Arkansas	Texarkana, TX
13	Matthews, Chris	WR	6-5	241	10/6/89	3	Kentucky	Los Angeles, CA
88	Mayle, Vince	TE/WR	6-2	247	6/12/91	2	Washington State	Sacramento, CA
10	Moore, Chris	WR/RS	6-1	204	6/16/93	2	Cincinnati	Tampa, FL
57	Mosley, C.J.	ILB	6-2	250	6/19/92	4	Alabama	Mobile, AL
48	Onwuasor, Patrick	ILB	6-0	227	8/22/92	2	Portland State	Inglewood, CA
11	Perriman, Breshad	WR	6-2	215	9/10/93	3	Central Florida	Lithonia, GA
97	Pierce, Michael	DT	6-0	340	11/6/92	2	Samford	Daphne, AL
27	Price, Sheldon	CB	6-2	198	3/26/91	2	UCLA	La Puente, CA
42	Ricard, Patrick	DL/FB	6-3	304	5/27/94	R	Maine	Spencer, MA
22	Smith, Jimmy	CB	6-2	210	7/26/88	7	Colorado	Colton, CA
90	Smith, Za'Darius	OLB	6-4	275	9/8/92	3	Kentucky	Greenville, AL
79	Stanley, Ronnie	T	6-6	320	3/18/94	2	Notre Dame	Las Vegas, NV
55	Suggs, Terrell	OLB	6-3	265	10/11/82	15	Arizona State	Chandler, AZ
9	Tucker, Justin	K	6-1	183	11/21/89	6	Texas	Austin, TX
96	Urban, Brent	DE	6-7	300	5/5/91	4	Virginia	Mississauga, ON, CAN
17	Wallace, Mike	WR	6-0	200	8/1/86	9	Mississippi	New Orleans, LA
82	Watson, Benjamin	TE	6-3	251	12/18/80	14	Georgia	Rock Hill, SC
21	Webb, Lardarius	DB/RS	5-10	185	10/12/85	9	Nicholls State	Opelika, AL
32	Weddle, Eric	S	5-11	200	1/4/85	11	Utah	Alta Loma, CA
28	West, Terrance	RB	5-10	225	1/28/91	4	Towson	Baltimore, MD
98	Williams, Brandon	DT	6-1	340	2/21/89	5	Missouri Southern St.	Kirkwood, MO
87	Williams, Maxx	TE	6-4	257	4/12/94	3	Minnesota	Waconia, MN
56	Williams, Tim	OLB	6-3	260	11/12/93	R	Alabama	Baton Rouge, LA
39	Woodhead, Danny	RB	5-8	204	1/25/85	9	Chadron State	North Platte, NE
93	Wormley, Chris	DE	6-5	300	10/25/93	R	Michigan	Toledo, OH
73	Yanda, Marshal	G/T	6-3	305	9/15/84	11	Iowa	Anamosa, IA

Practice Squad

16	Adeboyejo, Quincy	WR	6-3	197	5/26/95	R	Mississippi	Cedar Hill, TX
34	Collins, Alex	RB	5-10	210	8/26/94	2	Arkansas	Ft. Lauderdale, FL
38	Langford, Jeremy	RB	6-0	211	12/6/91	3	Michigan State	Wayne, MI
47	Lokombo, Boseko	LB	6-2	231	10/15/90	R	Oregon	Abbotsford, British Columbia
81	Malleck, Ryan	TE	6-4	249	7/22/93	1	Virginia Tech	Point Pleasant, NJ
33	McRae, Tony	CB	5-10	185	5/3/93	1	North Carolina A&T	Maxton, NC
44	Ortiz, Ricky	FB	6-0	233	4/15/94	R	Oregon State	Corona, CA
40	Porter, Reggie	CB	5-11	185	7/13/94	R	Utah	Amite, LA
76	Shakir, Maurquice	G	6-4	313	10/14/93	R	Middle Tennessee State	Los Angeles, CA
68	Skura, Matt	C	6-3	313	2/17/93	1	Duke	Columbus, OH

Injured Reserve

45	Beyer, Brennen	OLB	6-4	263	11/25/92	1	Michigan	Canton, MI
35	Boykin, Brandon	CB	5-10	173	7/13/90	6	Georgia	Fayetteville, GA
26	Canady, Maurice	CB	6-1	193	5/26/94	2	Virginia	Richmond, VA
31	Daniel, Robertson	CB	6-1	205	10/1/91	1	BYU	San Jose, CA
30	Dixon, Kenneth	RB	5-10	223	1/21/94	2	Louisiana Tech	Strong, AR
80	Gillmore, Crockett	TE	6-6	266	11/16/91	4	Colorado State	Bushland, TX
60	Kublanow, Brandon	C	6-2	300	4/5/95	R	Georgia	Atlanta, GA
72	Lewis, Alex	G/T	6-6	315	4/21/92	2	Nebraska	Tempe, AZ
50	McClellan, Albert	LB	6-2	250	6/4/86	7	Marshall	Lakeland, FL
67	Nembot, Stephane	T	6-6	320	12/7/91	2	Colorado	Douala, Cameroon
65	Siragusa, Nico	G	6-4	320	5/10/94	R	San Diego State	San Diego, CA
6	White, Tim	WR	5-10	181	7/15/94	R	Arizona State	Los Angeles, CA
25	Young, Tavon	CB	5-9	177	3/14/94	2	Temple	Oxon Hill, MD

NUMERICAL ROSTER

As of Sept. 5

No.	Name	Pos.	Ht.	Wt.	Birthdate	Exp.	College	How Acq.	2016 Games			
									P	S	DNP	INA
4	Sam Koch	P	6-1	222	8/13/82	12	Nebraska	D6a '06	16	0	0	0
5	Joe Flacco	QB	6-6	245	1/16/85	10	Delaware	D1 '08	16	16	0	0
9	Justin Tucker	K	6-1	183	11/21/89	6	Texas	FA '12	16	0	0	0
10	Chris Moore	WR/RS	6-1	204	6/16/93	2	Cincinnati	D4b '16	15	0	0	1
11	Breshad Perriman	WR	6-2	215	9/10/93	3	Central Florida	D1 '15	16	1	0	0
12	Michael Campanaro	WR/RS	5-9	191	1/25/91	4	Wake Forest	D7 '14	3	0	0	0
13	Chris Matthews	WR	6-5	241	10/6/89	3	Kentucky	FA '15	0	0	0	0
15	Ryan Mallett	QB	6-6	250	6/5/88	7	Arkansas	FA '15	4	0	12	0
17	Mike Wallace	WR	6-0	200	8/1/86	9	Mississippi	FA '16	16	16	0	0
18	Jeremy Maclin	WR	6-0	198	5/11/88	9	Missouri	FA '17	12	12	0	4
21	Lardarius Webb	DB/RS	5-10	185	10/12/85	9	Nicholls State	D3 '09	16	16	0	0
22	Jimmy Smith	CB	6-2	210	7/26/88	7	Colorado	D1 '11	11	11	0	4
23	Tony Jefferson	S	5-11	215	1/27/92	5	Oklahoma	UFA (ARI) '17	15	14	0	0
24	Brandon Carr	CB	6-0	210	5/19/86	10	Grand Valley State	UFA (DAL) '17	16	16	0	0
27	Sheldon Price	CB	6-2	198	3/26/91	2	UCLA	FA '15	4	1	0	1
28	Terrance West	RB	5-10	225	1/28/91	4	Towson	FA '15	16	13	0	0
29	Marlon Humphrey	CB	6-0	197	7/8/96	R	Alabama	D1 '17	0	0	0	0
32	Eric Weddle	S	5-11	200	1/4/85	11	Utah	UFA (SD) '16	16	16	0	0
36	Chuck Clark	S	6-0	210	4/19/95	R	Virginia Tech	D6 '17	0	0	0	0
37	Javorius Allen	RB	6-0	222	8/27/91	3	Southern California	D4b '15	8	0	0	8
39	Danny Woodhead	RB	5-8	204	1/25/85	9	Chadron State	UFA (SD) '17	2	1	0	0
41	Anthony Levine Sr.	DB/LB	5-11	209	3/27/87	6	Tennessee State	FA '12	16	0	0	0
42	Patrick Ricard	DL/FB	6-3	304	5/27/94	R	Maine	FA '17	0	0	0	0
43	Jaylen Hill	CB	5-10	178	5/26/94	R	Jacksonville State	FA '17	0	0	0	0
46	Morgan Cox	LS	6-4	235	4/26/86	8	Tennessee	FA '10	16	0	0	0
48	Patrick Onwuasor	ILB	6-0	227	8/22/92	2	Portland State	FA '16	11	1	0	0
51	Kamalei Correa	LB	6-3	241	4/27/94	2	Boise State	D2 '16	9	1	0	5
53	Bam Bradley	ILB	5-11	237	6/26/94	R	Pittsburgh	FA '17	0	0	0	0
54	Tyus Bowser	OLB	6-3	240	5/23/95	R	Houston	D2 '17	0	0	0	0
55	Terrell Suggs	OLB	6-3	265	10/11/82	15	Arizona State	D1a '03	15	15	0	1
56	Tim Williams	OLB	6-3	260	11/12/93	R	Alabama	D3b '17	0	0	0	0
57	C.J. Mosley	ILB	6-2	250	6/19/92	4	Alabama	D1 '14	14	14	0	2
61	Luke Bowanko	C	6-6	300	6/13/91	4	Virginia	TR (JAX) '17	2	0	1	1
66	Ryan Jensen	G/C	6-4	319	5/27/91	4	Colorado State-Pueblo	D6b '13	7	3	0	9
69	Willie Henry	DT	6-3	308	3/20/94	2	Michigan	D4d '16	0	0	1	8
70	Tony Bergstrom	G/C	6-5	315	8/6/86	6	Utah	TR (ARI) '17	15	0	0	1
71	Jermaine Eluemunor	G/T	6-4	338	12/13/94	R	Texas A&M	D5 '17	0	0	0	0
73	Marshal Yanda	G/T	6-3	305	9/15/84	11	Iowa	D3b '07	13	13	0	3
74	James Hurst	T	6-5	317	12/17/91	4	North Carolina	FA '14	16	3	0	0
77	Austin Howard	T	6-7	330	3/22/87	8	Northern Iowa	FA '17	11	10	0	5
79	Ronnie Stanley	T	6-6	320	3/18/94	2	Notre Dame	D1 '16	12	12	0	4
82	Benjamin Watson	TE	6-3	251	12/18/80	14	Georgia	UFA (NO) '16	0	0	0	0
86	Nick Boyle	TE	6-4	270	2/17/93	3	Delaware	D5a '15	6	0	0	0
87	Maxx Williams	TE	6-4	257	4/12/94	3	Minnesota	D2 '15	4	0	0	0
88	Vince Mayle	TE/WR	6-2	247	6/12/91	2	Washington State	WAV (DAL) '16	6	0	0	1
90	Za'Darius Smith	OLB	6-4	275	9/8/92	3	Kentucky	D4a '15	13	4	0	3
92	Bronson Kaufusi	DE	6-6	285	7/6/91	2	BYU	D3 '16	0	0	0	0
93	Chris Wormley	DE	6-5	300	10/25/93	R	Michigan	D3a '17	0	0	0	0
94	Carl Davis	DT	6-5	321	3/2/92	3	Iowa	D3 '15	0	0	0	0
96	Brent Urban	DE	6-7	300	5/5/91	4	Virginia	D4a '14	16	0	0	0
97	Michael Pierce	DT	6-0	340	11/6/92	2	Samford	FA '16	16	1	0	0
98	Brandon Williams	DT	6-1	340	2/21/89	5	Missouri Southern St.	D3 '13	16	16	0	0
99	Matthew Judon	OLB	6-3	263	8/15/92	2	Grand Valley State	D5 '16	14	0	0	2

Practice Squad

16	Quincy Adebeyejo	WR	6-3	197	5/26/95	R	Mississippi	FA '17	0	0	0	0
33	Tony McRae	CB	5-10	185	5/3/93	1	North Carolina A&T	FA '17	0	0	0	0
34	Alex Collins	RB	5-10	210	8/26/94	2	Arkansas	FA '17	11	0	0	5
38	Jeremy Langford	RB	6-0	211	12/6/91	3	Michigan State	FA '17	12	3	0	4
40	Reggie Porter	CB	5-11	185	7/13/94	R	Utah	FA '17	0	0	0	0
44	Ricky Ortiz	FB	6-0	233	4/15/94	R	Oregon State	FA '17	0	0	0	0
47	Boseko Lokombo	LB	6-2	231	10/15/90	R	Oregon	FA '17	0	0	0	0
76	Maurquice Shakir	G	6-4	313	10/14/93	R	Middle Tennessee State	FA '17	0	0	0	0
68	Matt Skura	C	6-3	313	2/17/93	1	Duke	FA '16	0	0	0	0
81	Ryan Malleck	TE	6-4	249	7/22/93	1	Virginia Tech	FA '17	0	0	0	0

Injured Reserve

6	Tim White	WR	5-10	181	7/15/94	R	Arizona State	FA '17	0	0	0	0
25	Tavon Young	CB	5-9	177	3/14/94	2	Temple	D4a '16	16	11	0	0
26	Maurice Canady	CB	6-1	193	5/26/94	2	Virginia	D6b '16	4	0	0	0
30	Kenneth Dixon	RB	5-10	223	1/21/94	2	Louisiana Tech	D4e '16	12	0	0	4
31	Robertson Daniel	CB	6-1	205	10/1/91	1	BYU	FA '16	1	0	0	0
35	Brandon Boykin	CB	5-10	173	7/13/90	6	Georgia	UFA (CHI) '17	0	0	0	0
45	Brennen Beyer	OLB	6-4	263	11/25/92	1	Michigan	FA '15	1	0	0	1
50	Albert McClellan	LB	6-2	250	6/4/86	7	Marshall	FA '10	16	11	0	0
60	Brandon Kublanow	C	6-2	300	4/5/95	R	Georgia	FA '17	0	0	0	0
65	Nico Siragusa	G	6-4	320	5/10/94	R	San Diego State	D4 '17	0	0	0	0
67	Stephane Nembot	T	6-6	320	12/7/91	2	Colorado	FA '16	0	0	0	0
72	Alex Lewis	G/T	6-6	315	4/21/92	2	Nebraska	D4c '16	10	8	0	6
80	Crockett Gillmore	TE	6-6	266	11/16/91	4	Colorado State	D3b '14	7	5	0	9



POSITIONAL ROSTER

As of Sept. 5

QUARTERBACKS (2)

5 Flacco, JoeQB
15 Mallett, Ryan.QB

WIDE RECEIVERS (6)

10 Moore, Chris. WR/RS
11 Perriman, Breshad. WR
12 Campanaro, Michael. WR/RS
13 Matthews, Chris. WR
17 Wallace, Mike WR
18 Maclin, Jeremy. WR

RUNNING BACKS (3)

28 West, Terrance RB
37 Allen, Javorius RB
39 Woodhead, Danny RB

TIGHT ENDS (4)

82 Watson, Benjamin TE
86 Boyle, Nick TE
87 Williams, Maxx. TE
88 Mayle, Vince TE

OFFENSIVE LINE (8)

61 Bowanko, Luke. C
66 Jensen, Ryan G/C
70 Bergstrom, Tony G
71 Eluemunor, Jermaine G/T
73 Yanda, Marshal G/T
74 Hurst, James T
77 Howard, Austin T
79 Stanley, Ronnie T

SECONDARY (10)

21 Webb, Lardarius DB/RS
22 Smith, Jimmy CB
23 Jefferson, Tony. S
24 Carr, Brandon CB
27 Price, Sheldon CB
29 Humphrey, Marlon. CB
32 Weddle, Eric S
36 Clark, Chuck S
41 Levine Sr., Anthony DB/LB
43 Hill, Jaylen CB

SPECIALISTS (3)

4 Koch, SamP
9 Tucker, Justin.K
46 Cox, Morgan LS

LINEBACKERS (9)

48 Onwuasor, PatrickILB
51 Correa, Kamalei LB
53 Bradley, BamILB
54 Bowser, Tyus OLB
55 Suggs, Terrell. OLB
56 Williams, Tim OLB
57 Mosley, C.J.ILB
90 Smith, Za'Darius OLB
99 Judon, Matthew OLB

DEFENSIVE LINE (8)

42 Ricard, Patrick DL/FB
69 Henry, Willie DT
92 Kaufusi, Bronson. DE
93 Wormley, Chris. DE
94 Davis, Carl DT
96 Urban, Brent DE
97 Pierce, Michael DT
98 Williams, Brandon DT

PRACTICE SQUAD (10)

16 Adeboyejo, Quincy WR
33 McRae, Tony CB
34 Collins, Alex RB
38 Jeremy Langford RB
40 Porter, Reggie CB
44 Ortiz, Ricky. FB
47 Lokombo, Boseko LB
68 Skura, Matt C
76 Shakir, Maurquice G
81 Malleck, Ryan TE

RESERVE / INJURED (13)

6 White, Tim WR
25 Young, Tavon. CB
26 Canady, Maurice. CB
30 Dixon, Kenneth RB
31 Daniel, Robertson CB
35 Boykin, Brandon CB
45 Beyer, Brennen OLB
50 McClellan, Albert LB
60 Kublanow, Brandon C
65 Siragusa, Nico G
67 Nembot, Stephane. T
72 Lewis, Alex G/T
80 Gillmore, Crockett TE

EXEMPT / LEFT SQUAD

64 Urschel, John. G/C

2017 COACHING STAFF

John Harbaugh Head Coach
Jerry Rosburg Special Teams Coordinator / Associate Head Coach
Marty Mornhinweg Offensive Coordinator / Quarterbacks Coach
Dean Pees Defensive Coordinator
Richard Angelo Assistant Offensive Line
Juney Barnett Strength & Conditioning Coach
Andy Bischoff Offensive Assistant
Randy Brown Specialists Coach
Joe Cullen Defensive Line Coach
Joe D'Alessandris Offensive Line Coach
Bobby Engram Wide Receivers Coach

Thomas Hammock Running Backs Coach
Chris Hewitt Secondary Coach
Chris Horton Assistant Special Teams Coach
Mike Macdonald Defensive Backs Coach
Don Martindale Linebackers Coach
Greg Roman Senior Offensive Assistant / Tight Ends Coach
Steve Saunders Director of Performance
Craig Ver Steeg Offensive Assistant / Quarterbacks
Matt Weiss Offensive Assistant
Drew Wilkins Assistant Defensive Line Coach



DEPTH CHART

Updated by Ravens PR staff on Sept. 5

OFFENSE

WR	11	Breshad Perriman	12	Michael Campanaro		
WR	17	Mike Wallace	10	Chris Moore		
WR	18	Jeremy Maclin	13	Chris Matthews		
LT	79	Ronnie Stanley	74	James Hurst		
LG	74	James Hurst	70	Tony Bergstrom		
C	66	Ryan Jensen	61	Luke Bowanko		
RG	73	Marshal Yanda	<u>71</u>	<u>Jermaine Eluemunor</u>		
RT	77	Austin Howard	74	James Hurst		
TE	86	Nick Boyle	82	Benjamin Watson	87	Maxx Williams
QB	5	Joe Flacco	15	Ryan Mallett		88 Vince Mayle
RB	28	Terrance West	39	Danny Woodhead	37	Javorius Allen

DEFENSE

DT	98	Brandon Williams	69	Willie Henry	<u>93</u>	<u>Chris Wormley</u>
NT	97	Michael Pierce	94	Carl Davis	<u>42</u>	<u>Patrick Ricard</u>
DE	96	Brent Urban	92	Bronson Kaufusi		
RUSH	55	Terrell Suggs	90	Za'Darius Smith	<u>56</u>	<u>Tim Williams</u>
MLB	57	C.J. Mosley	<u>53</u>	<u>Bam Bradley</u>		
WLB	51	Kamalei Correa	48	Patrick Onwuasor		
SLB	99	Matthew Judon	<u>54</u>	<u>Tyus Bowser</u>		
LCB	24	Brandon Carr	<u>29</u>	<u>Marlon Humphrey</u>	<u>43</u>	<u>Jaylen Hill</u>
SS	23	Tony Jefferson	41	Anthony Levine Sr.		
FS	32	Eric Weddle	21	Lardarius Webb	<u>36</u>	<u>Chuck Clark</u>
RCB	22	Jimmy Smith	27	Sheldon Price		

SPECIAL TEAMS

P	4	Sam Koch		
K	9	Justin Tucker		
H	4	Sam Koch		
LS	46	Morgan Cox		
KOR	10	Chris Moore	12	Michael Campanaro
PR	12	Michael Campanaro	21	Lardarius Webb

*Injured**

Rookies Underlined

PRONUNCIATION GUIDE

PLAYERS: Quincy Adebayo (add-ah-BOY-joe); Javorius Allen (juh-VAR-us); Michael Campanaro (camp-ah-NAIR-oh); Maurice Canady (CAN-uh-dee); Kamalei Correa (KAH-mah-lay, corr-A-uh); Jermaine Eluemunor (EE-lew-mun-or); Bronson Kaufusi (cow-FOO-see); Sam Koch (Cook); Anthony Levine Sr. (luh-VEEN); Boseko Lokombo (bo-SAY-ko, LO-kom-bo); Stephane Nembot (steff-ON, NAME-bot); Patrick Onwuasor (o-WAH-so); Za'Darius Smith (zuh-DARE-ee-us); Lardarius Webb (lahr-DARE-ee-us); Marshal Yanda (YAWN-da); Tavon Young (TAY-von); **COACHES:** Richard Angulo (an-GOO-low); Andy Bischoff (BISH-off); Joe D'Alessandris (dell-ah-SAN-dress); Marty Mornhinweg (MORNING-wig); Craig Ver Steeg (ver-STEGG)



HOW THE RAVENS ARE BUILT

BY YEAR SIGNED

YEAR	PLAYER	ACQ.
2003	OLB Terrell Suggs	D1a
2006	P Sam Koch	D6a
2007	G/T Marshal Yanda	D3b
2008	QB Joe Flacco	D1
2009	DB Lardarius Webb	D3
2010	LS Morgan Cox <i>LB Albert McClellan [Injured Reserve]</i>	RFA RFA
2011	CB Jimmy Smith	D1
2012	DB/LB Anthony Levine Sr. K Justin Tucker	FA RFA
2013	G/C Ryan Jensen DT Brandon Williams	D6b D3
2014	WR/RS Michael Campanaro <i>TE Crockett Gillmore [Injured Reserve]</i> OL James Hurst LB C.J. Mosley DE Brent Urban	D7 D3b RFA D1 D4a
2015	RB Javorius Allen <i>LB Brennen Beyer [Injured Reserve]</i> TE Nick Boyle DT Carl Davis QB Ryan Mallett WR Chris Matthews WR Breshad Perriman CB Sheldon Price OLB Za'Darius Smith RB Terrance West TE Maxx Williams	D4b RFA D5a D3 FA FA D1 D4a FA D2
2016	<i>CB Maurice Canady [Injured Reserve]</i> OLB Kamalei Correa <i>CB Robertson Daniel [Injured Reserve]</i> RB Kenneth Dixon <i>[Injured Reserve]</i> DT Willie Henry OLB Matthew Judon DE Bronson Kaufusi <i>G/T Alex Lewis [Injured Reserve]</i> TE Vince Mayle WR Chris Moore <i>T Stephane Nembot [Injured Reserve]</i> ILB Patrick Onwuasor T Ronnie Stanley DT Michael Pierce WR Mike Wallace TE Benjamin Watson S Eric Weddle <i>CB Tavon Young [Injured Reserve]</i>	D6b D2 FA D4e D4d D5 D3 D4c WA (Dal.) D4b RFA RFA D1 RFA FA UFA (NO) UFA (SD) D4a
2017	G Tony Bergstrom C Luke Bowanko <i>CB Brandon Boykin [Injured Reserve]</i> LB Bam Bradley CB Brandon Carr S Chuck Clark G Jermaine Eluemunor CB Jaylen Hill T Austin Howard CB Marlon Humphrey S Tony Jefferson <i>G/C Brandon Kublanow [Injured Reserve]</i> WR Jeremy Maclin FB/DL Patrick Ricard <i>G Nice Siragusa [Injured Reserve]</i> <i>WR Tim White [Injured Reserve]</i> OLB Tim Williams RB Danny Woodhead DE Chris Wormley	TR (Ari.) TR (Jax.) UFA (Chi.) RFA UFA (Dal.) D6 D5 RFA FA D1 UFA (Ari.) RFA RFA D4 RFA D3b UFA (SD) D3a

BY DRAFT ROUND

1st ROUND (9)	TEAM	YEAR
OLB Terrell Suggs	Baltimore	2003 (10th)
TE Benjamin Watson	New England	2004 (32nd)
QB Joe Flacco	Baltimore	2008 (18th)
WR Jeremy Maclin	Philadelphia	2009 (19th)
CB Jimmy Smith	Baltimore	2011 (27th)
LB C.J. Mosley	Baltimore	2014 (17th)
WR Breshad Perriman	Baltimore	2015 (26th)
T Ronnie Stanley	Baltimore	2016 (6th)
CB Marlon Humphrey	Baltimore	2017 (16th)
2nd ROUND (3)		
S Eric Weddle	San Diego	2007
TE Maxx Williams	Baltimore	2015
OLB Kamalei Correa	Baltimore	2016
3rd ROUND (11)		
G/T Marshal Yanda	Baltimore	2007
WR Mike Wallace	Pittsburgh	2009
CB/RS Lardarius Webb	Baltimore	2009
QB Ryan Mallett	New England	2011
G Tony Bergstrom	Oakland	2012
DT Brandon Williams	Baltimore	2013
<i>TE Crockett Gillmore [Injured Reserve]</i>	<i>Baltimore</i>	<i>2014</i>
RB Terrance West	Cleveland	2014
DT Carl Davis	Baltimore	2015
DE Bronson Kaufusi	Baltimore	2016
DE Chris Wormley	Baltimore	2017
OLB Tim Williams	Baltimore	2017
4th ROUND (6)		
<i>CB Brandon Boykin [Injured Reserve]</i>	<i>Philadelphia</i>	<i>2012</i>
DE Brent Urban	Baltimore	2014
TE Vince Mayle	Cleveland	2015
OLB Za'Darius Smith	Baltimore	2015
RB Javorius Allen	Baltimore	2015
DT Willie Henry	Baltimore	2016
<i>RB Kenneth Dixon [Injured Reserve]</i>	<i>Baltimore</i>	<i>2016</i>
<i>G/T Alex Lewis [Injured Reserve]</i>	<i>Baltimore</i>	<i>2016</i>
WR Chris Moore	Baltimore	2016
<i>CB Tavon Young [Injured Reserve]</i>	<i>Baltimore</i>	<i>2016</i>
<i>G Nico Siragusa [Injured Reserve]</i>	<i>Baltimore</i>	<i>2017</i>
5th ROUND (4)		
CB Brandon Carr	Kansas City	2008
TE Nick Boyle	Baltimore	2015
OLB Matthew Judon	Baltimore	2016
G Jermaine Eluemunor	Baltimore	2017
6th ROUND (4)		
P Sam Koch	Baltimore	2006
OL Ryan Jensen	Baltimore	2013
C Luke Bowanko	Jacksonville	2014
<i>CB Maurice Canady [Injured Reserve]</i>	<i>Baltimore</i>	<i>2016</i>
S Chuck Clark	Baltimore	2017
7th ROUND (1)		
WR/RS Michael Campanaro	Baltimore	2014
UNDRAFTED (14)		
RB Danny Woodhead	NY Jets	2009
LS Morgan Cox	Baltimore	2010
DB Anthony Levine Sr.	Green Bay	2010
T Austin Howard	Philadelphia	2010
<i>LB Albert McClellan [Injured Reserve]</i>	<i>Baltimore</i>	<i>2010</i>
WR Chris Matthews	Cleveland	2011
K Justin Tucker	Baltimore	2012
S Tony Jefferson	Arizona	2013
CB Sheldon Price	Indianapolis	2013
OL James Hurst	Baltimore	2014
<i>LB Brennen Beyer [Injured Reserve]</i>	<i>Baltimore</i>	<i>2015</i>
<i>CB Robertson Daniel [Injured Reserve]</i>	<i>Oakland</i>	<i>2015</i>
<i>T Stephane Nembot [Injured Reserve]</i>	<i>Baltimore</i>	<i>2016</i>
ILB Patrick Onwuasor	Baltimore	2016
DT Michael Pierce	Baltimore	2016
LB Bam Bradley	Baltimore	2017
CB Jaylen Hill	Baltimore	2017
<i>G/C Brandon Kublanow [Injured Reserve]</i>	<i>Baltimore</i>	<i>2017</i>
FB/DL Patrick Ricard	Baltimore	2017
<i>WR Tim White [Injured Reserve]</i>	<i>Baltimore</i>	<i>2017</i>

2017 TRANSACTIONS

- **Jan. 2:** Signed WR Kenny Bell, G Jarell Broxton, RB Stephen Houston, G Jarrod Pughsley, C Matt Skura and QB Dustin Vaughan to reserve future contracts.
- **Jan. 4:** Signed CB Robertson Daniel to a reserve future contract.
- **Jan. 31:** Signed DB Otha Foster and LB Boseko Lokombo to reserve future contracts.
- **March 7:** Terminated the contracts of vested veterans S Kendrick Lewis and CB Shareece Wright.
- **March 8:** Terminated the contract of vested veteran OLB Elvis Dumervil.
- **March 10:** Terminated the contract of vested veteran DB Lardarius Webb; Signed unrestricted free agents **S Tony Jefferson** and **RB Danny Woodhead**.
- **Marh 13:** Re-signed unrestricted free agents DB/LB Anthony Levine Sr. and NT Brandon Williams.
- **March 15:** Re-signed unrestricted free agent QB Ryan Mallett; Traded C Jeremy Zuttah and a 2017 sixth-round pick (198th overall) to San Francisco in exchange for a for a 2017 sixth-round choice (186th overall).
- **March 20:** Signed unrestricted free agent **CB Brandon Carr**.
- **April 4:** Traded DT Timmy Jernigan and the 99th-overall selection (a third-round compensatory choice) in the 2017 NFL Draft to the Philadelphia Eagles in exchange for the 74th pick in the 2017 draft.
- **April 6:** Re-signed restricted free agent WR/RS Michael Campanaro.
- **April 11:** Re-signed free agent DB Lardarius Webb.
- **April 19:** Re-signed restricted free agents T James Hurst and G/C Ryan Jensen; Re-signed exclusive rights free agent WR Chris Matthews.
- **April 25:** Re-signed exclusive rights free agent OLB Brennen Beyer.
- **April 26:** Re-signed exclusive rights free agents WR/RS Keenan Reynolds and G De'Ondre Wesley.
- **May: 2** Waived LB Cavellis Luckett; Signed 2017 NFL Draft choices **OLB Tyus Bowser**, **S Chuck Clark**, **G/T Jermaine Eluemunor**, **CB Marlon Humphrey** and **G Nico Siragusa**; Signed undrafted rookie free agents **P Kenny Allen**, **WR Quincy Adebeyejo**, **WR C.J. Board**, **ILB Bam Bradley**, **DE Omarius Bryant**, **CB Carlos Davis**, **S Daniel Henry**, **C Brandon Kublanow**, **RB Taquan Mizzell**, **FB Ricky Ortiz**, **WR Tim Patrick**, **ILB Donald Payne**, **DE Patrick Ricard**, **G Maurquice Shakir**, **QB Zach Terrell** and **WR Tim White**.
- **May 8:** Re-signed restricted free agent RB Terrance West and exclusive rights free agent CB Sheldon Price; Waived DE Omarius Bryant, RB Stephen Houston and QB Zach Terrell.
- **May 9:** Re-signed exclusive rights free agent LB Patrick Onwuasor.
- **May 12:** Re-signed exclusive rights free agent LB Lamar Louis.
- **May 15:** Signed undrafted rookie free agents **LB Randy Allen**, **WR Aaron Bailey**, **CB Jaylen Hill** and **T Roubbens Joseph**.
- **May 18:** Signed 2017 NFL Draft choices **OLB Tim Williams** and **DE Chris Wormley**.
- **June 5:** Terminated the contract of vested veteran (failed physical) CB Kyle Arrington; Signed free agent **CB Brandon Boykin** and **Al-Hajj Shabazz**.
- **June 6:** Waived (injured) CB Carlos Davis, who reverted to Injured Reserve; Signed free agent **TE Ryan Malleck**.
- **June 7:** Terminated the contract of vested veteran TE Dennis Pitta (injury waiver); Signed free agent **TE Barrett Burns**.
- **June 8:** Waived (injury settlement) CB Carlos Davis.
- **June 13:** Waived TE Barrett Burns; Signed free agent **WR Jeremy Maclin**.
- **July 19:** Placed WR Aaron Bailey and DE Patrick Ricard on Active/Physically Unable to Perform; Waived (injured) DB Daniel Henry, who reverted to Injured Reserve.
- **July 21:** Placed WR/RS Michael Campanaro and CB Tavon Young on Active/Physically Unable to Perform; Waived (injured) WR Aaron Bailey, who reverted to Injured Reserve; Signed free agents **CB Reggie Porter** and **WR Griff Whalen**.
- **July 24:** Waived (injury settlement) DB Daniel Henry.
- **July 26:** Signed free agent **RB Bobby Rainey**; Activated DE Patrick Ricard from Active/Physically Unable to Perform.
- **July 28:** Placed G/C John Urschel on the Exempt/Left Squad list; Signed free agent **QB David Olson**; Waived (injury settlement) WR Aaron Bailey.
- **July 30:** Waived WR Tim Patrick and signed free agent **TE Larry Donnell**.
- **July 31:** Waived QB David Olson and signed free agent **QB Josh Woodrum**; Activated WR/RS Michael Campanaro from Active Physically Unable to Perform.
- **Aug. 4:** Waived (injured) C Brandon Kublanow and signed rookie free agent **C Derrick Nelson**; Waived (injured) TE Crockett Gillmore and signed free agent **T Austin Howard**; Gillmore and Kublanow both reverted to Injured Reserve.
- **Aug. 7:** Waived (injured) CB Al-Hajj Shabazz, who reverted to Injured Reserve but then reached an injury settlement, and signed free agent **CB Trevin Wade**.
- **Aug. 14:** Waived QB Dustin Vaughn and signed free agent **QB Thaddeus Lewis**.
- **Aug. 18:** Waived (injured) WR Kenny Bell, who later reached an injury settlement, and re-signed **G/C Jeremy Zuttah**.
- **Aug. 20:** Waived LB Lamar Louis.
- **Aug. 28:** Signed **LS Taybor Pepper**.
- **Sept. 1:** Waived the following players: P/K Kenny Allen, LB Randy Allen, WR C.J. Board, G Jarrell Broxton, DB Otha Foster, T Roubbens Joseph, C Derrick Nelson, LS Taybor Pepper, G Jarrod Pughsley, WR/RS Keenan Reynolds, FB/RB Lorenzo Taliaferro and G/T De'Ondre Wesley; Terminated the contracts of vested veterans: TE Larry Donnell, QB Thaddeus Lewis, RB Bobby Rainey, CB Trevin Wade, WR Griff Whalen and G/C Jeremy Zuttah; Placed RB Kenneth Dixon, G/T Alex Lewis, LB Albert McClellan, G Nico Siragusa, WR Tim White and CB Tavon Young on Injured Reserve; Traded a 2018 conditional seventh-round pick to Arizona in exchange for G/C Tony Bergstrom.
- **Sept. 2:** Waived the following players: WR Quincy Adebeyejo, LB Boseko Lokombo, TE Ryan Malleck, WR Chris Matthews, RB Taquan Mizzell, FB Ricky Ortiz, ILB Donald Payne, CB Reggie Porter, G Maurquice Shakir, G/C Matt Skura and QB Josh Woodrum; Waived (injured) OLB Brennen Beyer, CB Robertson Daniel and T Stephane Nembot (who all revertd to Injured Reserve); Placed CB Brandon Boykin on Injured Reserve; Traded an undisclosed draft pick to Jacksonville in exchange for C Luke Bowanko.
- **Sept. 3:** Signed the following players to the practice squad: WR Quincy Adebeyejo, LB Boseko Lokombo, TE Ryan Malleck, FB Ricky Ortiz, CB Reggie Porter and G Maurquice Shakir.
- **Sept. 4:** Placed CB Maurice Canady on Injured Reserve; Re-signed WR Chris Matthews.
- **Sept. 5:** Signed **RB Alex Collins**, **CB Tony McRae** and G/C Matt Skura to the practice squad.

(Bold denotes first time player has joined the Ravens.)



2017 PRESEASON STATISTICS

WON 4, LOST 0

08/10 W 23- 3	Washington	70,469
08/17 W 31- 7	at Miami	64,464
08/26 W 13- 9	Buffalo	70,229
08/31 W 14-13	at New Orleans	73,097

TOTAL FIRST DOWNS	65	54
Rushing	27	15
Passing	32	28
Penalty	6	11
3rd Down: Made/Att	25/65	16/60
3rd Down Pct.	38.5	26.7
4th Down: Made/Att	3/7	2/4
4th Down Pct.	42.9	50.0
POSSESSION AVG.	33:56	26:04
TOTAL NET YARDS	1084	825
Avg. Per Game	271.0	206.3
Total Plays	267	241
Avg. Per Play	4.1	3.4
NET YARDS RUSHING	468	267
Avg. Per Game	117.0	66.8
Total Rushes	150	87
NET YARDS PASSING	616	558
Avg. Per Game	154.0	139.5
Sacked/Yards Lost	6/49	8/44
Gross Yards	665	602
Att./Completions	111/68	146/68
Completion Pct.	61.3	46.6
Had Intercepted	2	3
PUNTS/AVERAGE	24/46.2	34/43.3
NET PUNTING AVG.	24/42.8	34/37.3
PENALTIES/YARDS	38/324	34/287
FUMBLES/BALL LOST	8/2	11/3
TOUCHDOWNS	8	3
Rushing	4	2
Passing	4	1
Returns	0	0

* SCORE BY PERIODS	Q1	Q2	Q3	Q4	OT	PTS
TEAM	17	26	22	16	0	81
OPPONENTS	0	21	6	5	0	32

* SCORING	TD-Ru-Pa-Rt	K-PAT	FG	S	PTS
Tucker	0 0 0 0	4/4	7/7	0	25
Woodrum	2 2 0 0			0	12
Donnell	1 0 1 0			0	8
K. Allen	0 0 0 0	3/3	1/2	0	6
Mizzell	1 0 1 0			0	6
Moore	1 0 1 0			0	6
Rainey	1 1 0 0			0	6
West	1 1 0 0			0	6
White	1 0 1 0			0	6
TEAM	8 4 4 0	7/7	8/9	0	81
OPPONENTS	3 2 1 0	3/3	3/5	1	32

2-Pt Conv: Donnell, TEAM 1-1, OPP 0-0
SACKS: Clark 1, Foster 1, Judon 1, Kaufusi 1, Levine 1, Urban 1, T. Williams 1, (group) 1, TEAM 8, OPP 6
FUM/LOST: T. Lewis 2/1, Woodrum 2/0, Mizzell 1/0, Reynolds 1/1, Wallace 1/0, West 1/0

* RUSHING	No.	Yds	Avg	Long	TD
Mizzell	40	126	3.2	16	0
J. Allen	30	86	2.9	14	0
Rainey	17	75	4.4	23	1
Woodrum	16	42	2.6	14t	2
West	16	38	2.4	18	1
T. Lewis	6	35	5.8	15	0
Taliaferro	15	31	2.1	9	0
Campanaro	1	11	11.0	11	0
Ortiz	3	8	2.7	3	0
White	1	8	8.0	8	0
Mallett	1	5	5.0	5	0
Maclin	1	4	4.0	4	0
Moore	1	4	4.0	4	0
Woodhead	1	2	2.0	2	0
Koch	1	-7	-7.0	-7	0
TEAM	150	468	3.1	23	4
OPPONENTS	87	267	3.1	16	2

* RECEIVING	No.	Yds	Avg	Long	TD
Mizzell	12	90	7.5	18	1
Campanaro	7	70	10.0	18	0
J. Allen	7	30	4.3	11	0
Moore	5	35	7.0	11	1
Matthews	4	81	20.3	37	0
Whalen	4	32	8.0	10	0
Ortiz	4	21	5.3	8	0
M. Williams	3	51	17.0	40	0
Wallace	3	40	13.3	19	0
Adeboyejo	3	31	10.3	14	0
Donnell	3	4	1.3	2	1
Board	2	56	28.0	36	0
Rainey	2	24	12.0	13	0
Mayle	2	19	9.5	17	0
West	2	12	6.0	6	0
White	1	33	33.0	33t	1
Watson	1	11	11.0	11	0
Boyle	1	10	10.0	10	0
Malleck	1	10	10.0	10	0
Maclin	1	5	5.0	5	0
TEAM	68	665	9.8	40	4
OPPONENTS	68	602	8.9	31	1

* INTERCEPTIONS	No.	Yds	Avg	Long	TD
Hill	2	12	6.0	12	0
Davis	1	10	10.0	10	0
TEAM	3	22	7.3	12	0
OPPONENTS	2	0	0.0	0	0

* PUNTING	No.	Yds	Avg	Net	TB	In	Lg	B
K. Allen	13	593	45.6	40.5	0	5	62	0
Koch	11	516	46.9	45.5	0	9	61	0
TEAM	24	1109	46.2	42.8	0	14	62	0
OPPONENTS	34	1471	43.3	37.3	3	10	59	1

* PUNT RETURNS	Ret	FC	Yds	Avg	Long	TD
Campanaro	5	2	47	9.4	17	0
Reynolds	4	3	60	15.0	46	0
Whalen	3	0	17	5.7	7	0
Rainey	1	2	9	9.0	9	0
White	1	2	9	9.0	9	0
TEAM	14	9	142	10.1	46	0
OPPONENTS	12	7	83	6.9	17	0

* KICKOFF RETURNS	No.	Yds	Avg	Long	TD
Mizzell	2	45	22.5	28	0
White	2	20	10.0	10	0
Moore	1	13	13.0	13	0
Z. Smith	1	0	0.0	0	0
Whalen	1	36	36.0	36	0
TEAM	7	114	16.3	36	0
OPPONENTS	16	290	18.1	33	0

* FIELD GOALS	1-19	20-29	30-39	40-49	50+
Tucker	0/0	2/2	1/1	2/2	2/2
K. Allen	0/0	0/0	0/0	1/1	0/1
TEAM	0/0	2/2	1/1	3/3	2/3
OPPONENTS	0/0	1/1	0/0	2/3	0/1

Tucker: (37G,59G,21G)(52G,27G,41G)(40G)() **K. Allen:** () () (40G)(52N) **TEAM:** (37G,59G,21G)(52G,27G,41G)(40G,40G)(52N) **OPP:** (49G)() () (49B,28G,48G,59N)

* PASSING	Att	Cmp	Yds	Cmp%	Yds/Att	TD	TD%	Int	Int%	LG	SK/Lost	Rating
Mallett	58	31	248	53.4	4.28	2	3.4	2	3.4	19	1/0	61.6
Woodrum	36	25	321	69.4	8.92	2	5.6	0	0.0	40	0/0	115.6
T. Lewis	16	11	86	68.8	5.38	0	0.0	0	0.0	18	2/31	81.8
Vaughan	1	1	10	100.0	10.00	0	0.0	0	0.0	10	3/18	108.3
TEAM	111	68	665	61.3	5.99	4	3.6	2	1.8	40	6/49	82.6
OPPONENTS	146	68	602	46.6	4.12	1	0.7	3	2.1	31	8/44	51.8



2017 PRESEASON DEFENSIVE STATISTICS

from Press Box Stats

Name	Total	Solo	Assists	Sacks	Yds.	INT	Yds.	PD	FF	FR
Clark, Chuck	13	8	5	1	1	0	0	0	0	0
Bowser, Tyus	11	10	1	0	0	0	0	0	0	0
Bradley, Bam	11	7	4	0	0	0	0	2	0	0
Payne, Donald	11	8	3	0	0	0	0	0	0	0
Onwuasor, Patrick	9	7	2	0	0	0	0	1	1	2
Hill, Jaylen	8	8	0	0	0	2	12	5	0	0
Foster, Otha	7	7	0	1	9	0	0	0	0	0
Henry, Willie	7	5	2	0	0	0	0	1	0	0
Urban, Brent	7	6	1	1	0	0	0	0	2	0
Judon, Matthew	6	6	0	1	6	0	0	2	0	0
Kaufusi, Bronson	6	6	0	1	6	0	0	1	0	0
Pierce, Michael	5	4	1	0	0	0	0	0	0	0
Ricard, Patrick	5	3	2	0	0	0	0	0	0	0
Wade, Trevin	5	4	1	0	0	0	0	3	0	0
Williams, Brandon	5	4	1	0	0	0	0	1	0	0
Williams, Tim	5	5	0	1	7	0	0	2	0	0
Daniel, Robertson	4	4	0	0	0	0	0	0	0	0
Humphrey, Marlon	4	4	0	0	0	0	0	1	1	0
Lokombo, Boseko	4	2	2	0	0	0	0	1	0	0
Porter, Reggie	4	4	0	0	0	0	0	3	0	0
Wormley, Chris	4	2	2	0	0	0	0	0	0	0
Bever, Brennan	3	3	0	0	0	0	0	0	0	0
Carr, Brandon	3	3	0	0	0	0	0	1	0	0
Correa, Kamalei	3	3	0	0	0	0	0	0	0	0
Davis, Carl	3	1	2	0	0	1	10	3	0	0
Mosley, C.J.	3	2	1	0	0	0	0	1	0	0
Smith, Za'Darius	3	3	0	0	0	0	0	0	0	0
Webb, Lardarius	3	3	0	0	0	0	0	0	0	0
Levine Sr., Anthony	2	2	0	1	8	0	0	0	0	0
Weddle, Eric	2	2	0	0	0	0	0	0	0	0
Allen, Randy	1	1	0	0	0	0	0	0	0	0
Boykin, Brandon	1	1	0	0	0	0	0	0	0	0
Jefferson, Tony	1	1	0	0	0	0	0	0	0	0
McClellan, Albert	1	1	0	0	0	0	0	0	0	0
Price, Sheldon	2	0	2	0	0	0	0	0	0	0
Smith, Jimmy	1	1	0	0	0	0	0	1	0	0
Suggs, Terrell	1	1	0	0	0	0	0	2	0	0
Team Sack	1	1	0	1	7	0	0	0	0	0
Totals	174	143	32	8	44	3	22	31	4	2



2017 PRESEASON SPECIAL TEAMS TACKLES

from Press Box Stats

Name	Total	Solo	Assists	FF	FR	Blocked Kicks
Bradley, Bam	6	6	0	0	0	0
Payne, Donald	4	4	0	1	0	0
Onwuasor, Patrick	3	3	0	0	0	0
Correa, Kamalei	2	2	0	0	0	0
Porter, Reggie	2	2	0	0	0	0
Allen, Buck	1	1	0	0	0	0
Allen, Randy	1	1	0	0	0	0
Board, C.J.	1	1	0	0	0	0
Clark, Chuck	1	1	0	0	0	0
Daniel, Robertson	1	1	0	0	0	0
Foster, Otha	1	1	0	0	0	0
Hill, Jaylen	1	1	0	0	0	0
Judon, Matthew	1	1	0	0	0	0
Lokombo, Boseko	1	1	0	0	0	0
Mayle, Vince	1	1	0	0	0	0
Moore, Chris	1	1	0	0	0	0
Reynolds, Keenan	1	1	0	0	1	0
Tucker, Justin	1	1	0	0	1	0
Matthews, Chris	0	0	0	0	0	1
Ricard, Patrick	0	0	0	0	0	1
Totals	30	30	0	1	2	2



2017 PRESEASON SINGLE-GAME BESTS

- Tackles:** 9 by Donald Payne at NO (8/31)
- Sacks:** 1 by seven different players; last by Chuck Clark at NO (8/31)
- Interceptions:** 1 by Carl Davis at NO (8/31) & Jaylen Hill vs. Buf. (8/26) and vs. Was. (8/10)
- Passes Defensed:** 2 by five different players; last by Carl Davis, Reggie Porter and Trevin Wade at NO (8/31)
- Forced Fumbles:** 2 by Brent Urban vs. Was. (8/10)
- Fumble Recoveries:** 1 by Patrick Onwuasor at NO (8/31) and vs. Buf. (8/26)
- Special Teams Tackles:** 3 by Bam Bradley at NO (8/31) and Patrick Onwuasor vs. Was. (8/10)



2016 STATISTICS

WON 8, LOST 8

09/11	W 13- 7	Buffalo	71,104
09/18	W 25-20	at Cleveland	67,431
09/25	W 19-17	at Jacksonville	60,127
10/02	L 27-28	Oakland	71,152
10/09	L 10-16	Washington	71,318
10/16	L 23-27	at NY Giants	78,487
10/23	L 16-24	at NY Jets	78,160
11/06	W 21-14	Pittsburgh	71,286
11/10	W 28- 7	Cleveland	70,921
11/20	L 17-27	at Dallas	93,056
11/27	W 19-14	Cincinnati	70,903
12/04	W 38- 6	Miami	70,916
12/12	L 23-30	at New England	66,829
12/18	W 27-26	Philadelphia	71,223
12/25	L 27-31	at Pittsburgh	66,276
01/01	L 10-27	at Cincinnati	54,944

	Balt.	Opp.
TOTAL FIRST DOWNS	316	294
Rushing	79	74
Passing	205	190
Penalty	32	30
3rd Down: Made/Att	86/233	75/214
3rd Down Pct.	36.9	35.0
4th Down: Made/Att	8/19	11/16
4th Down Pct.	42.1	68.8
POSSESSION AVG.	30:46	29:14
TOTAL NET YARDS	5563	5154
Avg. Per Game	347.7	322.1
Total Plays	1079	993
Avg. Per Play	5.2	5.2
NET YARDS RUSHING	1463	1430
Avg. Per Game	91.4	89.4
Total Rushes	367	384
NET YARDS PASSING	4100	3724
Avg. Per Game	256.3	232.8
Sacked/Yards Lost	33/243	31/223
Gross Yards	4343	3947
Att./Completions	679/439	578/369
Completion Pct.	64.7	63.8
Had Intercepted	16	18
PUNTS/AVERAGE	80/45.8	91/44.9
NET PUNTING AVG.	80/39.9	91/40.5
PENALTIES/YARDS	125/1111	95/900
FUMBLES/BALL LOST	19/7	26/10
TOUCHDOWNS	32	39
Rushing	10	10
Passing	20	28
Returns	2	1

* SCORE BY PERIODS	Q1	Q2	Q3	Q4	OT	PTS
TEAM	93	82	62	106	0	343
OPPONENTS	73	79	60	109	0	321

* SCORING	TD-Ru	Pa-Rt	PAT	FG	S	PTS
Tucker	0	0	0	27/27	38/39	0 141
West	6	5	1	0	0	36
S. Smith	5	0	5	0	0	34
Wallace	4	0	4	0	0	26
Dixon	3	2	1	0	0	18
Perriman	3	0	3	0	0	18
Flacco	2	2	0	0	0	12
Moore	2	0	0	2	0	12
Pitta	2	0	2	0	0	12
Waller	2	0	2	0	0	12
Juszczyk	1	1	0	0	0	8
Aiken	1	0	1	0	0	6
Gillmore	1	0	1	0	0	6
Young	0	0	0	0	0	2
TEAM	32	10	20	2	27/27	38/39 0 343
OPPONENTS	39	10	28	1	33/36	16/22 2 321

2-Pt Conv: S. Smith 2, Juszczyk, Wallace, TEAM 4-5, OPPONENTS 1-3

SACKS: Suggs 8, Jernigan 5, Judon 4, Dumervil 3, Pierce 2, Urban 2, Guy 1, McClellan 1, Powers 1, Z. Smith 1, Webb 1, Weddle 1, B. Williams 1, **TEAM 31, OPPONENTS 33**

FUM/LOST: Flacco 5/3, Hester 5/1, West 2/0, Cox 1/0, Dixon 1/0, Jernigan 1/1, Moore 1/0, Mosley 1/1, Pitta 1/1, Wallace 1/0

* RUSHING	No.	Yds	Avg	Long	TD
West	193	774	4.0	41	5
Dixon	88	382	4.3	20	2
Forsett TM	31	98	3.2	11	0
Campanaro	3	72	24.0	39	0
Flacco	21	58	2.8	16	2
Allen	9	34	3.8	7	0
Wallace	5	31	6.2	13	0
Juszczyk	5	22	4.4	10t	1
Moore	3	19	6.3	10	0
Perriman	1	2	2.0	2	0
Taliaferro	1	0	0.0	0	0
Mallett	5	-6	-1.2	-1	0
Koch	2	-23	-11.5	0	0
TEAM	367	1463	4.0	41	10

OPPONENTS	384	1430	3.7	85t	10
-----------	-----	------	-----	-----	----

* RECEIVING	No.	Yds	Avg	Long	TD
Pitta	86	729	8.5	30	2
Wallace	72	1017	14.1	95t	4
S. Smith	70	799	11.4	52t	5
Juszczyk	37	266	7.2	40	0
West	34	236	6.9	17	1
Perriman	33	499	15.1	53t	3
Dixon	30	162	5.4	16	1
Aiken	29	328	11.3	29	1
Forsett TM	11	36	3.3	10	0
Waller	10	85	8.5	15	2
Gillmore	8	71	8.9	22	1
Moore	7	46	6.6	13	0
Boyle	6	44	7.3	20	0
Allen	3	15	5.0	8	0
Taliaferro	3	10	3.3	8	0
TEAM	439	4343	9.9	95t	20
OPPONENTS	369	3947	10.7	79t	28

* INTERCEPTIONS	No.	Yds	Avg	Long	TD
Weddle	4	92	23.0	53	0
Mosley	4	40	10.0	28	0
Orr	3	23	7.7	14	0
Young	2	22	11.0	16	0
Powers	2	1	0.5	1	0
Lewis-Harris LG	1	11	11.0	11	0
W. Davis	1	0	0.0	0	0
Jernigan	1	0	0.0	0	0
Webb	1	0	0.0	0	0
TEAM	18	178	9.9	53	0
OPPONENTS	16	169	10.6	51	0

* PUNTING	No.	Yds	Avg	Net	TB	In	Lg	B
Koch	80	3665	45.8	39.9	5	37	68	0
TEAM	80	3665	45.8	39.9	5	37	68	0
OPPONENTS	91	4089	44.9	40.5	8	31	63	1

* PUNT RETURNS	Ret	FC	Yds	Avg	Long	TD
Hester	25	15	180	7.2	28	0
Campanaro	5	3	63	12.6	17	0
Webb	2	3	3	1.5	3	0
TEAM	32	21	246	7.7	28	0
OPPONENTS	33	14	375	11.4	85t	1

* KICKOFF RETURNS	No.	Yds	Avg	Long	TD
Hester	19	466	24.5	60	0
Moore	7	162	23.1	34	0
Boyle	1	0	0.0	0	0
Webb	1	8	8.0	8	0
TEAM	28	636	22.7	60	0
OPPONENTS	27	559	20.7	45	0

* FIELD GOALS	1-19	20-29	30-39	40-49	50+
Tucker	0/0	4/4	10/11	14/14	10/10
TEAM	0/0	4/4	10/11	14/14	10/10
OPPONENTS	0/0	9/9	5/5	2/4	0/4

Tucker: (50G, 37G) (52G, 49G, 41G) (43G, 42G, 37G, 53G) (24G, 43G) (31G) (23G, 39G, 35G) (50G, 49G, 44G) (49G, 42G) (25G, 40G) (46G) (52G, 57G, 54G, 36G) (55G) (34B, 50G, 38G, 37G) (53G, 47G) (41G, 38G, 46G, 23G) (30G) **OPP:** (49N) (52N) (49G, 52B) () (56N, 27G) (21G, 31G) (22G, 51B) () () (30G, 21G) (23G, 36G) (46N) () (45G, 34G, 27G, 29G) (36G) (23G, 24G)

* PASSING	Att	Cmp	Yds	Cmp%	Yds/Att	TD	TD%	Int	Int%	Long	SK/Lost	Rating
Flacco	672	436	4317	64.9	6.42	20	3.0	15	2.2	95t	33/243	83.5
Mallett	6	3	26	50.0	4.33	0	0.0	1	16.7	12	0/0	22.2
Tucker	1	0	0	0.0	0.00	0	0.0	0	0.0	---	0/0	39.6
TEAM	679	439	4343	64.7	6.40	20	2.9	16	2.4	95t	33/243	82.6
OPPONENTS	578	369	3947	63.8	6.83	28	4.8	18	3.1	79t	31/223	86.9



2016 DEFENSIVE STATISTICS

from Press Box Stats

Name	Total	Solo	Assists	Sacks	Yds.	INT	Yds.	PD	FF	FR
Orr, Zach	130	89	41	0	0	3	23	5	1	2
Mosley, C.J.	92	56	36	0	0	4	40	8	1	0
Weddle, Eric	89	48	41	1	5	4	92	13	1	0
Webb, Lardarius	73	59	14	1	10	1	0	5	0	0
McClellan, Albert	52	31	21	1	2	0	0	0	0	0
Williams, Brandon	51	34	17	1	3	0	0	1	0	0
Wright, Shareece	50	42	8	0	0	0	0	6	0	0
Young, Tavon	50	41	9	0	0	2	22	8	0	1
Pierce, Michael	35	19	16	2	9	0	0	1	0	0
Suggs, Terrell	35	28	7	8	62	0	0	4	3	0
Powers, Jerraud	33	26	7	1	11	2	1	5	0	0
Smith, Jimmy	32	29	3	0	0	0	0	4	0	0
Jernigan, Timmy	31	16	15	5	36	1	0	3	0	1
Guy, Lawrence	28	14	14	1	9	0	0	0	1	1
Judon, Matthew	27	12	15	4	34	0	0	2	0	1
Smith, Za'Darius	20	10	10	1	9	0	0	1	1	0
Dumervil, Elvis	11	9	2	3	24	0	0	0	2	1
Onwuasor, Patrick	10	1	9	0	0	0	0	0	0	0
Urban, Brent	10	7	3	2	9	0	0	2	0	0
Levine Sr., Anthony	7	4	3	0	0	0	0	1	0	0
Davis, Will	4	1	3	0	0	1	0	1	0	0
Beyer, Brennen	3	2	1	0	0	0	0	0	0	0
Correa, Kamalei	3	2	1	0	0	0	0	1	1	0
Lewis-Harris, Chris	1	0	1	0	0	0	0	0	0	0
Lewis, Kendrick	1	1	0	0	0	0	0	0	0	0
Elam, Matt	1	1	0	0	0	0	0	0	0	0
Moore, Chris	0	0	0	0	0	0	0	0	0	1*
Totals	879	582	297	31	223	18	178	71	11	8

*Recovered a muffed snap on a punt for a TD at NYJ (10/23)



2016 SPECIAL TEAMS TACKLES

from Press Box Stats

Name	Total	Solo	Assists	FF	FR	Blocked	
						Kicks	
Onwuasor, Patrick	10	8	2	1	0	0	0
Waller, Darren	6	6	0	0	0	0	0
Lewis, Kendrick	5	5	0	1	0	0	0
Juszczyk, Kyle	4	3	1	0	0	0	0
Levine Sr., Anthony	4	3	1	0	0	0	0
Moore, Chris	4	3	1	0	1	0	0
Elam, Matt	3	3	0	0	0	0	0
Huff, Marqueston	3	3	0	0	1	0	0
McClellan, Albert	3	3	0	0	0	0	0
Orr, Zach	3	3	0	0	0	0	0
Young, Tavon	3	3	0	0	0	0	0
Aiken, Kamar	2	2	0	0	0	0	0
Boyle, Nick	2	2	0	0	0	0	0
Canady, Maurice	2	2	0	0	0	0	0
Carter, Chris	2	2	0	0	0	0	0
Wright, Shareece	2	2	0	0	1	0	0
Correa, Kamalei	1	1	0	0	0	0	0
Cox, Morgan	1	1	0	0	0	0	0
Hester Sr., Devin	1	1	0	0	0	0	0
Koch, Sam	1	1	0	0	0	0	0
Williams, Maxx	1	1	0	0	0	0	0
Allen, Javorius	0	0	0	0	0	1	1
Guy, Lawrence	0	0	0	0	0	1	1
Urban, Brent	0	0	0	0	0	1	1
Williams, Brandon	0	0	0	0	0	1	1
Totals	63	58	5	2	3	4	4



2016 SINGLE-GAME BESTS

- Tackles:** 13 by C.J. Mosley vs. Phi. (12/18) & Zach Orr vs. Mia. (12/4) and at NYG (10/16)
- Sacks:** 2 by Matthew Judon at NYJ (10/23) & Terrell Suggs vs. Cin. (11/27) and at Jax. (9/25)
- Interceptions:** 1 by eight different players; last by C.J. Mosley and Zach Orr at Pit. (12/25)
- Passes Defensed:** 2 by nine different players; last by Zach Orr at Pit. (12/25)
- Forced Fumbles:** 2 by Terrell Suggs vs. Cin. (11/27)
- Fumble Recoveries:** 1 by seven different players; last by Elvis Dumervil and Lawrence Guy vs. Cin. (11/27)
- Special Teams Tackles:** 3 by Tavon Young at Jax. (9/25)

BALTIMORE RAVENS 2016 REGULAR SEASON GAME BY GAME OFFENSIVE STATISTICS

Game	9/11 vs. Buf.	9/18 at Cle.	9/25 at Jax.	10/2 vs. Oak.	10/9 vs. Was.	10/16 at NYG	10/23 at NYJ	11/6 vs. Pit.	11/10 vs. Cle.	11/20 at Dal.	11/27 vs. Cin.	12/4 vs. Mia.	12/12 at NE	12/18 vs. Phi.	12/25 at Pit.	1/1/17 at Cin.
Points	13	25	19	27	10	23	16	21	28	17	19	38	23	27	27	10
1st Qtr	3	2	7	0	7	10	10	7	0	7	10	14	0	10	3	3
2nd Qtr	7	10	6	6	3	0	6	3	6	3	6	10	3	10	3	0
3rd Qtr	0	7	3	6	0	3	0	3	15	0	0	0	14	0	11	0
4th Qtr	3	6	3	15	0	10	0	8	7	7	3	14	6	7	10	7
Overtime	0	0	0	0	0	0	0	0	0	0	0	0	0	0	0	0
TDs (Ru-P-Ret)	0-1-0	0-2-0	1-0-0	2-1-0	0-1-0	2-0-0	0-0-1	0-1-1	0-3-0	1-1-0	0-1-0	1-4-0	0-2-0	1-2-0	1-1-0	1-0-0
PATs (M/A)	1-1	2-2	1-1	1-1	1-1	2-2	1-1	1-1	2-2	2-2	1-1	5-5	2-2	3-3	1-1	1-1
2PT Convs (M/A)	0-0	1-1	0-0	1-2	0-0	0-0	0-0	1-1	1-1	0-0	0-0	0-0	0-0	0-0	1-1	0-0
FGs (M/A)	2-2	3-3	4-4	2-2	1-1	3-3	3-3	2-2	2-2	1-1	4-4	1-1	3-4	2-2	4-4	1-1
Safeties	0	0	0	0	0	0	0	0	0	0	0	0	0	0	0	0
First Downs	18	22	18	25	18	22	11	13	29	17	16	28	17	18	22	22
Rushing	4	3	3	7	5	7	0	2	7	6	4	8	3	4	9	7
Passing	11	17	11	15	12	10	11	7	19	10	12	20	13	12	11	14
Penalty	3	2	4	3	1	5	0	4	3	1	0	0	1	2	2	1
3rd Down Conv (M/A)	6-15	10-16	3-13	5-17	3-15	5-18	3-14	4-17	7-12	3-9	5-16	5-11	6-16	4-11	9-17	8-16
3rd Down Conv Pct	40%	63%	23%	29%	20%	28%	21%	24%	58%	33%	31%	45%	38%	36%	53%	50%
4th Down Conv (M/A)	0-1	0-1	1-1	1-2	1-3	1-2	0-1	0-0	0-0	0-0	1-2	2-2	0-0	0-0	0-1	1-3
4th Down Conv Pct	0%	0%	100%	50%	33%	50%	0%	0%	0%	0%	50%	100%	0%	0%	0%	33%
Total Net Yards	308	382	283	412	306	391	245	274	396	368	311	496	348	340	368	335
Total Off. Plays	65	71	64	80	69	76	57	63	77	52	68	70	68	57	72	70
Avg. Gain Per Play	4.7	5.4	4.4	5.2	4.4	5.1	4.3	4.3	5.1	7.1	4.6	7.1	5.1	6.0	5.1	4.8
Net Yards Rushing	83	80	84	130	118	98	11	50	119	101	92	110	42	151	122	72
Total Rushing Plays	28	26	22	26	19	26	11	29	34	16	30	20	14	24	26	16
Avg. Gain Per Rush	3.0	3.1	3.8	5.0	6.2	3.8	1.0	1.7	3.5	6.3	3.1	5.5	3.0	6.3	4.7	4.5
Net Yards Passing	225	302	199	282	188	293	234	224	277	267	219	386	306	189	246	263
Times Sacked	4	0	2	2	3	2	2	3	2	1	2	0	2	3	2	3
Yards Lost on Sacks	33	0	15	16	22	14	14	26	19	2	15	0	18	17	16	16
Gross Yards Passing	258	302	214	298	210	307	248	250	296	269	234	386	324	206	262	279
Pass Attempts	33	45	40	52	47	48	44	31	41	35	36	50	52	30	44	51
Pass Completions	22	25	29	32	30	26	25	19	30	23	25	37	37	16	30	33
Completion Pct	66.7%	55.6%	72.5%	61.5%	63.8%	54.2%	56.8%	61.3%	73.2%	65.7%	69.4%	74.0%	71.2%	53.3%	68.2%	64.7
Avg. Gain Per Pass	6.1	6.7	4.7	5.2	3.8	5.9	5.3	6.6	6.4	7.4	5.8	7.7	5.7	5.7	5.3	4.9
Interceptions	0	2	2	0	0	0	2	1	2	0	1	0	1	1	1	2
Fumbles / Fum. Lost	1-1	0-0	2-1	3-1	1-1	0-0	3-1	2-0	0-0	1-0	1-0	1-1	0-0	2-1	2-0	0-0
Penalties	6	4	8	10	9	15	4	10	6	12	8	7	8	7	7	4
Penalty Yards	35	29	58	105	65	111	35	94	61	136	69	68	47	62	95	41
Punts	3	3	5	7	8	5	6	9	4	5	5	3	6	4	3	4
Gross Punting Average	42.7	47.0	48.6	48.9	47.6	47.8	50.8	42.2	46.0	47.4	44.4	31.0	48.2	49.3	36.3	43.8
Touchbacks	0	0	0	1	1	0	0	0	1	1	0	0	0	1	0	0
Inside20	0	2	1	1	2	3	3	5	3	2	4	2	3	1	3	2
Punts Blocked	0	0	0	0	0	0	0	0	0	0	0	0	0	0	0	0
Net Punting Average	35.7	42.7	38.4	33.1	34.0	45.6	47.8	41.7	41.5	38.6	42.2	31.0	47.0	38.8	36.3	40.0
Punt Returns	2	2	1	3	1	1	3	3	3	1	3	3	1	0	2	3
Punt Return Yards	1	22	0	42	0	3	9	15	27	0	49	3	12	0	25	38
Punt Return Avg.	0.5	11.0	0.0	14.0	0.0	3.0	3.0	5.0	9.0	0.0	16.3	1.0	12.0	0.0	12.5	12.7
Fair Catches	1	2	2	2	0	1	1	2	3	1	1	1	1	1	1	1
Kickoff Returns	2	2	0	4	1	1	0	1	2	1	3	1	2	5	1	2
Kickoff Return Yards	37	80	0	123	19	26	0	28	42	17	63	17	40	106	19	19
Kickoff Return Avg.	18.5	40.0	0.0	30.8	19.0	26.0	0.0	28.0	21.0	17.0	21.0	17.0	20.0	21.2	19.0	9.5
Time of Possession	32:53	30:59	31:06	34:44	30:25	35:04	23:23	32:10	38:36	24:21	31:17	29:14	30:46	23:22	34:37	29:18

BALTIMORE RAVENS 2016 REGULAR SEASON GAME BY GAME DEFENSIVE STATISTICS

Game	9/11 vs. Buf.	9/18 @ Cle.	9/25 @ Jax.	10/2 vs. Oak.	10/9 vs. Was.	10/16 @ NYG	10/23 @ NYJ	11/6 vs. Pit	11/10 vs. Cle.	11/20 @ Dal.	11/27 vs.Cin.	12/4 vs. Mia.	12/12 @ NE	12/18 vs. Phil.	12/25 @ Pit.	1/1/17 @ Cin.
Points	7	20	17	28	16	27	24	14	7	27	14	6	30	26	31	27
1st Qtr	0	20	0	7	6	0	7	0	0	0	0	0	9	3	7	14
2nd Qtr	7	0	7	7	0	7	7	0	7	10	3	0	7	11	0	6
3rd Qtr	0	0	7	0	10	10	10	0	0	7	6	0	7	0	3	0
4th Qtr	0	0	3	14	0	10	0	14	0	10	5	6	7	12	21	7
Overtime	0	0	0	0	0	0	0	0	0	0	0	0	0	0	0	0
TDs (Ru-P-Ret)	1-0-0	1-2-0	0-2-0	0-4-0	0-1-1	0-3-0	1-2-0	1-1-0	0-1-0	0-3-0	0-1-0	0-1-0	1-3-0	2-0-0	1-3-0	2-1-0
PATs (M/A)	1-1	2-3	2-2	4-4	1-2	3-3	3-3	2-2	1-1	3-3	0-1	0-0	4-4	0-0	4-4	3-3
2PT Convs (M/A)	0-0	0-0	0-0	0-0	0-0	0-0	0-0	0-0	0-0	0-0	0-0	0-1	0-0	1-2	0-0	0-0
FGs (M/A)	0-1	0-1	1-2	0-0	1-2	2-2	1-2	0-0	0-0	2-2	2-2	0-1	0-0	4-4	1-1	2-2
Safeties	0	0	0	0	0	0	0	0	0	0	1	0	1	0	0	0
First Downs	11	17	14	13	18	19	16	15	11	27	22	16	20	27	23	25
Rushing	5	2	1	1	4	0	7	3	1	6	3	3	6	13	9	10
Passing	5	15	12	11	12	16	7	10	9	19	15	11	13	10	12	13
Penalty	1	0	1	1	2	3	2	2	1	2	4	2	1	4	2	2
3rd Down Conv (M/A)	3-13	8-15	6-16	3-12	3-12	4-14	6-16	4-16	2-10	7-12	5-16	4-13	8-16	8-18	3-7	1-8
3rd Down Conv Pct	23.1%	53.3%	37.5%	25%	25%	28.6%	37.5%	25%	20%	58.3%	31.3%	30.8%	50%	44.4%	42.9%	12.5%
4th Down Conv (M/A)	2-2	1-1	0-0	0-0	1-2	3-3	0-1	1-2	0-0	0-0	1-1	0-0	1-1	1-3	0-0	0-0
4th Down Conv Pct	100%	100%	0%	0%	50%	100%	0%	50%	0%	0%	100%	0%	100%	33.3%	0%	0%
Total Net Yards	160	387	216	261	310	435	344	277	144	417	325	277	496	328	406	371
Total Off. Plays	48	59	63	54	62	64	66	65	48	67	71	58	65	81	55	67
Avg. Gain Per Play	3.3	6.6	3.4	4.8	5.0	6.8	5.2	4.3	3.0	6.2	4.6	4.8	7.6	4.0	7.4	5.5
Net Yards Rushing	65	145	48	62	60	38	155	36	33	118	64	62	95	169	127	153
Total Rushing Plays	24	23	21	19	20	17	39	18	13	30	20	16	26	38	22	38
Avg. Gain Per Rush	2.7	6.3	2.3	3.3	3.0	2.2	4.0	2.0	2.5	3.9	3.2	3.9	3.7	4.4	5.8	4.0
Net Yards Passing	95	242	168	199	250	397	189	241	111	299	261	215	401	159	279	218
Times Sacked	2	3	4	0	1	1	5	2	4	1	3	2	1	1	0	1
Yards Lost on Sacks	16	18	26	0	10	6	26	23	39	2	22	11	5	11	0	8
Gross Yards Passing	111	260	194	199	260	403	215	264	150	301	283	226	406	170	279	226
Pass Attempts	22	33	38	35	41	46	22	45	31	36	48	40	38	42	33	28
Pass Completions	15	20	24	25	29	32	13	23	17	27	26	29	25	22	24	18
Completion Pct	68.2%	60.6%	63.2%	71.4%	70.7%	69.6%	59.1%	51.1%	54.8%	75.0%	54.2%	72.5%	65.8%	52.4%	72.7%	64.3%
Avg. Gain Per Pass	4.0	6.7	4	5.7	6.0	8.4	7	5.1	3.2	8.1	5.1	5.1	10.3	3.7	8.5	7.5
Interceptions	0	2	3	0	1	2	0	1	2	0	0	3	1	1	2	0
Fumbles / Fum. Lost	0-0	3-0	0-0	1-1	2-1	1-1	2-2	2-0	2-1	1-0	4-2	2-0	2-2	3-0	0-0	1-0
Penalties	8	8	7	12	4	7	4	13	3	5	2	7	5	3	4	2
Penalty Yards	89	59	75	93	46	119	25	99	35	45	15	57	48	30	45	20
Punts	7	5	6	8	6	4	6	10	7	4	6	6	6	2	3	5
Gross Punting Average	44.7	45.2	41.5	51.8	42.2	51.3	39.5	43.1	42.9	46.0	47.2	37.0	49.0	47.0	45.7	49.4
Touchbacks	1	0	1	0	2	0	0	0	0	1	1	0	1	0	0	1
Inside20	3	2	2	4	2	1	3	2	1	2	1	3	2	1	1	1
Punts Blocked	0	0	0	0	0	0	0	1	0	0	0	0	0	0	0	0
Net Punting Average	41.7	40.8	38.2	46.5	35.5	50.5	38.0	41.6	39.0	41.0	35.7	36.5	43.7	47.0	37.3	37.8
Punt Returns	1	2	5	4	2	3	3	3	2	2	1	0	2	1	0	2
Punt Return Yards	21	13	51	90	89	11	18	5	-2	24	11	0	7	22	0	15
Punt Return Avg.	21.0	6.5	10.2	22.5	44.5	3.7	6.0	1.7	-1.0	12.0	11.0	0.0	3.5	22.0	0.0	7.5
Fair Catches	1	0	0	1	1	2	0	2	0	1	1	2	1	0	1	1
Kickoff Returns	1	2	4	3	1	0	2	0	0	0	4	1	3	2	3	1
Kickoff Return Yards	13	32	58	66	45	0	43	0	0	0	102	18	56	53	59	14
Kickoff Return Avg.	13.0	16.0	14.5	22.0	45.0	0.0	21.5	0.0	0.0	0.0	25.5	18.0	18.7	26.5	19.7	14.0
Time of Possession	27:07	29:01	28:54	25:16	29:35	24:56	36:37	27:50	21:24	35:39	28:43	30:46	29:14	36:38	25:23	30:42